

The Open Source CFD Toolbox

Programmer's Guide

Version 2.3.1 3rd December 2014 Copyright © 2011-2014 OpenFOAM Foundation.

This work is licensed under a Creative Commons Attribution-NonCommercial-NoDerivs 3.0 Unported License.

Typeset in LaTeX.

License

THE WORK (AS DEFINED BELOW) IS PROVIDED UNDER THE TERMS OF THIS CREATIVE COMMONS PUBLIC LICENSE ("CCPL" OR "LICENSE"). THE WORK IS PROTECTED BY COPYRIGHT AND/OR OTHER APPLICABLE LAW. ANY USE OF THE WORK OTHER THAN AS AUTHORIZED UNDER THIS LICENSE OR COPYRIGHT LAW IS PROHIBITED.

BY EXERCISING ANY RIGHTS TO THE WORK PROVIDED HERE, YOU ACCEPT AND AGREE TO BE BOUND BY THE TERMS OF THIS LICENSE. TO THE EXTENT THIS LICENSE MAY BE CONSIDERED TO BE A CONTRACT, THE LICENSOR GRANTS YOU THE RIGHTS CONTAINED HERE IN CONSIDERATION OF YOUR ACCEPTANCE OF SUCH TERMS AND CONDITIONS.

1. Definitions

- a. "Adaptation" means a work based upon the Work, or upon the Work and other pre-existing works, such as a translation, adaptation, derivative work, arrangement of music or other alterations of a literary or artistic work, or phonogram or performance and includes cinematographic adaptations or any other form in which the Work may be recast, transformed, or adapted including in any form recognizably derived from the original, except that a work that constitutes a Collection will not be considered an Adaptation for the purpose of this License. For the avoidance of doubt, where the Work is a musical work, performance or phonogram, the synchronization of the Work in timed-relation with a moving image ("synching") will be considered an Adaptation for the purpose of this License.
- b. "Collection" means a collection of literary or artistic works, such as encyclopedias and anthologies, or performances, phonograms or broadcasts, or other works or subject matter other than works listed in Section 1(f) below, which, by reason of the selection and arrangement of their contents, constitute intellectual creations, in which the Work is included in its entirety in unmodified form along with one or more other contributions, each constituting separate and independent works in themselves, which together are assembled into a collective whole. A work that constitutes a Collection will not be considered an Adaptation (as defined above) for the purposes of this License.
- c. "Distribute" means to make available to the public the original and copies of the Work through sale or other transfer of ownership.
- d. "Licensor" means the individual, individuals, entity or entities that offer(s) the Work under the terms of this License.
- e. "Original Author" means, in the case of a literary or artistic work, the individual, individuals, entity or entities who created the Work or if no individual or entity can be identified, the publisher; and in addition (i) in the case of a performance the actors, singers, musicians,

dancers, and other persons who act, sing, deliver, declaim, play in, interpret or otherwise perform literary or artistic works or expressions of folklore; (ii) in the case of a phonogram the producer being the person or legal entity who first fixes the sounds of a performance or other sounds; and, (iii) in the case of broadcasts, the organization that transmits the broadcast.

- f. "Work" means the literary and/or artistic work offered under the terms of this License including without limitation any production in the literary, scientific and artistic domain, whatever may be the mode or form of its expression including digital form, such as a book, pamphlet and other writing; a lecture, address, sermon or other work of the same nature; a dramatic or dramatico-musical work; a choreographic work or entertainment in dumb show; a musical composition with or without words; a cinematographic work to which are assimilated works expressed by a process analogous to cinematography; a work of drawing, painting, architecture, sculpture, engraving or lithography; a photographic work to which are assimilated works expressed by a process analogous to photography; a work of applied art; an illustration, map, plan, sketch or three-dimensional work relative to geography, topography, architecture or science; a performance; a broadcast; a phonogram; a compilation of data to the extent it is protected as a copyrightable work; or a work performed by a variety or circus performer to the extent it is not otherwise considered a literary or artistic work.
- g. "You" means an individual or entity exercising rights under this License who has not previously violated the terms of this License with respect to the Work, or who has received express permission from the Licensor to exercise rights under this License despite a previous violation.
- h. "Publicly Perform" means to perform public recitations of the Work and to communicate to the public those public recitations, by any means or process, including by wire or wireless means or public digital performances; to make available to the public Works in such a way that members of the public may access these Works from a place and at a place individually chosen by them; to perform the Work to the public by any means or process and the communication to the public of the performances of the Work, including by public digital performance; to broadcast and rebroadcast the Work by any means including signs, sounds or images.
- i. "Reproduce" means to make copies of the Work by any means including without limitation by sound or visual recordings and the right of fixation and reproducing fixations of the Work, including storage of a protected performance or phonogram in digital form or other electronic medium.

2. Fair Dealing Rights.

Nothing in this License is intended to reduce, limit, or restrict any uses free from copyright or rights arising from limitations or exceptions that are provided for in connection with the copyright protection under copyright law or other applicable laws.

3. License Grant.

Subject to the terms and conditions of this License, Licensor hereby grants You a worldwide, royalty-free, non-exclusive, perpetual (for the duration of the applicable copyright) license to exercise the rights in the Work as stated below:

a. to Reproduce the Work, to incorporate the Work into one or more Collections, and to Reproduce the Work as incorporated in the Collections;

b. and, to Distribute and Publicly Perform the Work including as incorporated in Collections.

The above rights may be exercised in all media and formats whether now known or hereafter devised. The above rights include the right to make such modifications as are technically necessary to exercise the rights in other media and formats, but otherwise you have no rights to make Adaptations. Subject to 8(f), all rights not expressly granted by Licensor are hereby reserved, including but not limited to the rights set forth in Section 4(d).

4. Restrictions.

The license granted in Section 3 above is expressly made subject to and limited by the following restrictions:

- a. You may Distribute or Publicly Perform the Work only under the terms of this License. You must include a copy of, or the Uniform Resource Identifier (URI) for, this License with every copy of the Work You Distribute or Publicly Perform. You may not offer or impose any terms on the Work that restrict the terms of this License or the ability of the recipient of the Work to exercise the rights granted to that recipient under the terms of the License. You may not sublicense the Work. You must keep intact all notices that refer to this License and to the disclaimer of warranties with every copy of the Work You Distribute or Publicly Perform. When You Distribute or Publicly Perform the Work, You may not impose any effective technological measures on the Work that restrict the ability of a recipient of the Work from You to exercise the rights granted to that recipient under the terms of the License. This Section 4(a) applies to the Work as incorporated in a Collection, but this does not require the Collection apart from the Work itself to be made subject to the terms of this License. If You create a Collection, upon notice from any Licensor You must, to the extent practicable, remove from the Collection any credit as required by Section 4(c), as requested.
- b. You may not exercise any of the rights granted to You in Section 3 above in any manner that is primarily intended for or directed toward commercial advantage or private monetary compensation. The exchange of the Work for other copyrighted works by means of digital file-sharing or otherwise shall not be considered to be intended for or directed toward commercial advantage or private monetary compensation, provided there is no payment of any monetary compensation in connection with the exchange of copyrighted works.
- c. If You Distribute, or Publicly Perform the Work or Collections, You must, unless a request has been made pursuant to Section 4(a), keep intact all copyright notices for the Work and provide, reasonable to the medium or means You are utilizing: (i) the name of the Original Author (or pseudonym, if applicable) if supplied, and/or if the Original Author and/or Licensor designate another party or parties (e.g., a sponsor institute, publishing entity, journal) for attribution ("Attribution Parties") in Licensor's copyright notice, terms of service or by other reasonable means, the name of such party or parties; (ii) the title of the Work if supplied; (iii) to the extent reasonably practicable, the URI, if any, that Licensor specifies to be associated with the Work, unless such URI does not refer to the copyright notice or licensing information for the Work. The credit required by this Section 4(c) may be implemented in any reasonable manner; provided, however, that in the case of a Collection, at a minimum such credit will appear, if a credit for all contributing authors of Collection appears, then as part of these credits and in a manner at least as prominent as the credits for the other contributing authors. For the avoidance of doubt, You may only use the credit required by this Section for the purpose of attribution in the manner set out above and, by exercising Your rights under this License, You may not implicitly or explicitly assert or imply any connection with, sponsorship or endorsement by the Original Author, Licensor and/or

Attribution Parties, as appropriate, of You or Your use of the Work, without the separate, express prior written permission of the Original Author, Licensor and/or Attribution Parties.

d. For the avoidance of doubt:

- i. Non-waivable Compulsory License Schemes. In those jurisdictions in which the right to collect royalties through any statutory or compulsory licensing scheme cannot be waived, the Licensor reserves the exclusive right to collect such royalties for any exercise by You of the rights granted under this License;
- ii. Waivable Compulsory License Schemes. In those jurisdictions in which the right to collect royalties through any statutory or compulsory licensing scheme can be waived, the Licensor reserves the exclusive right to collect such royalties for any exercise by You of the rights granted under this License if Your exercise of such rights is for a purpose or use which is otherwise than noncommercial as permitted under Section 4(b) and otherwise waives the right to collect royalties through any statutory or compulsory licensing scheme; and,
- iii. Voluntary License Schemes. The Licensor reserves the right to collect royalties, whether individually or, in the event that the Licensor is a member of a collecting society that administers voluntary licensing schemes, via that society, from any exercise by You of the rights granted under this License that is for a purpose or use which is otherwise than noncommercial as permitted under Section 4(b).
- e. Except as otherwise agreed in writing by the Licensor or as may be otherwise permitted by applicable law, if You Reproduce, Distribute or Publicly Perform the Work either by itself or as part of any Collections, You must not distort, mutilate, modify or take other derogatory action in relation to the Work which would be prejudicial to the Original Author's honor or reputation.

5. Representations, Warranties and Disclaimer

UNLESS OTHERWISE MUTUALLY AGREED BY THE PARTIES IN WRITING, LICENSOR OFFERS THE WORK AS-IS AND MAKES NO REPRESENTATIONS OR WARRANTIES OF ANY KIND CONCERNING THE WORK, EXPRESS, IMPLIED, STATUTORY OR OTHERWISE, INCLUDING, WITHOUT LIMITATION, WARRANTIES OF TITLE, MERCHANTIBILITY, FITNESS FOR A PARTICULAR PURPOSE, NONINFRINGEMENT, OR THE ABSENCE OF LATENT OR OTHER DEFECTS, ACCURACY, OR THE PRESENCE OF ABSENCE OF ERRORS, WHETHER OR NOT DISCOVERABLE. SOME JURISDICTIONS DO NOT ALLOW THE EXCLUSION OF IMPLIED WARRANTIES, SO SUCH EXCLUSION MAY NOT APPLY TO YOU.

6. Limitation on Liability.

EXCEPT TO THE EXTENT REQUIRED BY APPLICABLE LAW, IN NO EVENT WILL LICENSOR BE LIABLE TO YOU ON ANY LEGAL THEORY FOR ANY SPECIAL, INCIDENTAL, CONSEQUENTIAL, PUNITIVE OR EXEMPLARY DAMAGES ARISING OUT OF THIS LICENSE OR THE USE OF THE WORK, EVEN IF LICENSOR HAS BEEN ADVISED OF THE POSSIBILITY OF SUCH DAMAGES.

7. Termination

a. This License and the rights granted hereunder will terminate automatically upon any breach by You of the terms of this License. Individuals or entities who have received Collections

- from You under this License, however, will not have their licenses terminated provided such individuals or entities remain in full compliance with those licenses. Sections 1, 2, 5, 6, 7, and 8 will survive any termination of this License.
- b. Subject to the above terms and conditions, the license granted here is perpetual (for the duration of the applicable copyright in the Work). Notwithstanding the above, Licensor reserves the right to release the Work under different license terms or to stop distributing the Work at any time; provided, however that any such election will not serve to withdraw this License (or any other license that has been, or is required to be, granted under the terms of this License), and this License will continue in full force and effect unless terminated as stated above.

8. Miscellaneous

- a. Each time You Distribute or Publicly Perform the Work or a Collection, the Licensor offers to the recipient a license to the Work on the same terms and conditions as the license granted to You under this License.
- b. If any provision of this License is invalid or unenforceable under applicable law, it shall not affect the validity or enforceability of the remainder of the terms of this License, and without further action by the parties to this agreement, such provision shall be reformed to the minimum extent necessary to make such provision valid and enforceable.
- c. No term or provision of this License shall be deemed waived and no breach consented to unless such waiver or consent shall be in writing and signed by the party to be charged with such waiver or consent.
- d. This License constitutes the entire agreement between the parties with respect to the Work licensed here. There are no understandings, agreements or representations with respect to the Work not specified here. Licensor shall not be bound by any additional provisions that may appear in any communication from You.
- e. This License may not be modified without the mutual written agreement of the Licensor and You. The rights granted under, and the subject matter referenced, in this License were drafted utilizing the terminology of the Berne Convention for the Protection of Literary and Artistic Works (as amended on September 28, 1979), the Rome Convention of 1961, the WIPO Copyright Treaty of 1996, the WIPO Performances and Phonograms Treaty of 1996 and the Universal Copyright Convention (as revised on July 24, 1971). These rights and subject matter take effect in the relevant jurisdiction in which the License terms are sought to be enforced according to the corresponding provisions of the implementation of those treaty provisions in the applicable national law. If the standard suite of rights granted under applicable copyright law includes additional rights not granted under this License, such additional rights are deemed to be included in the License; this License is not intended to restrict the license of any rights under applicable law.

Trademarks

ANSYS is a registered trademark of ANSYS Inc.

CFX is a registered trademark of Ansys Inc.

CHEMKIN is a registered trademark of Reaction Design Corporation

EnSight is a registered trademark of Computational Engineering International Ltd.

Fieldview is a registered trademark of Intelligent Light

Fluent is a registered trademark of Ansys Inc.

GAMBIT is a registered trademark of Ansys Inc.

Icem-CFD is a registered trademark of Ansys Inc.

I-DEAS is a registered trademark of Structural Dynamics Research Corporation

JAVA is a registered trademark of Sun Microsystems Inc.

Linux is a registered trademark of Linus Torvalds

OpenFOAM is a registered trademark of SGI Corp.

ParaView is a registered trademark of Kitware

STAR-CD is a registered trademark of Computational Dynamics Ltd.

UNIX is a registered trademark of The Open Group

Contents

\mathbf{C}	opyri	ght No	otice	P-				
	1. D	efinition	ns	P-				
2. Fair Dealing Rights								
							4. Restrictions	
	6. L	imitatic	on on Liability.	P-				
	zion	P-						
	8. N	Iiscellan	leous	Ρ-				
Trademarks								
\mathbf{C}	onter	nts		P-				
1	Ten	sor ma	athematics	P-1				
	1.1	Coordi	inate system	P-1				
	1.2	Tensor	°S	P-				
		1.2.1	Tensor notation	P-				
	1.3	Algebr	raic tensor operations	P-1				
		1.3.1	The inner product	P-1				
		1.3.2	The double inner product of two tensors	P-1				
		1.3.3	The triple inner product of two third rank tensors	P-				
		1.3.4	The outer product	Р-				
		1.3.5	The cross product of two vectors	P-				
		1.3.6	Other general tensor operations	Р-				
		1.3.7	Geometric transformation and the identity tensor	Р-				
		1.3.8	Useful tensor identities	P-				
		1.3.9	Operations exclusive to tensors of rank 2	P-:				
			Operations exclusive to scalars	P-:				
	1.4	OpenF	OAM tensor classes	P-:				
		1.4.1	Algebraic tensor operations in OpenFOAM	P-:				
	1.5	Dimen	sional units	P-:				
2	Disc	cretisat	tion procedures	P-2				
	2.1	Differe	ential operators	P-:				
		2.1.1	Gradient	P-				
		2.1.2	Divergence	P-2				
		0.1.9	C 1	D				

P-10 Contents

			D 00
		2.1.4 Laplacian	P-26
		2.1.5 Temporal derivative	P-26
	2.2	Overview of discretisation	P-27
		2.2.1 OpenFOAM lists and fields	P-27
	2.3	Discretisation of the solution domain	P-28
		2.3.1 Defining a mesh in OpenFOAM	P-29
		2.3.2 Defining a geometricField in OpenFOAM	P-30
	2.4	Equation discretisation	P-31
		2.4.1 The Laplacian term	P-36
		2.4.2 The convection term	P-36
			P-37
		2.4.4 Second time derivative	P-37
		2.4.5 Divergence	P-37
		2.4.6 Gradient	P-38
		2.4.7 Grad-grad squared	P-39
		2.4.8 Curl	P-39
			P-39
	0.5	2.4.10 Other explicit discretisation schemes	P-39
	2.5	Temporal discretisation	P-40
		2.5.1 Treatment of temporal discretisation in OpenFOAM	P-41
	2.6	Boundary Conditions	P-41
		2.6.1 Physical boundary conditions	P-42
3	Evo	mples of the use of OpenFOAM	P-43
J	3.1	Flow around a cylinder	P-43
	0.1		P-44
		1	P-45
		3.1.2 Note on potentialFoam	_
		3.1.3 Mesh generation	P-45
		3.1.4 Boundary conditions and initial fields	P-47
	0.0		P-48
	3.2	Steady turbulent flow over a backward-facing step	P-50
		3.2.1 Problem specification	P-50
		3.2.2 Mesh generation	P-53
		3.2.3 Boundary conditions and initial fields	P-56
		3.2.4 Case control	P-57
		3.2.5 Running the case and post-processing	P-57
	3.3	Supersonic flow over a forward-facing step	P-58
		3.3.1 Problem specification	P-58
		3.3.2 Mesh generation	P-59
		3.3.3 Running the case	P-61
		3.3.4 Exercise	P-61
	3.4	Decompression of a tank internally pressurised with water	P-61
		3.4.1 Problem specification	P-62
		3.4.2 Mesh Generation	P-63
		3.4.3 Preparing the Run	P-65
		3.4.4 Running the case	P-66
		<u> </u>	P-67
	3.5	ı o	P-67
	0.0	Magnetohydrodynamic flow of a liquid	10-1

Contents		P-11
	Problem specification	P-67 P-69
	Mesh generation	P-09 P-70
	running the case	_ , ,
Index		P-73

P-12 Contents

Chapter 1

Tensor mathematics

This Chapter describes tensors and their algebraic operations and how they are represented in mathematical text in this book. It then explains how tensors and tensor algebra are programmed in OpenFOAM.

1.1 Coordinate system

OpenFOAM is primarily designed to solve problems in continuum mechanics, *i.e.* the branch of mechanics concerned with the stresses in solids, liquids and gases and the deformation or flow of these materials. OpenFOAM is therefore based in 3 dimensional space and time and deals with physical entities described by tensors. The coordinate system used by OpenFOAM is the right-handed rectangular Cartesian axes as shown in Figure 1.1. This system of axes is constructed by defining an origin O from which three lines are drawn at right angles to each other, termed the Ox, Oy, Oz axes. A right-handed set of axes is defined such that to an observer looking down the Oz axis (with O nearest them), the arc from a point on the Ox axis to a point on the Oy axis is in a clockwise sense.

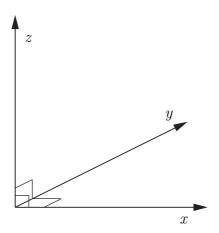


Figure 1.1: Right handed axes

1.2 Tensors

The term tensor describes an entity that belongs to a particular space and obeys certain mathematical rules. Briefly, tensors are represented by a set of *component values* relating

P-14 Tensor mathematics

to a set of unit base vectors; in OpenFOAM the unit base vectors \mathbf{i}_x , \mathbf{i}_y and \mathbf{i}_z are aligned with the right-handed rectangular Cartesian axes x, y and z respectively. The base vectors are therefore orthogonal, *i.e.* at right-angles to one another. Every tensor has the following attributes:

Dimension d of the particular space to which they belong, *i.e.* d = 3 in OpenFOAM;

Rank An integer r > 0, such that the number of component values $= d^r$.

While OpenFOAM 1.x is set to 3 dimensions, it offers tensors of ranks 0 to 3 as standard while being written in such a way to allow this basic set of ranks to be extended indefinitely. Tensors of rank 0 and 1, better known as scalars and vectors, should be familiar to readers; tensors of rank 2 and 3 may not be so familiar. For completeness all ranks of tensor offered as standard in OpenFOAM 1.x are reviewed below.

Rank 0 'scalar' Any property which can be represented by a single real number, denoted by characters in italics, e.g. mass m, volume V, pressure p and viscosity μ .

Rank 1 'vector' An entity which can be represented physically by both magnitude and direction. In component form, the vector $\mathbf{a} = (a_1, a_2, a_3)$ relates to a set of Cartesian axes x, y, z respectively. The *index notation* presents the same vector as a_i , i = 1, 2, 3, although the list of indices i = 1, 2, 3 will be omitted in this book, as it is intuitive since we are always dealing with 3 dimensions.

Rank 2 'tensor' or second rank tensor, T has 9 components which can be expressed in array notation as:

$$\mathbf{T} = T_{ij} = \begin{pmatrix} T_{11} & T_{12} & T_{13} \\ T_{21} & T_{22} & T_{23} \\ T_{31} & T_{32} & T_{33} \end{pmatrix}$$

$$\tag{1.1}$$

The components T_{ij} are now represented using 2 indices since r=2 and the list of indices i, j=1, 2, 3 is omitted as before. The components for which i=j are referred to as the diagonal components, and those for which $i \neq j$ are referred to as the off-diagonal components. The *transpose* of **T** is produced by exchanging components across the diagonal such that

$$\mathbf{T}^{\mathrm{T}} = T_{ji} = \begin{pmatrix} T_{11} & T_{21} & T_{31} \\ T_{12} & T_{22} & T_{32} \\ T_{13} & T_{23} & T_{33} \end{pmatrix}$$
(1.2)

Note: a rank 2 tensor is often colloquially termed 'tensor' since the occurrence of higher order tensors is fairly rare.

Symmetric rank 2 The term 'symmetric' refers to components being symmetric about the diagonal, i.e. $T_{ij} = T_{ji}$. In this case, there are only 6 independent components since $T_{12} = T_{21}$, $T_{13} = T_{31}$ and $T_{23} = T_{32}$. OpenFOAM distinguishes between symmetric and non-symmetric tensors to save memory by storing 6 components rather than 9 if the tensor is symmetric. Most tensors encountered in continuum mechanics are symmetric.

1.2 Tensors P-15

Rank 3 has 27 components and is represented in index notation as P_{ijk} which is too long to represent in array notation as in Equation 1.1.

Symmetric rank 3 Symmetry of a rank 3 tensor is defined in OpenFOAM to mean that $P_{ijk} = P_{ikj} = P_{jik} = P_{jki} = P_{kij} = P_{kji}$ and therefore has 10 independent components. More specifically, it is formed by the outer product of 3 identical vectors, where the outer product operation is described in Section 1.3.4.

1.2.1 Tensor notation

This is a book on computational continuum mechanics that deals with problems involving complex PDEs in 3 spatial dimensions and in time. It is vital from the beginning to adopt a notation for the equations which is compact yet unambiguous. To make the equations easy to follow, we must use a notation that encapsulates the idea of a tensor as an entity in the own right, rather than a list of scalar components. Additionally, any tensor operation should be perceived as an operation on the entire tensor entity rather than a series of operations on its components.

Consequently, in this book the *tensor notation* is preferred in which any tensor of rank 1 and above, *i.e.* all tensors other than scalars, are represented by letters in bold face, *e.g.* a. This actively promotes the concept of a tensor as a entity in its own right since it is denoted by a single symbol, and it is also extremely compact. The potential drawback is that the rank of a bold face symbol is not immediately apparent, although it is clearly not zero. However, in practice this presents no real problem since we are aware of the property each symbol represents and therefore intuitively know its rank, *e.g.* we know velocity **U** is a tensor of rank 1.

A further, more fundamental idea regarding the choice of notation is that the mathematical representation of a tensor should not change depending on our coordinate system, *i.e.* the vector **a**is the same vector irrespective of where we view it from. The tensor notation supports this concept as it implies nothing about the coordinate system. However, other notations, *e.g.* a_i , expose the individual components of the tensor which naturally implies the choice of coordinate system. The unsatisfactory consequence of this is that the tensor is then represented by a set of values which are not unique — they depend on the coordinate system.

That said, the index notation, introduced in Section 1.2, is adopted from time to time in this book mainly to expand tensor operations into the constituent components. When using the index notation, we adopt the *summation convention* which states that whenever the same letter subscript occurs twice in a term, the that subscript is to be given all values, *i.e.* 1, 2, 3, and the results added together, *e.g.*

$$a_i b_i = \sum_{i=1}^3 a_i b_i = a_1 b_1 + a_2 b_2 + a_3 b_3 \tag{1.3}$$

In the remainder of the book the symbol \sum is omitted since the repeated subscript indicates the summation.

P-16 Tensor mathematics

1.3 Algebraic tensor operations

This section describes all the algebraic operations for tensors that are available in Open-FOAM. Let us first review the most simple tensor operations: addition, subtraction, and scalar multiplication and division. Addition and subtraction are both commutative and associative and are only valid between tensors of the same rank. The operations are performed by addition/subtraction of respective components of the tensors, *e.g.* the subtraction of two vectors **a** and **b** is

$$\mathbf{a} - \mathbf{b} = a_i - b_i = (a_1 - b_1, a_2 - b_2, a_3 - b_3) \tag{1.4}$$

Multiplication of any tensor \mathbf{a} by a scalar s is also commutative and associative and is performed by multiplying all the tensor components by the scalar. For example,

$$s\mathbf{a} = sa_i = (sa_1, sa_2, sa_3)$$
 (1.5)

Division between a tensor \mathbf{a} and a scalar is only relevant when the scalar is the second argument of the operation, *i.e.*

$$\mathbf{a}/s = a_i/s = (a_1/s, a_2/s, a_3/s) \tag{1.6}$$

Following these operations are a set of more complex products between tensors of rank 1 and above, described in the following Sections.

1.3.1 The inner product

The inner product operates on any two tensors of rank r_1 and r_2 such that the rank of the result $r = r_1 + r_2 - 2$. Inner product operations with tensors up to rank 3 are described below:

• The inner product of two vectors \mathbf{a} and \mathbf{b} is commutative and produces a scalar $s = \mathbf{a} \cdot \mathbf{b}$ where

$$s = a_i b_i = a_1 b_1 + a_2 b_2 + a_3 b_3 \tag{1.7}$$

• The inner product of a tensor T and vector a produces a vector $b = T \cdot a$, represented below as a column array for convenience

$$b_{i} = T_{ij}a_{j} = \begin{pmatrix} T_{11}a_{1} + T_{12}a_{2} + T_{13}a_{3} \\ T_{21}a_{1} + T_{22}a_{2} + T_{23}a_{3} \\ T_{31}a_{1} + T_{32}a_{2} + T_{33}a_{3} \end{pmatrix}$$

$$(1.8)$$

It is non-commutative if **T** is non-symmetric such that $\mathbf{b} = \mathbf{a} \cdot \mathbf{T} = \mathbf{T}^{\mathrm{T}} \cdot \mathbf{a}$ is

$$b_{i} = a_{j}T_{ji} = \begin{pmatrix} a_{1}T_{11} + a_{2}T_{21} + a_{3}T_{31} \\ a_{1}T_{12} + a_{2}T_{22} + a_{3}T_{32} \\ a_{1}T_{13} + a_{2}T_{23} + a_{3}T_{33} \end{pmatrix}$$

$$(1.9)$$

• The inner product of two tensors T and S produces a tensor $P = T \cdot S$ whose components are evaluated as:

$$P_{ij} = T_{ik}S_{ki} \tag{1.10}$$

It is non-commutative such that $\mathbf{T} \cdot \mathbf{S} = (\mathbf{S}^T \cdot \mathbf{T}^T)^T$

• The inner product of a vector \mathbf{a} and third rank tensor \mathbf{P} produces a second rank tensor $\mathbf{T} = \mathbf{a} \cdot \mathbf{P}$ whose components are

$$T_{ij} = a_k P_{kij} (1.11)$$

Again this is non-commutative so that $T = P \cdot a$ is

$$T_{ij} = P_{ijk} a_k \tag{1.12}$$

• The inner product of a second rank tensor \mathbf{T} and third rank tensor \mathbf{P} produces a third rank tensor $\mathbf{Q} = \mathbf{T} \cdot \mathbf{P}$ whose components are

$$Q_{ijk} = T_{il}P_{ljk} \tag{1.13}$$

Again this is non-commutative so that $Q = P \cdot T$ is

$$Q_{ijk} = P_{ijl}T_{lk} (1.14)$$

1.3.2 The double inner product of two tensors

The double inner product of two second-rank tensors T and S produces a scalar s = T : S which can be evaluated as the sum of the 9 products of the tensor components

$$s = T_{ij}S_{ij} = T_{11}S_{11} + T_{12}S_{12} + T_{13}S_{13} + T_{21}S_{21} + T_{22}S_{22} + T_{23}S_{23} + T_{31}S_{31} + T_{32}S_{32} + T_{33}S_{33}$$

$$(1.15)$$

The double inner product between a second rank tensor T and third rank tensor P produces a vector $\mathbf{a} = T \ P$ with components

$$a_i = T_{jk} P_{jki} \tag{1.16}$$

This is non-commutative so that $\mathbf{a} = \mathbf{P} \cdot \mathbf{T}$ is

$$a_i = P_{ijk}T_{jk} (1.17)$$

1.3.3 The triple inner product of two third rank tensors

The triple inner product of two third rank tensors \mathbf{P} and \mathbf{Q} produces a scalar $s = \mathbf{P}^{3}\mathbf{Q}$ which can be evaluated as the sum of the 27 products of the tensor components

$$s = P_{ijk}Q_{ijk} \tag{1.18}$$

1.3.4 The outer product

The outer product operates between vectors and tensors as follows:

• The outer product of two vectors \mathbf{a} and \mathbf{b} is non-commutative and produces a tensor $\mathbf{T} = \mathbf{a}\mathbf{b} = (\mathbf{b}\mathbf{a})^{\mathrm{T}}$ whose components are evaluated as:

$$T_{ij} = a_i b_j = \begin{pmatrix} a_1 b_1 & a_1 b_2 & a_1 b_3 \\ a_2 b_1 & a_2 b_2 & a_2 b_3 \\ a_3 b_1 & a_3 b_2 & a_3 b_3 \end{pmatrix}$$

$$(1.19)$$

P-18 Tensor mathematics

• An outer product of a vector \mathbf{a} and second rank tensor \mathbf{T} produces a third rank tensor $\mathbf{P} = \mathbf{a}\mathbf{T}$ whose components are

$$P_{ijk} = a_i T_{jk} (1.20)$$

This is non-commutative so that P = Ta produces

$$P_{ijk} = T_{ij}a_k \tag{1.21}$$

1.3.5 The cross product of two vectors

The cross product operation is exclusive to vectors only. For two vectors \mathbf{a} with \mathbf{b} , it produces a vector $\mathbf{c} = \mathbf{a} \times \mathbf{b}$ whose components are

$$c_i = e_{ijk}a_ib_k = (a_2b_3 - a_3b_2, a_3b_1 - a_1b_3, a_1b_2 - a_2b_1)$$

$$(1.22)$$

where the *permutation symbol* is defined by

$$e_{ijk} = \begin{cases} 0 & \text{when any two indices are equal} \\ +1 & \text{when } i, j, k \text{ are an even permutation of } 1, 2, 3 \\ -1 & \text{when } i, j, k \text{ are an odd permutation of } 1, 2, 3 \end{cases}$$

$$(1.23)$$

in which the even permutations are 123, 231 and 312 and the odd permutations are 132, 213 and 321.

1.3.6 Other general tensor operations

Some less common tensor operations and terminology used by OpenFOAM are described below.

Square of a tensor is defined as the outer product of the tensor with itself, *e.g.* for a vector \mathbf{a} , the square $\mathbf{a}^2 = \mathbf{a}\mathbf{a}$.

nth power of a tensor is evaluated by n outer products of the tensor, e.g. for a vector \mathbf{a} , the 3rd power $\mathbf{a}^3 = \mathbf{a}\mathbf{a}\mathbf{a}$.

Magnitude squared of a tensor is the rth inner product of the tensor of rank r with itself, to produce a scalar. For example, for a second rank tensor \mathbf{T} , $|\mathbf{T}|^2 = \mathbf{T} \cdot \mathbf{T}$.

Magnitude is the square root of the magnitude squared, e.g. for a tensor \mathbf{T} , $|\mathbf{T}| = \sqrt{\mathbf{T} \cdot \mathbf{T}}$. Vectors of unit magnitude are referred to as unit vectors.

Component maximum is the component of the tensor with greatest value, inclusive of sign, *i.e.* not the largest magnitude.

Component minimum is the component of the tensor with smallest value.

Component average is the mean of all components of a tensor.

Scale As the name suggests, the scale function is a tool for scaling the components of one tensor by the components of another tensor of the same rank. It is evaluated as the product of corresponding components of 2 tensors, *e.g.*, scaling vector **a** by vector **b** would produce vector **c** whose components are

$$c_i = \text{scale}(\mathbf{a}, \mathbf{b}) = (a_1 b_1, a_2 b_2, a_3 b_3)$$
 (1.24)

1.3.7 Geometric transformation and the identity tensor

A second rank tensor **T** is strictly defined as a linear vector function, i.e. it is a function which associates an argument vector **a** to another vector **b** by the inner product $\mathbf{b} = \mathbf{T} \cdot \mathbf{a}$. The components of **T** can be chosen to perform a specific geometric transformation of a tensor from the x, y, z coordinate system to a new coordinate system x^*, y^*, z^* ; **T** is then referred to as the transformation tensor. While a scalar remains unchanged under a transformation, the vector **a** is transformed to \mathbf{a}^* by

$$\mathbf{a}^* = \mathbf{T} \cdot \mathbf{a} \tag{1.25}$$

A second rank tensor S is transformed to S^* according to

$$\mathbf{S}^* = \mathbf{T} \cdot \mathbf{S} \cdot \mathbf{T}^{\mathrm{T}} \tag{1.26}$$

The *identity tensor* \mathbf{I} is defined by the requirement that it transforms another tensor onto itself. For all vectors \mathbf{a}

$$\mathbf{a} = \mathbf{I} \cdot \mathbf{a} \tag{1.27}$$

and therefore

$$\mathbf{I} = \delta_{ij} = \begin{pmatrix} 1 & 0 & 0 \\ 0 & 1 & 0 \\ 0 & 0 & 1 \end{pmatrix} \tag{1.28}$$

where δ_{ij} is known as the *Kronecker delta* symbol.

1.3.8 Useful tensor identities

Several identities are listed below which can be verified by under the assumption that all the relevant derivatives exist and are continuous. The identities are expressed for scalar s and vector \mathbf{a} .

$$\nabla \cdot (\nabla \times \mathbf{a}) \equiv 0$$

$$\nabla \times (\nabla s) \equiv \mathbf{0}$$

$$\nabla \cdot (s\mathbf{a}) \equiv s \nabla \cdot \mathbf{a} + \mathbf{a} \cdot \nabla s$$

$$\nabla \times (s\mathbf{a}) \equiv s \nabla \times \mathbf{a} + \nabla s \times \mathbf{a}$$

$$\nabla (\mathbf{a} \cdot \mathbf{b}) \equiv \mathbf{a} \times (\nabla \times \mathbf{b}) + \mathbf{b} \times (\nabla \times \mathbf{a}) + (\mathbf{a} \cdot \nabla) \mathbf{b} + (\mathbf{b} \cdot \nabla) \mathbf{a}$$

$$\nabla \cdot (\mathbf{a} \times \mathbf{b}) \equiv \mathbf{b} \cdot (\nabla \times \mathbf{a}) - \mathbf{a} \cdot (\nabla \times \mathbf{b})$$

$$\nabla \times (\mathbf{a} \times \mathbf{b}) \equiv \mathbf{a}(\nabla \cdot \mathbf{b}) - \mathbf{b}(\nabla \cdot \mathbf{a}) + (\mathbf{b} \cdot \nabla) \mathbf{a} - (\mathbf{a} \cdot \nabla) \mathbf{b}$$

$$\nabla \times (\nabla \times \mathbf{a}) \equiv \nabla(\nabla \cdot \mathbf{a}) - \nabla^2 \mathbf{a}$$

$$(\nabla \times \mathbf{a}) \times \mathbf{a} \equiv \mathbf{a} \cdot (\nabla \mathbf{a}) - \nabla(\mathbf{a} \cdot \mathbf{a})$$

It is sometimes useful to know the $e-\delta$ identity to help to manipulate equations in index notation:

$$e_{ijk}e_{irs} = \delta_{jr}\delta_{ks} - \delta_{js}\delta_{kr} \tag{1.30}$$

P-20 Tensor mathematics

1.3.9 Operations exclusive to tensors of rank 2

There are several operations that manipulate the components of tensors of rank 2 that are listed below:

Transpose of a tensor $T = T_{ij}$ is $T^{T} = T_{ji}$ as described in Equation 1.2.

Symmetric and skew (antisymmetric) tensors As discussed in section 1.2, a tensor is said to be symmetric if its components are symmetric about the diagonal, i.e. $\mathbf{T} = \mathbf{T}^{\mathrm{T}}$. A skew or antisymmetric tensor has $\mathbf{T} = -\mathbf{T}^{\mathrm{T}}$ which intuitively implies that $T_{11} = T_{22} = T_{33} = 0$. Every second order tensor can be decomposed into symmetric and skew parts by

$$\mathbf{T} = \underbrace{\frac{1}{2}(\mathbf{T} + \mathbf{T}^{\mathrm{T}})}_{symmetric} + \underbrace{\frac{1}{2}(\mathbf{T} - \mathbf{T}^{\mathrm{T}})}_{skew} = \operatorname{symm} \mathbf{T} + \operatorname{skew} \mathbf{T}$$
(1.31)

Trace The trace of a tensor **T** is a scalar, evaluated by summing the diagonal components

$$\operatorname{tr} \mathbf{T} = T_{11} + T_{22} + T_{33} \tag{1.32}$$

 ${f Diagonal}$ returns a vector whose components are the diagonal components of the second rank tensor ${f T}$

$$\operatorname{diag} \mathbf{T} = (T_{11}, T_{22}, T_{33}) \tag{1.33}$$

Deviatoric and hydrostatic tensors Every second rank tensor \mathbf{T} can be decomposed into a deviatoric component, for which $\operatorname{tr} \mathbf{T} = 0$ and a hydrostatic component of the form $\mathbf{T} = s\mathbf{I}$ where s is a scalar. Every second rank tensor can be decomposed into deviatoric and hydrostatic parts as follows:

$$\mathbf{T} = \underbrace{\mathbf{T} - \frac{1}{3} (\operatorname{tr} \mathbf{T}) \mathbf{I}}_{deviatoric} + \underbrace{\frac{1}{3} (\operatorname{tr} \mathbf{T}) \mathbf{I}}_{hydrostatic} = \operatorname{dev} \mathbf{T} + \operatorname{hyd} \mathbf{T}$$
(1.34)

Determinant The determinant of a second rank tensor is evaluated by

$$\det \mathbf{T} = \begin{vmatrix} T_{11} & T_{12} & T_{13} \\ T_{21} & T_{22} & T_{23} \\ T_{31} & T_{32} & T_{33} \end{vmatrix} = T_{11}(T_{22}T_{33} - T_{23}T_{32}) - T_{12}(T_{21}T_{33} - T_{23}T_{31}) + T_{13}(T_{21}T_{32} - T_{22}T_{31})$$

$$= \frac{1}{6}e_{ijk}e_{pqr}T_{ip}T_{jq}T_{kr}$$
(1.35)

Cofactors The *minors* of a tensor are evaluated for each component by deleting the row and column in which the component is situated and evaluating the resulting entries as a 2×2 determinant. For example, the minor of T_{12} is

$$\begin{vmatrix} T_{11} & T_{12} & T_{13} \\ T_{21} & T_{22} & T_{23} \\ T_{31} & T_{32} & T_{33} \end{vmatrix} = \begin{vmatrix} T_{21} & T_{23} \\ T_{31} & T_{33} \end{vmatrix} = T_{21}T_{33} - T_{23}T_{31}$$

$$(1.36)$$

The cofactors are *signed minors* where each minor is component is given a sign based on the rule

+ve if
$$i + j$$
 is even
-ve if $i + j$ is odd (1.37)

The cofactors of **T** can be evaluated as

$$\operatorname{cof} \mathbf{T} = \frac{1}{2} e_{jkr} e_{ist} T_{sk} T_{tr} \tag{1.38}$$

Inverse The inverse of a tensor can be evaluated as

$$\operatorname{inv} \mathbf{T} = \frac{\operatorname{cof} \mathbf{T}^{\mathrm{T}}}{\det \mathbf{T}} \tag{1.39}$$

Hodge dual of a tensor is a vector whose components are

$$*\mathbf{T} = (T_{23}, -T_{13}, T_{12}) \tag{1.40}$$

1.3.10 Operations exclusive to scalars

OpenFOAM supports most of the well known functions that operate on scalars, e.g. square root, exponential, logarithm, sine, cosine etc..., a list of which can be found in Table 1.2. There are 3 additional functions defined within OpenFOAM that are described below:

Sign of a scalar s is

$$\operatorname{sgn}(s) = \begin{cases} 1 & \text{if } s \ge 0, \\ -1 & \text{if } s < 0. \end{cases}$$
 (1.41)

Positive of a scalar s is

$$pos(s) = \begin{cases} 1 & \text{if } s \ge 0, \\ 0 & \text{if } s < 0. \end{cases}$$
 (1.42)

Limit of a scalar s by the scalar n

$$\operatorname{limit}(s,n) = \begin{cases} s & \text{if } s < n, \\ 0 & \text{if } s \ge n. \end{cases}$$
(1.43)

1.4 OpenFOAM tensor classes

OpenFOAM contains a C++ class library primitive that contains the classes for the tensor mathematics described so far. The basic tensor classes that are available as standard in OpenFOAM are listed in Table 1.1. The Table also lists the functions that allow the user to access individual components of a tensor, known as access functions.

We can declare the tensor

$$\mathbf{T} = \begin{pmatrix} 1 & 2 & 3 \\ 4 & 5 & 6 \\ 7 & 8 & 9 \end{pmatrix} \tag{1.44}$$

in OpenFOAM by the line:

P-22 Tensor mathematics

Rank	Common name	Basic class	Access functions
0	Scalar	scalar	
1	Vector	vector	x(), y(), z()
2	Tensor	tensor	xx(), xy(), xz()

Table 1.1: Basic tensor classes in OpenFOAM

We can then access the component T_{13} , or T_{xz} using the xz() access function. For instance the code

outputs to the screen:

$$Txz = 3$$

1.4.1 Algebraic tensor operations in OpenFOAM

The algebraic operations described in Section 1.3 are all available to the OpenFOAM tensor classes using syntax which closely mimics the notation used in written mathematics. Some functions are represented solely by descriptive functions, e.g.symm(), but others can also be executed using symbolic operators, e.g.*. All functions are listed in Table 1.2.

Operation	Comment	Mathematical	Description
		Description	in OpenFOAM
Addition		a + b	a + b
Subtraction		a - b	a - b
Scalar multiplication		$s\mathbf{a}$	s * a
Scalar division		\mathbf{a}/s	a/s
Outer product	$rank \ \mathbf{a}, \mathbf{b} >= 1$	ab	a * b
Inner product	$rank \ \mathbf{a}, \mathbf{b} >= 1$	a•b	a & b
Double inner product	$rank \mathbf{a}, \mathbf{b} >= 2$	a:b	a && b
Cross product	$rank \ \mathbf{a}, \mathbf{b} = 1$	$\mathbf{a} \times \mathbf{b}$	a ^ b
Square		\mathbf{a}^2	sqr(a)
Magnitude squared		$\left \mathbf{a}\right ^2$	magSqr(a)
Magnitude		$ \mathbf{a} $	mag(a)
Power	n = 0, 1,, 4	\mathbf{a}^n	pow(a,n)
Component average	i = 1,, N	$\overline{a_i}$	cmptAv(a)
Component maximum	i = 1,, N	$\max(a_i)$	max(a)
Component minimum	i = 1,, N	$\min(a_i)$	min(a)
Scale		$scale(\mathbf{a}, \mathbf{b})$	scale(a,b)
Geometric transformation	transforms \mathbf{a} u	$\sin g ext{ tensor } \mathbf{T}$	transform(T,a)

Operations exclusive to tensors of rank 2

Operation	Comment	Mathematical	Description
The second of th		$\frac{\text{Description}}{\mathbf{T}^{\text{T}}}$	in OpenFOAM
Transpose		-	T.T()
Diagonal		$\operatorname{diag}\mathbf{T}$	diag(T)
Trace		$\operatorname{tr} \mathbf{T}$	tr(T)
Deviatoric component		$\operatorname{dev}\mathbf{T}$	dev(T)
Symmetric component		$\operatorname{symm} \mathbf{T}$	symm(T)
Skew-symmetric component		$\operatorname{skew} \mathbf{T}$	skew(T)
Determinant		$\det \mathbf{T}$	det(T)
Cofactors		$\operatorname{cof}\mathbf{T}$	cof(T)
Inverse		$\operatorname{inv} \mathbf{T}$	inv(T)
Hodge dual		*T	*T
Operations exclusive to sca	lars		
Sign (boolean)		sgn(s)	sign(s)
Positive (boolean)		s >= 0	pos(s)
Negative (boolean)		s < 0	neg(s)
Limit	n scalar	limit(s, n)	<pre>limit(s,n)</pre>
Square root		\sqrt{S}	sqrt(s)
Exponential		$\exp s$	exp(s)
Natural logarithm		$\ln s$	log(s)
Base 10 logarithm		$\log_{10} s$	log10(s)
Sine		$\sin s$	sin(s)
Cosine		$\cos s$	cos(s)
Tangent		$\tan s$	tan(s)
Arc sine		$a\sin s$	asin(s)
Arc cosine		$a\cos s$	acos(s)
Arc tangent		a tan s	atan(s)
Hyperbolic sine		$\sinh s$	sinh(s)
Hyperbolic cosine		$\cosh s$	cosh(s)
Hyperbolic tangent		$\tanh s$	tanh(s)
Hyperbolic arc sine		a sinh s	asinh(s)
Hyperbolic arc cosine		$\operatorname{acosh} s$	acosh(s)
Hyperbolic arc tangent		$\operatorname{atanh} s$	atanh(s)
Error function		$\operatorname{erf} s$	erf(s)
Complement error function		$\operatorname{erfc} s$	erfc(s)
Logarithm gamma function		$\ln \Gamma s$	lgamma(s)
Type 1 Bessel function of order	. 0	$J_0 s$	j0(s)
Type 1 Bessel function of order		$J_1 s$	j1(s)
Type 2 Bessel function of order		$Y_0 s$	y0(s)
Type 2 Bessel function of order		$Y_1 s$	y1(s)

 $[\]mathbf{a}, \mathbf{b}$ are tensors of arbitrary rank unless otherwise stated

Table 1.2: Algebraic tensor operations in OpenFOAM

s is a scalar, N is the number of tensor components

P-24 Tensor mathematics

1.5 Dimensional units

In continuum mechanics, properties are represented in some chosen units, e.g. mass in kilograms (kg), volume in cubic metres (m³), pressure in Pascals (kg m s⁻²). Algebraic operations must be performed on these properties using consistent units of measurement; in particular, addition, subtraction and equality are only physically meaningful for properties of the same dimensional units. As a safeguard against implementing a meaningless operation, OpenFOAM encourages the user to attach dimensional units to any tensor and will then perform dimension checking of any tensor operation.

Units are defined using the dimensionSet class, e.g.

dimensionSet pressureDims(1, -1, -2, 0, 0, 0, 0);

No.	Property	Unit	Symbol
1	Mass	kilogram	k
2	Length	metre	m
3	Time	second	S
4	Temperature	Kelvin	K
5	Quantity	moles	mol
6	Current	ampere	A
7	Luminous intensity	candela	cd

Table 1.3: S.I. base units of measurement

where each of the values corresponds to the power of each of the S.I. base units of measurement listed in Table 1.3. The line of code declares pressureDims to be the dimensionSet for pressure kg m s⁻² since the first entry in the pressureDims array, 1, corresponds to k^1 , the second entry, -1, corresponds to m^{-1} etc.. A tensor with units is defined using the dimensioned<Type> template class, the <Type> being scalar, vector, tensor, etc.. The dimensioned<Type> stores a variable name of class word, the value <Type> and a dimensionSet

```
dimensionedTensor sigma
    (
          "sigma",
           dimensionSet(1, -1, -2, 0, 0, 0, 0),
           tensor(1e6,0,0,0,1e6,0,0,0,1e6),
    );
```

creates a tensor with correct dimensions of pressure, or stress

$$\sigma = \begin{pmatrix} 10^6 & 0 & 0 \\ 0 & 10^6 & 0 \\ 0 & 0 & 10^6 \end{pmatrix} \tag{1.45}$$

Chapter 2

Discretisation procedures

So far we have dealt with algebra of tensors at a point. The PDEs we wish to solve involve derivatives of tensors with respect to time and space. We therefore need to extend our description to a *tensor field*, *i.e.* a tensor that varies across time and spatial domains. In this Chapter we will first present a mathematical description of all the differential operators we may encounter. We will then show how a tensor field is constructed in OpenFOAM and how the derivatives of these fields are discretised into a set of algebraic equations.

2.1 Differential operators

Before defining the spatial derivatives we first introduce the nabla vector operator ∇ , represented in index notation as ∂_i :

$$\nabla \equiv \partial_i \equiv \frac{\partial}{\partial x_i} \equiv \left(\frac{\partial}{\partial x_1}, \frac{\partial}{\partial x_2}, \frac{\partial}{\partial x_3}\right) \tag{2.1}$$

The nabla operator is a useful notation that obeys the following rules:

- it operates on the tensors to its right and the conventional rules of a derivative of a product, e.g. $\partial_i ab = (\partial_i a) b + a (\partial_i b)$;
- otherwise the nabla operator behaves like any other vector in an algebraic operation.

2.1.1 Gradient

If a scalar field s is defined and continuously differentiable then the gradient of s, ∇s is a vector field

$$\nabla s = \partial_i s = \left(\frac{\partial s}{\partial x_1}, \frac{\partial s}{\partial x_2}, \frac{\partial s}{\partial x_3}\right) \tag{2.2}$$

The gradient can operate on any tensor field to produce a tensor field that is one rank higher. For example, the gradient of a vector field **a** is a second rank tensor field

$$\nabla \mathbf{a} = \partial_i a_j = \begin{pmatrix} \partial a_1 / \partial x_1 & \partial a_2 / \partial x_1 & \partial a_3 / \partial x_1 \\ \partial a_1 / \partial x_2 & \partial a_2 / \partial x_2 & \partial a_3 / \partial x_2 \\ \partial a_1 / \partial x_3 & \partial a_2 / \partial x_3 & \partial a_3 / \partial x_3 \end{pmatrix}$$
(2.3)

2.1.2 Divergence

If a vector field \mathbf{a} is defined and continuously differentiable then the divergence of \mathbf{a} is a scalar field

$$\nabla \cdot \mathbf{a} = \partial_i a_i = \frac{\partial a_1}{\partial x_1} + \frac{\partial a_2}{\partial x_2} + \frac{\partial a_3}{\partial x_3}$$
 (2.4)

The divergence can operate on any tensor field of rank 1 and above to produce a tensor that is one rank lower. For example the divergence of a second rank tensor field T is a vector field (expanding the vector as a column array for convenience)

$$\nabla \cdot \mathbf{T} = \partial_j T_{ji} = \begin{pmatrix} \partial T_{11}/\partial x_1 + \partial T_{21}/\partial x_2 + \partial T_{31}/\partial x_3 \\ \partial T_{12}/\partial x_1 + \partial T_{22}/\partial x_2 + \partial T_{32}/\partial x_3 \\ \partial T_{13}/\partial x_1 + \partial T_{23}/\partial x_2 + \partial T_{33}/\partial x_3 \end{pmatrix}$$
(2.5)

2.1.3 Curl

If a vector field **a** is defined and continuously differentiable then the curl of **a**, $\nabla \times$ **a** is a vector field

$$\nabla \times \mathbf{a} = e_{ijk} \partial_j a_k = \left(\frac{\partial a_3}{\partial x_2} - \frac{\partial a_2}{\partial x_3}, \frac{\partial a_1}{\partial x_3} - \frac{\partial a_3}{\partial x_1}, \frac{\partial a_2}{\partial x_1} - \frac{\partial a_1}{\partial x_2} \right)$$
(2.6)

The curl is related to the gradient by

$$\nabla \times \mathbf{a} = 2 \,(* \,\mathrm{skew} \,\nabla \mathbf{a}) \tag{2.7}$$

2.1.4 Laplacian

The Laplacian is an operation that can be defined mathematically by a combination of the divergence and gradient operators by $\nabla^2 \equiv \nabla \cdot \nabla$. However, the Laplacian should be considered as a single operation that transforms a tensor field into another tensor field of the same rank, rather than a combination of two operations, one which raises the rank by 1 and one which reduces the rank by 1.

In fact, the Laplacian is best defined as a *scalar operator*, just as we defined nabla as a vector operator, by

$$\nabla^2 \equiv \partial^2 \equiv \frac{\partial^2}{\partial x_1^2} + \frac{\partial^2}{\partial x_2^2} + \frac{\partial^2}{\partial x_3^2}$$
 (2.8)

For example, the Laplacian of a scalar field s is the scalar field

$$\nabla^2 s = \partial^2 s = \frac{\partial^2 s}{\partial x_1^2} + \frac{\partial^2 s}{\partial x_2^2} + \frac{\partial^2 s}{\partial x_3^2}$$
 (2.9)

2.1.5 Temporal derivative

There is more than one definition of temporal, or time, derivative of a tensor. To describe the temporal derivatives we must first recall that the tensor relates to a property of a volume of material that may be moving. If we track an infinitesimally small volume of material, or particle, as it moves and observe the change in the tensorial property ϕ in time, we have the *total*, or *material* time derivative denoted by

$$\frac{D\phi}{Dt} = \lim_{\Delta t \to 0} \frac{\Delta\phi}{\Delta t} \tag{2.10}$$

However in continuum mechanics, particularly fluid mechanics, we often observe the change of a ϕ in time at a fixed point in space as different particles move across that point. This change at a point in space is termed the *spatial* time derivative which is denoted by $\partial/\partial t$ and is related to the material derivative by:

$$\frac{D\phi}{Dt} = \frac{\partial\phi}{\partial t} + \mathbf{U} \cdot \nabla\phi \tag{2.11}$$

where **U** is the velocity field of property ϕ . The second term on the right is known as the convective rate of change of ϕ .

2.2 Overview of discretisation

The term discretisation means approximation of a problem into discrete quantities. The FV method and others, such as the finite element and finite difference methods, all discretise the problem as follows:

Spatial discretisation Defining the solution domain by a set of points that fill and bound a region of space when connected;

Temporal discretisation (For transient problems) dividing the time domain into into a finite number of time intervals, or steps;

Equation discretisation Generating a system of algebraic equations in terms of discrete quantities defined at specific locations in the domain, from the PDEs that characterise the problem.

2.2.1 OpenFOAM lists and fields

OpenFOAM frequently needs to store sets of data and perform functions, such as mathematical operations, on the data. OpenFOAM therefore provides an array template class List<Type>, making it possible to create a list of any object of class Type that inherits the functions of the Type. For example a List of vector is List<vector>.

Lists of the tensor classes are defined as standard in OpenFOAM by the template class Field<Type>. For better code legibility, all instances of Field<Type>, e.g.Field<vector>, are renamed using typedef declarations as scalarField, vectorField, tensorField, symmTensorField, tensorThirdField and symmTensorThirdField. Algebraic operations can be performed between Fields subject to obvious restrictions such as the fields having the same number of elements. OpenFOAM also supports operations between a field and single tensor, e.g. all values of a Field U can be multiplied by the scalar 2 with the operation U = 2.0 * U.

2.3 Discretisation of the solution domain

Discretisation of the solution domain is shown in Figure 2.1. The space domain is discretised into computational mesh on which the PDEs are subsequently discretised. Discretisation of time, if required, is simple: it is broken into a set of time steps Δt that may change during a numerical simulation, perhaps depending on some condition calculated during the simulation.

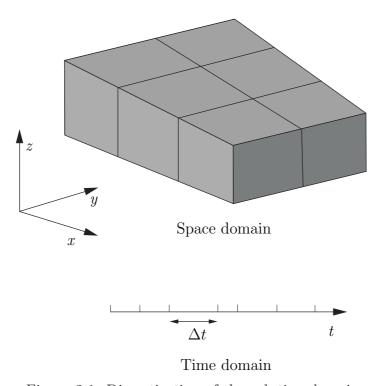


Figure 2.1: Discretisation of the solution domain

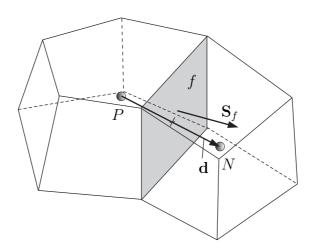


Figure 2.2: Parameters in finite volume discretisation

On a more detailed level, discretisation of space requires the subdivision of the domain into a number of cells, or control volumes. The cells are contiguous, i.e. they do not overlap one another and completely fill the domain. A typical cell is shown in Figure 2.2. Dependent variables and other properties are principally stored at the cell centroid P although they

may be stored on faces or vertices. The cell is bounded by a set of flat faces, given the generic label f. In OpenFOAM there is no limitation on the number of faces bounding each cell, nor any restriction on the alignment of each face. This kind of mesh is often referred to as "arbitrarily unstructured" to differentiate it from meshes in which the cell faces have a prescribed alignment, typically with the coordinate axes. Codes with arbitrarily unstructured meshes offer greater freedom in mesh generation and manipulation in particular when the geometry of the domain is complex or changes over time.

Whilst most properties are defined at the cell centroids, some are defined at cell faces. There are two types of cell face.

Internal faces Those faces that connect two cells (and it can never be more than two). For each internal face, OpenFOAM designates one adjoining cell to be the face owner and the other to be the neighbour;

Boundary faces Those belonging to one cell since they coincide with the boundary of the domain. These faces simply have an owner cell.

2.3.1 Defining a mesh in OpenFOAM

There are different levels of mesh description in OpenFOAM, beginning with the most basic mesh class, named polyMesh since it is based on polyhedra. A polyMesh is constructed using the minimum information required to define the mesh geometry described below and presented in Figure 2.3:

Points A list of cell vertex point coordinate vectors, *i.e.* a vectorField, that is renamed pointField using a typedef declaration;

Faces A list of cell faces List<face>, or faceList, where the face class is defined by a list of vertex numbers, corresponding to the pointField;

Cells a list of cells List<cell>, or cellList, where the cell class is defined by a list of face numbers, corresponding to the faceList described previously.

Boundary a polyBoundaryMesh decomposed into a list of patches, polyPatchList representing different regions of the boundary. The boundary is subdivided in this manner to allow different boundary conditions to be specified on different patches during a solution. All the faces of any polyPatch are stored as a single block of the faceList, so that its faces can be easily accessed using the slice class which stores references to the first and last face of the block. Each polyPatch is then constructed from

- a slice;
- a word to assign it a name.

FV discretisation uses specific data that is derived from the mesh geometry stored in polyMesh. OpenFOAM therefore extends the polyMesh class to fvMesh which stores the additional data needed for FV discretisation. fvMesh is constructed from polyMesh and stores the data in Table 2.1 which can be updated during runtime in cases where the mesh moves, is refined *etc.*.

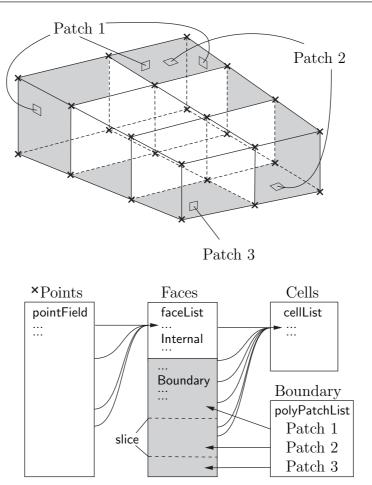


Figure 2.3: Schematic of the basic mesh description used in OpenFOAM

2.3.2 Defining a geometricField in OpenFOAM

So far we can define a field, *i.e.* a list of tensors, and a mesh. These can be combined to define a tensor field relating to discrete points in our domain, specified in OpenFOAM by the template class geometricField<Type>. The Field values are separated into those defined within the internal region of the domain, *e.g.* at the cell centres, and those defined on the domain boundary, *e.g.* on the boundary faces. The geometricField<Type> stores the following information:

Internal field This is simply a Field<Type>, described in Section 2.2.1;

BoundaryField This is a GeometricBoundaryField, in which a Field is defined for the faces of each patch and a Field is defined for the patches of the boundary. This is then a field of fields, stored within an object of the FieldField<Type> class. A reference to the fvBoundaryMesh is also stored [**].

Mesh A reference to an fvMesh, with some additional detail as to the whether the field is defined at cell centres, faces, etc..

Dimensions A dimensionSet, described in Section 4.2.6.

Old values Discretisation of time derivatives requires field data from previous time steps.

Class	Description	Symbol	Access function
volScalarField	Cell volumes	V	V()
surfaceVectorField	Face area vectors	\mathbf{S}_f	Sf()
surfaceScalarField	Face area magnitudes	$ \mathbf{S}_f $	magSf()
volVectorField	Cell centres	\mathbf{C}	C()
surfaceVectorField	Face centres	\mathbf{C}_f	Cf()
surfaceScalarField	Face motion fluxes **	ϕ_g	phi()

Table 2.1: fvMesh stored data.

The geometricField<Type> will store references to stored fields from the previous, or old, time step and its previous, or old-old, time step where necessary.

Previous iteration values The iterative solution procedures can use under-relaxation which requires access to data from the previous iteration. Again, if required, geometricField<Type> stores a reference to the data from the previous iteration.

As discussed in Section 2.3, we principally define a property at the cell centres but quite often it is stored at the cell faces and on occasion it is defined on cell vertices. The geometricField<Type> is renamed using typedef declarations to indicate where the field variable is defined as follows:

volField<Type> A field defined at cell centres;

surfaceField<Type> A field defined on cell faces;

pointField<Type> A field defined on cell vertices.

These typedef field classes of geometricField<Type>are illustrated in Figure 2.4. A geometricField<Type> inherits all the tensor algebra of Field<Type> and has all operations subjected to dimension checking using the dimensionSet. It can also be subjected to the FV discretisation procedures described in the following Section. The class structure used to build geometricField<Type> is shown in Figure 2.5¹.

2.4 Equation discretisation

Equation discretisation converts the PDEs into a set of algebraic equations that are commonly expressed in matrix form as:

$$[A][x] = [b] \tag{2.12}$$

where [A] is a square matrix, [x] is the column vector of dependent variable and [b] is the source vector. The description of [x] and [b] as 'vectors' comes from matrix terminology rather than being a precise description of what they truly are: a list of values defined at locations in the geometry, i.e. a geometricField<Type>, or more specifically a volField<Type> when using FV discretisation.

¹The diagram is not an exact description of the class hierarchy, rather a representation of the general structure leading from some primitive classes to geometric<Type>Field.

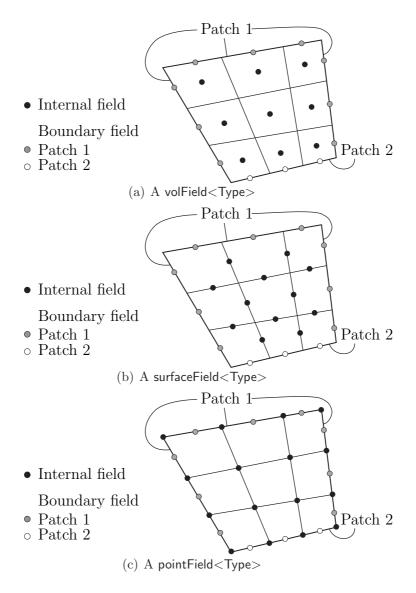


Figure 2.4: Types of geometricField<Type> defined on a mesh with 2 boundary patches (in 2 dimensions for simplicity)

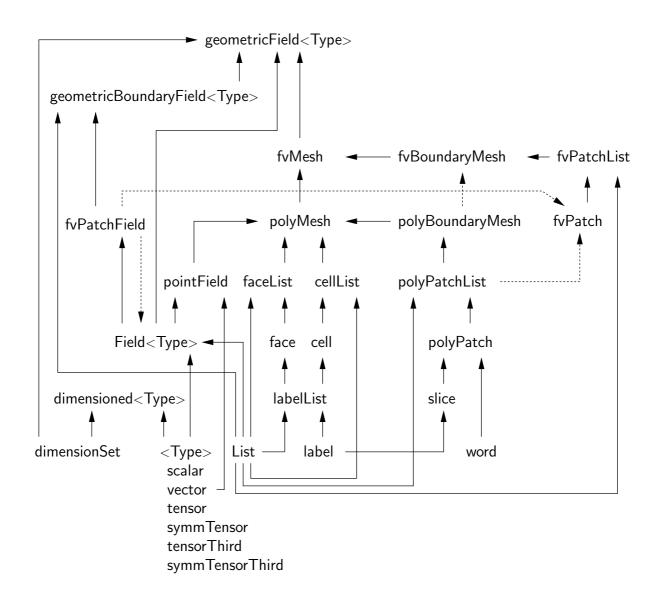


Figure 2.5: Basic class structure leading to geometricField<Type>

[A] is a list of coefficients of a set of algebraic equations, and cannot be described as a geometricField<Type>. It is therefore given a class of its own: fvMatrix. fvMatrix<Type> is created through discretisation of a geometric<Type>Field and therefore inherits the <Type>. It supports many of the standard algebraic matrix operations of addition +, subtraction - and multiplication *.

Each term in a PDE is represented individually in OpenFOAM code using the classes of static functions finiteVolumeMethod and finiteVolumeCalculus, abbreviated by a typedef to fvm and fvc respectively. fvm and fvc contain static functions, representing differential operators, e.g. ∇^2 , $\nabla \cdot$ and $\partial/\partial t$, that discretise geometricField<Type>s. The purpose of defining these functions within two classes, fvm and fvc, rather than one, is to distinguish:

- functions of fvm that calculate implicit derivatives of and return an fvMatrix<Type>
- some functions of fvc that calculate explicit derivatives and other explicit calculations, returning a geometricField<Type>.

Figure 2.6 shows a geometricField<Type> defined on a mesh with 2 boundary patches and illustrates the explicit operations merely transform one field to another and drawn in 2D for simplicity.

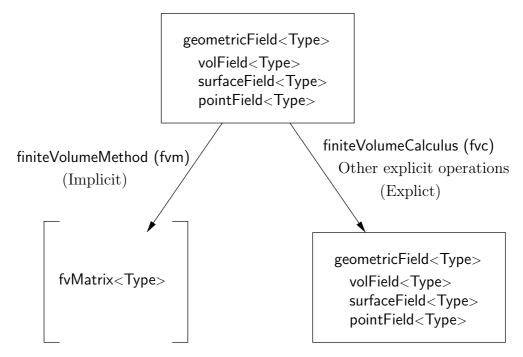


Figure 2.6: A geometricField<Type> and its operators

Table 2.2 lists the main functions that are available in fvm and fvc to discretise terms that may be found in a PDE. FV discretisation of each term is formulated by first integrating the term over a cell volume V. Most spatial derivative terms are then converted to integrals over the cell surface S bounding the volume using Gauss's theorem

$$\int_{V} \nabla \star \phi \ dV = \int_{S} d\mathbf{S} \star \phi \tag{2.13}$$

where **S** is the surface area vector, ϕ can represent any tensor field and the star notation \star is used to represent any tensor product, *i.e.* inner, outer and cross and the respective

Term description	Implicit / Explicit	Text expression	fvm::/fvc:: functions
Laplacian	Imp/Exp	$\nabla^2 \phi$	laplacian(phi)
	1 / 1	$\nabla \cdot \Gamma \nabla \phi$	laplacian(Gamma, phi)
Time derivative	Imp/Exp	$rac{\partial \phi}{\partial t} \ rac{\partial ho}{\partial ho \phi}$	ddt(phi)
		$\frac{\partial \rho \phi}{\partial t}$	ddt(rho,phi)
Second time derivative	Imp/Exp	$\frac{\partial}{\partial t} \left(\rho \frac{\partial \phi}{\partial t} \right)$	d2dt2(rho, phi)
Convection	Imp/Exp	$\nabla \cdot (\psi)$	div(psi,scheme)*
		$\nabla \cdot (\psi \phi)$	$\operatorname{div}(\operatorname{psi},\ \operatorname{phi},\ \operatorname{word})^*$
			div(psi, phi)
Divergence	Exp	$\nabla \cdot \chi$	div(chi)
Gradient	Exp	$\nabla \chi$	grad(chi)
		$ abla \phi$	gGrad(phi)
			lsGrad(phi)
			<pre>snGrad(phi)</pre>
			<pre>snGradCorrection(phi)</pre>
Grad-grad squared	Exp	$ \nabla \nabla \phi ^2$	sqrGradGrad(phi)
Curl	Exp	$\nabla \times \phi$	curl(phi)
Source	Imp	$\rho\phi$	Sp(rho,phi)
	Imp/Exp†		SuSp(rho,phi)

†fvm::SuSp source is discretised implicit or explicit depending on the sign of rho. †An explicit source can be introduced simply as a vol<Type>Field, e.g.rho*phi. Function arguments can be of the following classes:

phi: vol<Type>Field

Gamma: scalar volScalarField, surfaceScalarField, volTensorField, surfaceTensorField.

rho: scalar, volScalarField psi: surfaceScalarField.

 ${\tt chi: surface}{<} {\sf Type}{>} {\sf Field, vol}{<} {\sf Type}{>} {\sf Field.}$

Table 2.2: Discretisation of PDE terms in OpenFOAM

derivatives: divergence $\nabla \cdot \phi$, gradient $\nabla \phi$ and $\nabla \times \phi$. Volume and surface integrals are then linearised using appropriate schemes which are described for each term in the following Sections. Some terms are always discretised using one scheme, a selection of schemes is offered in OpenFOAM for the discretisation of other terms. The choice of scheme is either made by a direct specification within the code or it can be read from an input file at job run-time and stored within an fvSchemes class object.

2.4.1 The Laplacian term

The Laplacian term is integrated over a control volume and linearised as follows:

$$\int_{V} \nabla \cdot (\Gamma \nabla \phi) \ dV = \int_{S} d\mathbf{S} \cdot (\Gamma \nabla \phi) = \sum_{f} \Gamma_{f} \mathbf{S}_{f} \cdot (\nabla \phi)_{f}$$
(2.14)

The face gradient discretisation is implicit when the length vector \mathbf{d} between the centre of the cell of interest P and the centre of a neighbouring cell N is orthogonal to the face plane, *i.e.* parallel to \mathbf{S}_f :

$$\mathbf{S}_f \bullet (\nabla \phi)_f = |S_f| \frac{\phi_N - \phi_P}{|\mathbf{d}|} \tag{2.15}$$

In the case of non-orthogonal meshes, an additional explicit term is introduced which is evaluated by interpolating cell centre gradients, themselves calculated by central differencing cell centre values.

2.4.2 The convection term

The convection term is integrated over a control volume and linearised as follows:

$$\int_{V} \nabla \cdot (\rho \mathbf{U}\phi) \ dV = \int_{S} d\mathbf{S} \cdot (\rho \mathbf{U}\phi) = \sum_{f} \mathbf{S}_{f} \cdot (\rho \mathbf{U})_{f} \phi_{f} = \sum_{f} F \phi_{f}$$
(2.16)

The face field ϕ_f can be evaluated using a variety of schemes:

Central differencing (CD) is second-order accurate but unbounded

$$\phi_f = f_x \phi_P + (1 - f_x)\phi_N \tag{2.17}$$

where $f_x \equiv \overline{fN}/\overline{PN}$ where \overline{fN} is the distance between f and cell centre N and \overline{PN} is the distance between cell centres P and N.

Upwind differencing (UD) determines ϕ_f from the direction of flow and is bounded at the expense of accuracy

$$\phi_f = \begin{cases} \phi_P & \text{for } F \ge 0\\ \phi_N & \text{for } F < 0 \end{cases}$$
 (2.18)

Blended differencing (BD) schemes combine UD and CD in an attempt to preserve boundedness with reasonable accuracy,

$$\phi_f = (1 - \gamma) (\phi_f)_{UD} + \gamma (\phi_f)_{CD}$$
(2.19)

OpenFOAM has several implementations of the Gamma differencing scheme to select the blending coefficient γ but it offers other well-known schemes such as van Leer, SUPERBEE, MINMOD etc..

2.4.3 First time derivative

The first time derivative $\partial/\partial t$ is integrated over a control volume as follows:

$$\frac{\partial}{\partial t} \int_{V} \rho \phi \ dV \tag{2.20}$$

The term is discretised by simple differencing in time using:

new values $\phi^n \equiv \phi(t + \Delta t)$ at the time step we are solving for;

old values $\phi^o \equiv \phi(t)$ that were stored from the previous time step;

old-old values $\phi^{oo} \equiv \phi(t - \Delta t)$ stored from a time step previous to the last.

One of two discretisation schemes can be declared using the timeScheme keyword in the appropriate input file, described in detail in section 4.4 of the User Guide.

Euler implicit scheme, timeScheme EulerImplicit, that is first order accurate in time:

$$\frac{\partial}{\partial t} \int_{V} \rho \phi \ dV = \frac{(\rho_P \phi_P V)^n - (\rho_P \phi_P V)^o}{\Delta t}$$
 (2.21)

Backward differencing scheme, timeScheme BackwardDifferencing, that is second order accurate in time by storing the old-old values and therefore with a larger overhead in data storage than EulerImplicit:

$$\frac{\partial}{\partial t} \int_{V} \rho \phi \ dV = \frac{3 \left(\rho_P \phi_P V\right)^n - 4 \left(\rho_P \phi_P V\right)^o + \left(\rho_P \phi_P V\right)^{oo}}{2\Delta t} \tag{2.22}$$

2.4.4 Second time derivative

The second time derivative is integrated over a control volume and linearised as follows:

$$\frac{\partial}{\partial t} \int_{V} \rho \frac{\partial \phi}{\partial t} \ dV = \frac{(\rho_P \phi_P V)^n - 2(\rho_P \phi_P V)^o + (\rho_P \phi_P V)^{oo}}{\Delta t^2}$$
(2.23)

It is first order accurate in time.

2.4.5 Divergence

The divergence term described in this Section is strictly an explicit term that is distinguished from the convection term of Section 2.4.2, *i.e.* in that it is not the divergence of the product of a velocity and dependent variable. The term is integrated over a control volume and linearised as follows:

$$\int_{V} \nabla \cdot \phi \ dV = \int_{S} d\mathbf{S} \cdot \phi = \sum_{f} \mathbf{S}_{f} \cdot \phi_{f}$$
(2.24)

The fvc::div function can take as its argument either a surface<Type>Field, in which case ϕ_f is specified directly, or a vol<Type>Field which is interpolated to the face by central differencing as described in Section 2.4.10:

2.4.6 Gradient

The gradient term is an explicit term that can be evaluated in a variety of ways. The scheme can be evaluated either by selecting the particular grad function relevant to the discretisation scheme, *e.g.*fvc::gGrad, fvc::lsGrad *etc.*, or by using the fvc::grad function combined with the appropriate gradScheme keyword in an input file

Gauss integration is invoked using the fvc::grad function with gradScheme Gauss or directly using the fvc::gGrad function. The discretisation is performed using the standard method of applying Gauss's theorem to the volume integral:

$$\int_{V} \nabla \phi \ dV = \int_{S} d\mathbf{S} \, \phi = \sum_{f} \mathbf{S}_{f} \phi_{f} \tag{2.25}$$

As with the fvc::div function, the Gaussian integration fvc::grad function can take either a surfaceField<Type> or a volField<Type> as an argument.

Least squares method is based on the following idea:

- 1. a value at point P can be extrapolated to neighbouring point N using the gradient at P;
- 2. the extrapolated value at N can be compared to the actual value at N, the difference being the error;
- 3. if we now minimise the sum of the square of weighted errors at all neighbours of *P* with the respect to the gradient, then the gradient should be a good approximation.

Least squares is invoked using the fvc::grad function with timeScheme leastSquares or directly using the fvc::lsGrad function. The discretisation is performed as by first calculating the tensor G at every point P by summing over neighbours N:

$$\mathbf{G} = \sum_{N} w_N^2 \mathbf{dd} \tag{2.26}$$

where **d** is the vector from P to N and the weighting function $w_N = 1/|\mathbf{d}|$. The gradient is then evaluated as:

$$(\nabla \phi)_P = \sum_N w_N^2 \mathbf{G}^{-1} \cdot \mathbf{d} (\phi_N - \phi_P)$$
 (2.27)

Surface normal gradient The gradient normal to a surface $\mathbf{n}_f \cdot (\nabla \phi)_f$ can be evaluated at cell faces using the scheme

$$(\nabla \phi)_f = \frac{\phi_N - \phi_P}{|\mathbf{d}|} \tag{2.28}$$

This gradient is called by the function fvc::snGrad and returns a surfaceField<Type>. The scheme is directly analogous to that evaluated for the Laplacian discretisation scheme in Section 2.4.1, and in the same manner, a correction can be introduced to improve the accuracy of this face gradient in the case of non-orthogonal meshes. This correction is called using the function fvc::snGradCorrection.

2.4.7 Grad-grad squared

The grad-grad squared term is evaluated by: taking the gradient of the field; taking the gradient of the resulting gradient field; and then calculating the magnitude squared of the result. The mathematical expression for grad-grad squared of ϕ is $|\nabla (\nabla \phi)|^2$.

2.4.8 Curl

The curl is evaluated from the gradient term described in Section 2.4.6. First, the gradient is discretised and then the curl is evaluated using the relationship from Equation 2.7, repeated here for convenience

$$\nabla \times \phi = 2 * (\text{skew } \nabla \phi)$$

2.4.9 Source terms

Source terms can be specified in 3 ways

Explicit Every explicit term is a volField<Type>. Hence, an explicit source term can be incorporated into an equation simply as a field of values. For example if we wished to solve Poisson's equation $\nabla^2 \phi = f$, we would define phi and f as volScalarField and then do

Implicit An implicit source term is integrated over a control volume and linearised by

$$\int_{V} \rho \phi \ dV = \rho_P V_P \phi_P \tag{2.29}$$

Implicit/Explicit The implicit source term changes the coefficient of the diagonal of the matrix. Depending on the sign of the coefficient and matrix terms, this will either increase or decrease diagonal dominance of the matrix. Decreasing the diagonal dominance could cause instability during iterative solution of the matrix equation. Therefore OpenFOAM provides a mixed source discretisation procedure that is implicit when the coefficients that are greater than zero, and explicit for the coefficients less than zero. In mathematical terms the matrix coefficient for node P is $V_P \max(\rho_P, 0)$ and the source term is $V_P \phi_P \min(\rho_P, 0)$.

2.4.10 Other explicit discretisation schemes

There are some other discretisation procedures that convert volField<Type>s into surface<Type>Fields and visa versa.

Surface integral fvc::surfaceIntegrate performs a summation of surface<Type>Field face values bounding each cell and dividing by the cell volume, i.e. $(\sum_f \phi_f)/V_P$. It returns a volField<Type>.

Surface sum fvc::surfaceSum performs a summation of surface<Type>Field face values bounding each cell, i.e. $\sum_f \phi_f$ returning a volField<Type>.

Average fvc::average produces an area weighted average of surface<Type>Field face values, i.e. $(\sum_f S_f \phi_f) / \sum_f S_f$, and returns a volField<Type>.

Reconstruct

Face interpolate The geometric<Type>Field function faceInterpolate() interpolates volField<Type cell centre values to cell faces using central differencing, returning a surface<Type>Field.

2.5 Temporal discretisation

Although we have described the discretisation of temporal derivatives in Sections 2.4.3 and 2.4.4, we need to consider how to treat the spatial derivatives in a transient problem. If we denote all the spatial terms as $\mathcal{A}\phi$ where \mathcal{A} is any spatial operator, e.g. Laplacian, then we can express a transient PDE in integral form as

$$\int_{t}^{t+\Delta t} \left[\frac{\partial}{\partial t} \int_{V} \rho \phi \ dV + \int_{V} \mathcal{A}\phi \ dV \right] \ dt = 0$$
 (2.30)

Using the Euler implicit method of Equation 2.21, the first term can be expressed as

$$\int_{t}^{t+\Delta t} \left[\frac{\partial}{\partial t} \int_{V} \rho \phi \ dV \right] dt = \int_{t}^{t+\Delta t} \frac{(\rho_{P} \phi_{P} V)^{n} - (\rho_{P} \phi_{P} V)^{o}}{\Delta t} dt$$

$$= \frac{(\rho_{P} \phi_{P} V)^{n} - (\rho_{P} \phi_{P} V)^{o}}{\Delta t} \Delta t \tag{2.31}$$

The second term can be expressed as

$$\int_{t}^{t+\Delta t} \left[\int_{V} \mathcal{A}\phi \ dV \right] \ dt = \int_{t}^{t+\Delta t} \mathcal{A}^{*}\phi \ dt \tag{2.32}$$

where \mathcal{A}^* represents the spatial discretisation of \mathcal{A} . The time integral can be discretised in three ways:

Euler implicit uses implicit discretisation of the spatial terms, thereby taking current values ϕ^n .

$$\int_{t}^{t+\Delta t} \mathcal{A}^* \phi \ dt = \mathcal{A}^* \phi^n \Delta t \tag{2.33}$$

It is first order accurate in time, guarantees boundedness and is unconditionally stable.

Explicit uses explicit discretisation of the spatial terms, thereby taking old values ϕ^{o} .

$$\int_{t}^{t+\Delta t} \mathcal{A}^* \phi \ dt = \mathcal{A}^* \phi^o \Delta t \tag{2.34}$$

It is first order accurate in time and is unstable if the Courant number Co is greater than 1. The Courant number is defined as

$$Co = \frac{\mathbf{U}_f \cdot \mathbf{d}}{|\mathbf{d}|^2 \Delta t} \tag{2.35}$$

where \mathbf{U}_f is a characteristic velocity, e.g. velocity of a wave front, velocity of flow.

Crank Nicolson uses the trapezoid rule to discretise the spatial terms, thereby taking a mean of current values ϕ^n and old values ϕ^o .

$$\int_{t}^{t+\Delta t} \mathcal{A}^* \phi \ dt = \mathcal{A}^* \left(\frac{\phi^n + \phi^o}{2} \right) \Delta t \tag{2.36}$$

It is second order accurate in time, is unconditionally stable but does not guarantee boundedness.

2.5.1 Treatment of temporal discretisation in OpenFOAM

At present the treatment of the temporal discretisation is controlled by the implementation of the spatial derivatives in the PDE we wish to solve. For example, let us say we wish to solve a transient diffusion equation

$$\frac{\partial \phi}{\partial t} = \kappa \nabla^2 \phi \tag{2.37}$$

An Euler implicit implementation of this would read

```
solve(fvm::ddt(phi) == kappa*fvm::laplacian(phi))
```

where we use the fvm class to discretise the Laplacian term implicitly. An explicit implementation would read

```
solve(fvm::ddt(phi) == kappa*fvc::laplacian(phi))
```

where we now use the fvc class to discretise the Laplacian term explicitly. The Crank Nicolson scheme can be implemented by the mean of implicit and explicit terms:

```
solve
   (
   fvm::ddt(phi)
   ==
   kappa*0.5*(fvm::laplacian(phi) + fvc::laplacian(phi))
   )
```

2.6 Boundary Conditions

Boundary conditions are required to complete the problem we wish to solve. We therefore need to specify boundary conditions on all our boundary faces. Boundary conditions can be divided into 2 types:

Dirichlet prescribes the value of the dependent variable on the boundary and is therefore termed 'fixed value' in this guide;

Neumann prescribes the gradient of the variable normal to the boundary and is therefore termed 'fixed gradient' in this guide.

When we perform discretisation of terms that include the sum over faces \sum_f , we need to consider what happens when one of the faces is a boundary face.

Fixed value We specify a fixed value at the boundary ϕ_b

- We can simply substitute ϕ_b in cases where the discretisation requires the value on a boundary face ϕ_f , e.g. in the convection term in Equation 2.16.
- In terms where the face gradient $(\nabla \phi)_f$ is required, e.g. Laplacian, it is calculated using the boundary face value and cell centre value,

$$\mathbf{S}_f \bullet (\nabla \phi)_f = |S_f| \frac{\phi_b - \phi_P}{|\mathbf{d}|} \tag{2.38}$$

Fixed gradient The fixed gradient boundary condition g_b is a specification on inner product of the gradient and unit normal to the boundary, or

$$g_b = \left(\frac{\mathbf{S}}{|\mathbf{S}|} \bullet \nabla \phi\right)_f \tag{2.39}$$

• When discretisation requires the value on a boundary face ϕ_f we must interpolate the cell centre value to the boundary by

$$\phi_f = \phi_P + \mathbf{d} \cdot (\nabla \phi)_f$$

$$= \phi_P + |\mathbf{d}| g_b$$
(2.40)

• ϕ_b can be directly substituted in cases where the discretisation requires the face gradient to be evaluated,

$$\mathbf{S}_f \bullet (\nabla \phi)_f = |S_f| \, g_b \tag{2.41}$$

2.6.1 Physical boundary conditions

The specification of boundary conditions is usually an engineer's interpretation of the true behaviour. Real boundary conditions are generally defined by some physical attributes rather than the numerical description as described of the previous Section. In incompressible fluid flow there are the following physical boundaries

Inlet The velocity field at the inlet is supplied and, for consistency, the boundary condition on pressure is zero gradient.

Outlet The pressure field at the outlet is supplied and a zero gradient boundary condition on velocity is specified.

No-slip impermeable wall The velocity of the fluid is equal to that of the wall itself, *i.e.* a fixed value condition can be specified. The pressure is specified zero gradient since the flux through the wall is zero.

In a problem whose solution domain and boundary conditions are symmetric about a plane, we only need to model half the domain to one side of the symmetry plane. The boundary condition on the plane must be specified according to

Symmetry plane The symmetry plane condition specifies the component of the gradient normal to the plane should be zero.

Chapter 3

Examples of the use of OpenFOAM

In this section we shall describe several test cases supplied with the OpenFOAM distribution. The intention is to provide example cases, including those in the tutorials in chapter 2 of the User Guide, for every standard solver. The examples are designed to introduce certain tools and features of OpenFOAM, e.g. within pre-/post-processing, numerical schemes, algorithms. They also provide a means for validation of solvers although that is not their principal function.

Each example contains a description of the problem: the geometry, initial and boundary conditions, a brief description of the equations being solved, models used, and physical properties required. The solution domain is selected which may be a portion of the original geometry, e.g. if we introduce symmetry planes. The method of meshing, usually blockMesh, is specified; of course the user can simply view the mesh since every example is distributed with the polyMesh directory containing the data files that describe the mesh.

The examples coexist with the tutorials in the *tutorials* subdirectory of the OpenFOAM installation. They are organised into a set of subdirectories by solver, *e.g.* all the icoFoam cases are stored within a subdirectory *icoFoam*. Before running a particular example, the user is urged to copy it into their user account. We recommend that the user stores all OpenFOAM cases in a directory we recommend that the tutorials are copied into a directory \$FOAM_RUN. If this directory structure has not yet been created in the user's account, it can be created with

```
mkdir -p $FOAM_RUN
```

The tutorials can then be copied into this directory with

```
cp -r $FOAM_TUTORIALS/* $FOAM_RUN
```

3.1 Flow around a cylinder

In this example we shall investigate potential flow around a cylinder using potentialFoam. This example introduces the following OpenFOAM features:

- non-orthogonal meshes;
- generating an analytical solution to a problem in OpenFOAM.

3.1.1 Problem specification

The problem is defined as follows:

Solution domain The domain is 2 dimensional and consists of a square domain with a cylinder collocated with the centre of the square as shown in Figure 3.1.

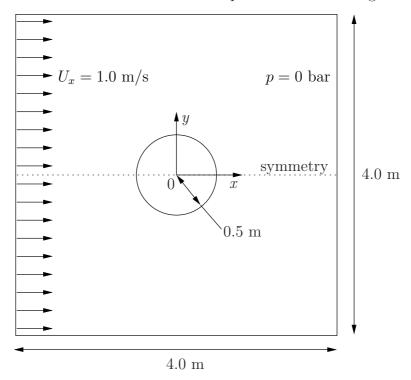


Figure 3.1: Geometry of flow round a cylinder

Governing equations

• Mass continuity for an incompressible fluid

$$\nabla \cdot \mathbf{U} = 0 \tag{3.1}$$

• Pressure equation for an incompressible, irrotational fluid assuming steady-state conditions

$$\nabla^2 p = 0 \tag{3.2}$$

Boundary conditions

- Inlet (left) with fixed velocity $\mathbf{U} = (1, 0, 0) \text{ m/s}$.
- Outlet (right) with a fixed pressure p = 0 Pa.
- No-slip wall (bottom);
- Symmetry plane (top).

Initial conditions U = 0 m/s, p = 0 Pa — required in OpenFOAM input files but not necessary for the solution since the problem is steady-state.

Solver name potentialFoam: a potential flow code, *i.e.* assumes the flow is incompressible, steady, irrotational, inviscid and it ignores gravity.

Case name cylinder case located in the \$FOAM_TUTORIALS/potentialFoam directory.

3.1.2 Note on potentialFoam

potentialFoam is a useful solver to validate OpenFOAM since the assumptions of potential flow are such that an analytical solution exists for cases whose geometries are relatively simple. In this example of flow around a cylinder an analytical solution exists with which we can compare our numerical solution. potentialFoam can also be run more like a utility to provide a (reasonably) conservative initial U field for a problem. When running certain cases, this can useful for avoiding instabilities due to the initial field being unstable. In short, potentialFoam creates a conservative field from a non-conservative initial field supplied by the user.

3.1.3 Mesh generation

Mesh generation using blockMesh has been described in tutorials in the User Guide. In this case, the mesh consists of 10 blocks as shown in Figure 3.2. Remember that all meshes

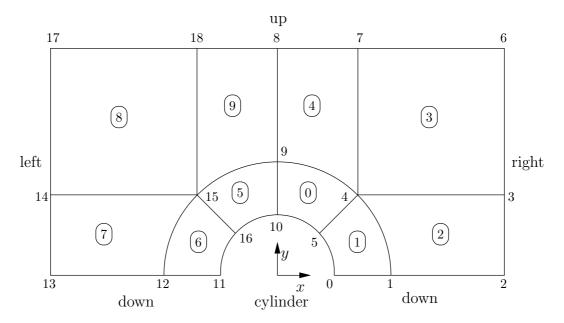


Figure 3.2: Blocks in cylinder geometry

are treated as 3 dimensional in OpenFOAM. If we wish to solve a 2 dimensional problem, we must describe a 3 dimensional mesh that is only one cell thick in the third direction that is not solved. In Figure 3.2 we show only the back plane of the geometry, along z = -0.5, in which the vertex numbers are numbered 0-18. The other 19 vertices in the front plane, z = +0.5, are numbered in the same order as the back plane, as shown in the mesh description file below:

```
2
                    ield
                                      OpenFOAM: The Open Source CFD Toolbox
3
                   O peration
                                      Version:
                                                 2.3.1
                   A nd
                                      Web:
                                                 www.OpenFOAM.org
5
                   M anipulation
6
    FoamFile
9
                      2.0;
         version
10
                      ascii;
         format
11
                      dictionary;
         class
12
```

```
object
                      blockMeshDict;
13
    // * * * * * * * * * * * * * * * * *
    convertToMeters 1;
    vertices #codeStream
20
21
         codeInclude
22
             #include "pointField.H"
23
         #};
24
25
         code
26
         #{
27
             pointField points(19);
28
             points[0]
                         = point(0.5, 0, -0.5);
29
                         = point(1, 0, -0.5);
             points[1]
30
                        = point(2, 0, -0.5);
= point(2, 0.707107, -0.5);
31
             points[2]
32
             points[3]
             points[4]
                         = point(0.707107, 0.707107, -0.5);
33
             points[5]
                         = point(0.353553, 0.353553, -0.5);
34
                        = point(2, 2, -0.5);
= point(0.707107, 2, -0.5);
35
             points[6]
             points[7]
36
             points[8]
                         = point(0, 2, -0.5);
37
                         = point(0, 1, -0.5);
             points[9]
38
             points[10] = point(0, 0.5, -0.5);
39
             points[11] = point(-0.5, 0, -0.5);
40
             points[12] = point(-1, 0, -0.5);
41
             points[13] = point(-2, 0, -0.5);
42
             points[14] = point(-2, 0.707107, -0.5);
43
             points[15] = point(-0.707107, 0.707107, -0.5);
44
             points[16] = point(-0.353553, 0.353553, -0.5);
45
             points[17] = point(-2, 2, -0.5);
46
             points[18] = point(-0.707107, 2, -0.5);
47
49
             // Duplicate z points
             label sz = points.size();
50
             points.setSize(2*sz);
51
52
             for (label i = 0; i < sz; i++)
53
54
                  const point& pt = points[i];
                 points[i+sz] = point(pt.x(), pt.y(), -pt.z());
55
             }
             os
                 << points;
58
         #};
59
    };
60
61
62
    blocks
63
64
         hex (5 4 9 10 24 23 28 29) (10 10 1) simpleGrading (1 1 1)
65
         hex (0 1 4 5 19 20 23 24) (10 10 1) simpleGrading (1 1 1)
66
         hex (1 2 3 4 20 21 22 23) (20 10 1) simpleGrading (1 1 1)
67
         hex (4 3 6 7
                       23 22 25 26) (20 20 1) simpleGrading (1 1 1)
68
         hex (9 4 7 8 28 23 26 27) (10 20 1) simpleGrading (1 1 1)
69
         hex (15 16 10 9 34 35 29 28) (10 10 1) simpleGrading (1 1 1)
70
         hex (12 11 16 15 31 30 35 34) (10 10 1) simpleGrading (1 1 1)
71
         hex (13 12 15 14 32 31 34 33) (20 10 1) simpleGrading (1 1 1)
72
73
         hex (14 15 18 17 33 34 37 36) (20 20 1) simpleGrading (1 1 1)
         hex (15 9 8 18 34 28 27 37) (10 20 1) simpleGrading (1 1 1)
74
    );
75
76
    edges
77
         arc 0 5 (0.469846 0.17101 -0.5)
79
         arc 5 10 (0.17101 0.469846 -0.5)
arc 1 4 (0.939693 0.34202 -0.5)
         arc 4 9 (0.34202 0.939693 -0.5)
         arc 19 24 (0.469846 0.17101 0.5)
         arc 24 29 (0.17101 0.469846 0.5)
         arc 20 23 (0.939693 0.34202 0.5)
```

```
arc 23 28 (0.34202 0.939693 0.5)
arc 11 16 (-0.469846 0.17101 -0.5)
arc 16 10 (-0.17101 0.469846 -0.5)
arc 12 15 (-0.939693 0.34202 -0.5)
arc 15 9 (-0.34202 0.939693 -0.5)
arc 30 35 (-0.469846 0.17101 0.5)
 86
 87
 88
 89
 90
                                        (-0.469846 0.17101 0.5)
(-0.17101 0.469846 0.5)
(-0.939693 0.34202 0.5)
(-0.34202 0.939693 0.5)
 91
                  arc 35 29
 92
                  arc 31 34
arc 34 28
 93
 94
 95
 96
 97
          boundary
 98
 99
                   down
100
                            type symmetryPlane;
101
102
                            faces
103
                                    (0 1 20 19)
(1 2 21 20)
(12 11 30 31)
(13 12 31 32)
104
105
106
107
                           );
108
109
                  right
110
111
                           type patch;
faces
112
113
114
                                    (2 3 22 21)
(3 6 25 22)
115
116
                           );
117
118
                  up
119
120
                            type symmetryPlane;
121
122
                            faces
123
                                    (7 8 27 26)
(6 7 26 25)
(8 18 37 27)
(18 17 36 37)
124
125
126
127
                           );
128
                  }
left
{
129
130
131
                           type patch;
faces
132
133
134
                                    (14 13 32 33)
(17 14 33 36)
135
136
137
138
                   cylinder
139
141
                            type symmetry;
                            faces
143
                                    (10 5 24 29)
(5 0 19 24)
(16 10 29 35)
(11 16 35 30)
144
145
146
147
148
                           );
                  }
149
          );
150
151
          mergePatchPairs
152
153
154
155
156
```

3.1.4 Boundary conditions and initial fields

Using FoamX or editing case files by hand, set the boundary conditions in accordance with the problem description in Figure 3.1, *i.e.* the left boundary should be an Inlet, the right

boundary should be an Outlet and the down and cylinder boundaries should be symmetryPlane. The top boundary conditions is chosen so that we can make the most genuine comparison with our analytical solution which uses the assumption that the domain is infinite in the y direction. The result is that the normal gradient of \mathbf{U} is small along a plane coinciding with our boundary. We therefore impose the condition that the normal component is zero, i.e. specify the boundary as a symmetryPlane, thereby ensuring that the comparison with the analytical is reasonable.

3.1.5 Running the case

No fluid properties need be specified in this problem since the flow is assumed to be incompressible and inviscid. In the *system* subdirectory, the *controlDict* specifies the control parameters for the run. Note that since we assume steady flow, we only run for 1 time step:

```
--*- C++ -*----
2
                                       OpenFOAM: The Open Source CFD Toolbox
                     ield
3
                   O peration
                                      Version:
                                                 2.3.1
4
                   A nd
                                      Web:
                                                  www.OpenFOAM.org
5
                   M anipulation
6
7
    FoamFile
8
9
                      2.0;
ascii;
10
         version
11
         format
                       dictionary;
12
         class
                       "system"
         location
13
                       controlDict:
14
         object
15
        * * * * *
16
17
    application
                       potentialFoam;
18
19
20
    startFrom
                       startTime;
    startTime
                       0;
22
23
    stopAt
                       endTime;
25
    endTime
                       1;
26
27
    deltaT
28
                       1;
29
    writeControl
                       timeStep;
30
31
    writeInterval
32
                       1;
33
34
    purgeWrite
                       0;
35
    writeFormat
                       ascii;
36
37
    writePrecision
38
39
    writeCompression off;
40
41
    timeFormat
42
                       general;
43
    timePrecision
44
45
    runTimeModifiable true;
46
47
    functions
48
49
         difference
50
51
              // Load the library containing the 'coded' functionObject
52
             functionObjectLibs ("libutilityFunctionObjects.so");
53
54
              type coded;
              // Name of on-the-fly generated functionObject
55
             redirectType error;
56
              code
57
```

```
58
                   // Lookup U
59
                   Info<< "Looking up field U\n" << endl;</pre>
60
                   const volVectorField& U = mesh().lookupObject<volVectorField>("U");
61
62
                   Info<< "Reading inlet velocity uInfX\n" << endl;</pre>
63
64
                   scalar ULeft = 0.0;
label leftI = mesh().boundaryMesh().findPatchID("left");
65
66
67
                   const fvPatchVectorField& fvp = U.boundaryField()[leftI];
68
                   if (fvp.size())
69
                       ULeft = fvp[0].x();
70
71
                   reduce(ULeft, maxOp<scalar>());
                   dimensionedScalar uInfX
                        "uInfx"
76
                       dimensionSet(0, 1, -1, 0, 0),
77
78
                       ULeft
                   );
79
80
                   Info << "U at inlet = " << uInfX.value() << " m/s" << endl;</pre>
81
83
                   scalar magCylinder = 0.0;
84
                   label cylI = mesh().boundaryMesh().findPatchID("cylinder");
85
86
                   const fvPatchVectorField& cylFvp = mesh().C().boundaryField()[cylI];
                   if (cylFvp.size())
87
                   {
88
                       magCylinder = mag(cylFvp[0]);
89
90
                   reduce(magCylinder, maxOp<scalar>());
91
92
                   dimensionedScalar radius
93
94
                        "radius"
95
                       dimensionSet(0, 1, 0, 0, 0),
96
97
                       magCylinder
98
99
                   Info << "Cylinder radius = " << radius.value() << " m" << endl;</pre>
100
101
                   volVectorField UA
102
103
                       IOobject
104
105
                            "UA"
106
                            mesh().time().timeName(),
107
                            U.mesh(),
IOobject::NO_READ
108
109
                            IOobject::AUTO_WRÍTE
110
111
                       Ú
112
113
                   );
114
                   Info<< "\nEvaluating analytical solution" << endl;</pre>
115
116
                   const volVectorField& centres = UA.mesh().C();
117
                   volScalarField magCentres(mag(centres));
118
119
                   volScalarField theta(acos((centres & vector(1,0,0))/magCentres));
120
121
                   volVectorField cs2theta
122
                       cos(2*theta)*vector(1,0,0)
sin(2*theta)*vector(0,1,0)
123
124
125
126
                   UA = uInfX*(dimensionedVector(vector(1,0,0))
127
                      - pow((radius/magCentres),2)*cs2theta);
128
129
                   // Force writing of UA (since time has not changed)
130
                   UA.write();
131
132
                   volScalarField error("error", mag(U-UA)/mag(UA));
133
134
                   Info<<"Writing relative error in U to " << error.objectPath()</pre>
135
```

potentialFoam executes an iterative loop around the pressure equation which it solves in order that explicit terms relating to non-orthogonal correction in the Laplacian term may be updated in successive iterations. The number of iterations around the pressure equation is controlled by the nNonOrthogonalCorrectors keyword in *controlDict*. In the first instance we can set nNonOrthogonalCorrectors to 0 so that no loops are performed, *i.e.* the pressure equation is solved once, and there is no non-orthogonal correction. The solution is shown in Figure 3.3(a) (at t=1, when the steady-state simulation is complete). We expect the solution to show smooth streamlines passing across the domain as in the analytical solution in Figure 3.3(c), yet there is clearly some error in the regions where there is high non-orthogonality in the mesh, *e.g.* at the join of blocks 0, 1 and 3. The case can be run a second time with some non-orthogonal correction by setting nNonOrthogonalCorrectors to 3. The solution shows smooth streamlines with no significant error due to non-orthogonality as shown in Figure 3.3(b).

3.2 Steady turbulent flow over a backward-facing step

In this example we shall investigate steady turbulent flow over a backward-facing step. The problem description is taken from one used by Pitz and Daily in an experimental investigation [**] against which the computed solution can be compared. This example introduces the following OpenFOAM features for the first time:

- generation of a mesh using blockMesh using full mesh grading capability;
- steady turbulent flow.

3.2.1 Problem specification

The problem is defined as follows:

Solution domain The domain is 2 dimensional, consisting of a short inlet, a backward-facing step and converging nozzle at outlet as shown in Figure 3.4.

Governing equations

• Mass continuity for incompressible flow

$$\nabla \cdot \mathbf{U} = 0 \tag{3.3}$$

• Steady flow momentum equation

$$\nabla \cdot (\mathbf{U}\mathbf{U}) + \nabla \cdot \mathbf{R} = -\nabla p \tag{3.4}$$

where p is kinematic pressure and (in slightly over-simplistic terms) $\mathbf{R} = \nu_{eff} \nabla \mathbf{U}$ is the viscous stress term with an effective kinematic viscosity ν_{eff} , calculated from selected transport and turbulence models.

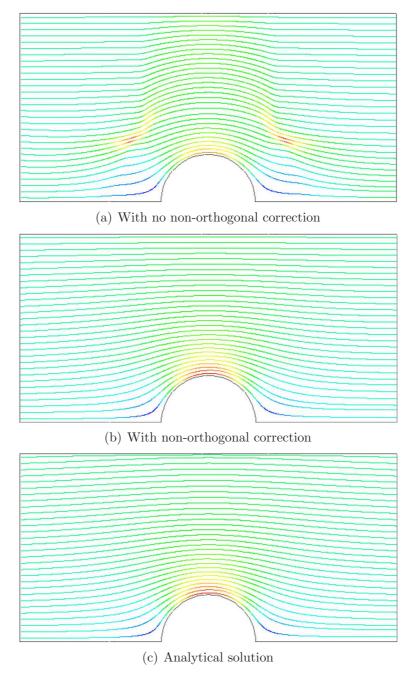


Figure 3.3: Streamlines of potential flow

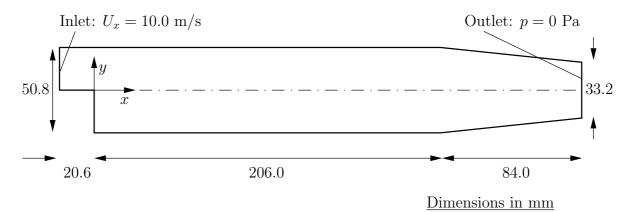


Figure 3.4: Geometry of backward-facing step

Initial conditions U = 0 m/s, p = 0 Pa — required in OpenFOAM input files but not necessary for the solution since the problem is steady-state.

Boundary conditions

- Inlet (left) with fixed velocity U = (10, 0, 0) m/s;
- Outlet (right) with fixed pressure p = 0 Pa;
- No-slip walls on other boundaries.

Transport properties

• Kinematic viscosity of air $\nu = \mu/\rho = 18.1 \times 10^{-6}/1.293 = 14.0 \ \mu m^2/s$

Turbulence model

- Standard $k \epsilon$;
- Coefficients: $C_{\mu} = 0.09$; $C_1 = 1.44$; $C_2 = 1.92$; $\alpha_k = 1$; $\alpha_{\epsilon} = 0.76923$.

Solver name simpleFoam: an implementation for steady incompressible flow.

Case name pitzDaily, located in the \$FOAM_TUTORIALS/simpleFoam directory.

The problem is solved using simpleFoam, so-called as it is an implementation for steady flow using the SIMPLE algorithm [**]. The solver has full access to all the turbulence models in the incompressibleTurbulenceModels library and the non-Newtonian models incompressibleTransportModels library of the standard OpenFOAM release.

3.2.2 Mesh generation

We expect that the flow in this problem is reasonably complex and an optimum solution will require grading of the mesh. In general, the regions of highest shear are particularly critical, requiring a finer mesh than in the regions of low shear. We can anticipate where high shear will occur by considering what the solution might be in advance of any calculation. At the inlet we have strong uniform flow in the x direction and, as it passes over the step, it generates shear on the fluid below, generating a vortex in the bottom half of the domain. The regions of high shear will therefore be close to the centreline of the domain and close to the walls.

The domain is subdivided into 12 blocks as shown in Figure 3.5.

The mesh is 3 dimensional, as always in OpenFOAM, so in Figure 3.5 we are viewing the back plane along z = -0.5. The full set of vertices and blocks are given in the mesh description file below:

```
1
                                        OpenFOAM: The Open Source CFD Toolbox
                     ield
3
                    O peration
                                        Version:
                                                   2.3.1
                    A nd
                                                    www.OpenFOAM.org
                                        Web:
5
6
    FoamFile
9
                       2.0:
10
         version
                       ascii;
11
         format
                       dictionary;
blockMeshDict;
12
         class
         object
```

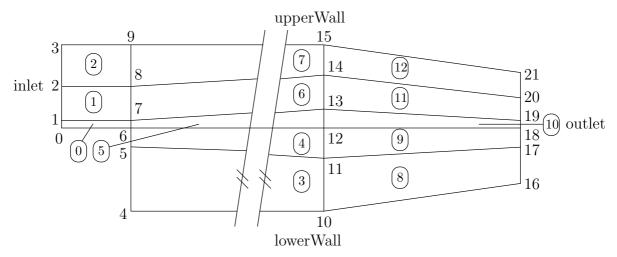


Figure 3.5: Blocks in backward-facing step

```
15
 16
                       convertToMeters 0.001;
 17
 18
                        vertices
 19
20
                                              (-20.6 0 -0.5)
(-20.6 3 -0.5)
(-20.6 12.7 -0.5)
(-20.6 25.4 -0.5)
(0 -25.4 -0.5)
(0 -5 -0.5)
21
22
23
24
 25
                                            (0 -5 -0.5)

(0 0 -0.5)

(0 3 -0.5)

(0 12.7 -0.5)

(0 25.4 -0.5)

(206 -25.4 -0.5)

(206 -8.5 -0.5)

(206 0 -0.5)

(206 17 -0.5)

(206 25.4 -0.5)

(206 25.4 -0.5)

(206 25.4 -0.5)

(206 25.4 -0.5)

(200 17 -0.5)

(200 -16.6 -0.5)

(290 -6.3 -0.5)

(290 0 -0.5)
26
27
28
 29
30
 31
32
33
34
35
36
 37
38
                                               (290 0 -0.5)
(290 4.5 -0.5)
39
                                            (290 0 -0.5)

(290 4.5 -0.5)

(290 11 -0.5)

(290 16.6 -0.5)

(-20.6 0 0.5)

(-20.6 3 0.5)

(-20.6 25.4 0.5)

(0 -25.4 0.5)

(0 -5 0.5)

(0 3 0.5)

(0 12.7 0.5)

(0 25.4 0.5)

(0 25.4 0.5)

(0 25.4 0.5)

(0 25.4 0.5)

(206 -25.4 0.5)

(206 -8.5 0.5)

(206 0 0.5)

(206 6.5 0.5)

(206 17 0.5)

(206 25.4 0.5)

(206 17 0.5)

(206 25.4 0.5)

(206 0 0.5)

(206 17 0.5)

(206 25.4 0.5)

(206 25.4 0.5)

(206 25.4 0.5)

(206 25.4 0.5)

(207 16.6 0.5)

(290 16.6 0.5)

(290 16.6 0.5)
 40
 41
 42
 43
 44
 45
 46
 49
 54
 55
 56
 57
 59
 60
 61
 62
 63
 64
                      );
 65
 66
                      blocks
 67
 68
```

```
hex (0 6 7 1 22 28 29 23) (18 7 1) simpleGrading (0.5 1.8 1)
69
           hex (1 7 8 2 23 29 30 24) (18 10 1) simpleGrading (0.5 4 1)
           hex (2 8 9 3 24 30 31 25) (18 13 1) simpleGrading (0.5 0.25 1)
71
                (4 10 11 5 26 32 33 27) (180 18 1) simpleGrading (4 1 1)
72
                                             (180 9 1) edgeGrading (4 4 4 4 0.5 1 1 0.5 1 1 1)
           hex (5 11 12 6 27 33 34 28)
73
           hex (6 12 13 7 28 34 35 29) (180 7 1) edgeGrading (4 4 4 4 1.8 1 1 1.8 1 1 1)
74
           hex (7 13 14 8 29 35 36 30) (180 10 1) edgeGrading (4 4 4 4 4 1 1 4 1 1 1 1)
75
           hex (8 14 15 9 30 36 37 31) (180 13 1) simpleGrading (4 0.25 1)
76
           hex (10 16 17 11 32 38 39 33) (25 18 1) simpleGrading (2.5 1 1)
77
78
           hex (11 17 18 12 33 39 40 34)
                                                (25 9 1) simpleGrading (2.5 1 1)
           hex (12 18 19 13 34 40 41 35) (25 7 1) simpleGrading (2.5 1 1)
79
           hex (13 19 20 14 35 41 42 36) (25 10 1) simpleGrading (2.5 1 1)
80
           hex (14 20 21 15 36 42 43 37) (25 13 1) simpleGrading (2.5 0.25 1)
81
      );
82
83
      edges
84
85
      );
87
      boundary
88
89
           inlet
90
91
                type patch;
faces
92
93
94
                     (0 22 23 1)
(1 23 24 2)
(2 24 25 3)
95
96
97
                );
98
99
100
           outlet
101
                type patch;
102
                faces
103
104
                         17 39 38)
18 40 39)
                     (16
(17
105
106
                     (18 19 41 40)
(19 20 42 41)
(20 21 43 42)
107
108
109
                );
110
111
           upperWall
112
113
                type wall;
114
115
                faces
116
                        25 31 9)
31 37 15)
117
                     (9
118
                     (15 37 43 21)
119
                );
120
121
           ĺowerWall
{
122
123
                type wall;
124
                faces
125
126
                     (0 6 28 22)
(6 5 27 28)
(5 4 26 27)
127
128
129
                        10 32 26)
130
                     (10 16 38 32)
131
132
133
           frontAndBack {
134
135
                type empty;
136
                faces
137
138
                             29 23)
30 24)
31 25)
33 27)
34 28)
35 29)
36 30)
37 31)
                         28
29
30
32
33
34
35
36
139
140
141
142
143
145
146
```

```
38
39
40
                    39
40
41
147
148
149
150
151
152
153
154
156
157
158
159
160
161
162
163
164
           );
165
166
167
   );
168
   mergePatchPairs
169
170
171
172
```

A major feature of this problem is the use of the full mesh grading capability of blockMesh that is described in section 5.3.1 of the User Guide. The user can see that blocks 4,5 and 6 use the full list of 12 expansion ratios. The expansion ratios correspond to each edge of the block, the first 4 to the edges aligned in the local x_1 direction, the second 4 to the edges in the local x_2 direction and the last 4 to the edges in the local x_3 direction. In blocks 4, 5, and 6, the ratios are equal for all edges in the local x_1 and x_3 directions but not for the edges in the x_2 direction that corresponds in all blocks to the global y. If we consider the ratios used in relation to the block definition in section 5.3.1 of the User Guide, we realize that different gradings have been prescribed along the left and right edges in blocks 4,5 and 6 in Figure 3.5. The purpose of this differential grading is to generate a fine mesh close to the most critical region of flow, the corner of the step, and allow it to expand into the rest of the domain.

The mesh can be generated using blockMesh from the command line or from within FoamX and viewed as described in previous examples.

3.2.3 Boundary conditions and initial fields

The case files can be viewed, or edited from within FoamX or by hand. In this case, we are required to set the initial and boundary fields for velocity \mathbf{U} , pressure p, turbulent kinetic energy k and dissipation rate ε . The boundary conditions can be specified by setting the physical patch types in FoamX: the upper and lower walls are set to Wall, the left patch to Inlet and the right patch to Outlet. These physical boundary conditions require us to specify a fixedValue at the inlet on \mathbf{U} , k and ε . \mathbf{U} is given in the problem specification, but the values of k and ε must be chosen by the user in a similar manner to that described in section 2.1.8.1 of the User Guide. We assume that the inlet turbulence is isotropic and estimate the fluctuations to be 5% of \mathbf{U} at the inlet. We have

$$U'_x = U'_y = U'_z = \frac{5}{100} 10 = 0.5 \text{ m/s}$$
 (3.5)

and

$$k = \frac{3}{2}(0.5)^2 = 0.375 \text{ m}^2/\text{s}^2$$
 (3.6)

If we estimate the turbulent length scale l to be 10% of the width of the inlet then

$$\varepsilon = \frac{C_{\mu}^{0.75} k^{1.5}}{l} = \frac{0.09^{0.75} 0.375^{1.5}}{0.1 \times 25.4 \times 10^{-3}} = 14.855 \,\mathrm{m}^2/\mathrm{s}^3 \tag{3.7}$$

At the outlet we need only specify the pressure p = 0Pa.

3.2.4 Case control

The choices of *fvSchemes* are as follows: the timeScheme should be SteadyState; the gradScheme and laplacianScheme should be set as default to Gauss; and, the divScheme should be set to UD to ensure boundedness.

Special attention should be paid to the settings of $\mathit{fvTolerances}$. Although the top level simpleFoam code contains only equations for p and \mathbf{U} , the turbulent model solves equations for k, ε and \mathbf{R} , and tolerance settings are required for all 5 equations. A solverTolerance of 10^{-5} and solverRelativeTolerance of 0.1 are acceptable for all variables with the exception of p when 10^{-6} and 0.01 are recommended. Under-relaxation of the solution is required since the problem is steady. A relaxationFactor of 0.7 is acceptable for \mathbf{U} , k, ε and \mathbf{R} but 0.3 is required for p to avoid numerical instability.

Finally, in *controlDict*, the time step deltaT should be set to 1 since in steady state cases such as this is effectively an iteration counter. With benefit of hindsight we know that the solution requires 1000 iterations reach reasonable convergence, hence endTime is set to 1000. Ensure that the writeFrequency is sufficiently high, e.g. 50, that you will not fill the hard disk with data during run time.

3.2.5 Running the case and post-processing

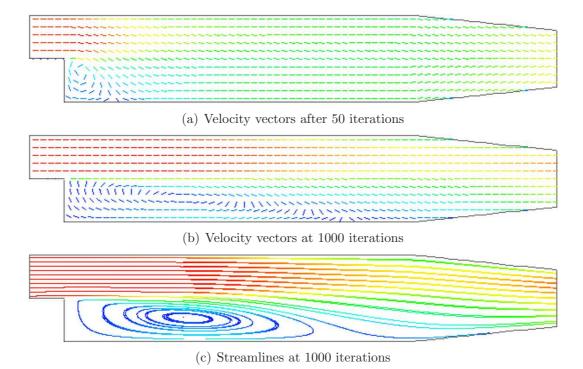


Figure 3.6: Development of a vortex in the backward-facing step.

Run the case and post-process the results. After a few iterations, e.g. 50, a vortex develops beneath the corner of the step that is the height of the step but narrow in the x-direction as shown by the vector plot of velocities is shown Figure 3.6(a). Over several iterations the vortex stretches in the x-direction from the step to the outlet until at 1000 iterations the system reaches a steady-state in which the vortex is fully developed as shown in Figure 3.6(b-c).

3.3 Supersonic flow over a forward-facing step

In this example we shall investigate supersonic flow over a forward-facing step. The problem description involves a flow of Mach 3 at an inlet to a rectangular geometry with a step near the inlet region that generates shock waves.

This example introduces the following OpenFOAM features for the first time:

• supersonic flow;

3.3.1 Problem specification

The problem is defined as follows:

Solution domain The domain is 2 dimensional and consists of a short inlet section followed by a forward-facing step of 20% the height of the section as shown in Figure 3.7




Figure 3.7: Geometry of the forward step geometry

Governing equations

• Mass continuity

$$\frac{\partial \rho}{\partial t} + \nabla \cdot (\rho \mathbf{U}) = 0 \tag{3.8}$$

• Ideal gas

$$p = \rho RT \tag{3.9}$$

• Momentum equation for Newtonian fluid

$$\frac{\partial \rho \mathbf{U}}{\partial t} + \nabla \cdot (\rho \mathbf{U} \mathbf{U}) - \nabla \cdot \mu \nabla \mathbf{U} = -\nabla p \tag{3.10}$$

• Energy equation for fluid (ignoring some viscous terms), $e = C_v T$, with Fourier's Law $\mathbf{q} = -k \nabla T$

$$\frac{\partial \rho e}{\partial t} + \nabla \cdot (\rho \mathbf{U} e) - \nabla \cdot \left(\frac{k}{C_v}\right) \nabla e = p \nabla \cdot \mathbf{U}$$
(3.11)

Initial conditions U = 0 m/s, p = 1 Pa, T = 1 K.

Boundary conditions

- Inlet (left) with fixedValue for velocity U = 3 m/s = Mach 3, pressure p = 1 Pa and temperature T = 1 K;
- Outlet (right) with zeroGradient on U, p and T;
- No-slip adiabatic wall (bottom);
- Symmetry plane (top).

Transport properties

• Dynamic viscosity of air $\mu = 18.1 \mu Pa s$

Thermodynamic properties

- Specific heat at constant volume $C_v = 1.78571 \text{ J/kg K}$
- Gas constant R = 0.714286 J/kg K
- Conductivity $k = 32.3 \, \mu \text{W/m K}$

Case name forwardStep case located in the \$FOAM_TUTORIALS/sonicFoam directory.

Solver name sonicFoam: an implementation for compressible trans-sonic/supersonic laminar gas flow.

The case is designed such that the speed of sound of the gas $c = \sqrt{\gamma RT} = 1$ m/s, the consequence being that the velocities are directly equivalent to the Mach number, e.g. the inlet velocity of 3 m/s is equivalent to Mach 3. This speed of sound calculation can be verified using the relationship for a perfect gas, $C_p - Cv = R$, i.e. the ratio of specific heats

$$\gamma = C_p/C_v = \frac{R}{C_v} + 1 \tag{3.12}$$

3.3.2 Mesh generation

The mesh used in this case is relatively simple, specified with uniform rectangular cells of length 0.06 m in the x direction and 0.05 m in the y direction. The geometry can simply be divided into 3 blocks, one below the top of the step, and two above the step, one either side of the step front. The full set of vertices and blocks are given in the mesh description file below:

```
2
                                                 OpenFOAM: The Open Source CFD Toolbox
                        F ield
 3
                         O peration
                                                 Version: 2.3.1
 4
                         A nd
                                                                www.OpenFOAM.org
 5
                         M anipulation
 6
 7
      FoamFile
 9
                             2.0;
ascii;
10
            version
11
            format
                             dictionary;
blockMeshDict;
12
            class
13
            object
14
15
16
      convertToMeters 1;
17
18
19
      vertices
20
            (0 0 -0.05)
(0.6 0 -0.05)
(0 0.2 -0.05)
(0.6 0.2 -0.05)
(3 0.2 -0.05)
(0 1 -0.05)
21
22
23
24
25
            (0 1 -0.05)
(0.6 1 -0.05)
(3 1 -0.05)
(0 0 0.05)
(0.6 0 0.05)
(0 0.2 0.05)
(0 6 0.2 0.05)
(3 0.2 0.05)
(0 1 0.05)
(0.6 1 0.05)
27
30
32
35
36
            (3 1 0.05)
37
      );
38
39
      blocks
40
            hex (0 1 3 2 8 9 11 10) (25 10 1) simpleGrading (1 1 1)
41
            hex (2 3 6 5 10 11 14 13) (25 40 1) simpleGrading (1 1 1)
42
            hex (3 4 7 6 11 12 15 14) (100 40 1) simpleGrading (1 1 1)
43
      );
44
45
      edges
46
47
48
49
      boundary
50
51
      (
            inlet
52
53
54
                  type patch;
55
                 faces
56
                       (0 8 10 2)
(2 10 13 5)
57
58
                 );
59
60
            outlet
61
62
                 type patch;
63
                 faces
64
                  (
65
                       (471512)
66
                 );
67
68
            bottom
69
70
                 type symmetryPlane;
71
                 faces
72
                  (
73
74
                       (0 1 9 8)
                 );
75
76
            top
77
78
                  type symmetryPlane;
```

```
faces
81
82
83
84
85
            obstacle
86
87
                 type patch;
88
                 faces
89
90
91
92
93
94
95
      );
96
      mergePatchPairs
97
98
      ();
99
100
```

3.3.3 Running the case

The case approaches a steady-state at some time after 5 s. The results for pressure at 10 s are shown in Figure 3.8. The results clearly show discontinuities in pressure, *i.e.* shock waves, emanating from ahead of the base of the step.




Figure 3.8: Shock fronts in the forward step problem

3.3.4 Exercise

The user can examine the effect on the solution of increasing the inlet velocity.

3.4 Decompression of a tank internally pressurised with water

In this example we shall investigate a problem of rapid opening of a pipe valve close to a pressurised liquid-filled tank. The prominent feature of the result in such cases is the propagation of pressure waves which must therefore be modelled as a compressible liquid.

This tutorial introduces the following OpenFOAM features for the first time:

• Mesh refinement

• Pressure waves in liquids

3.4.1 Problem specification

Solution domain The domain is 2 dimensional and consists of a tank with a small outflow pipe as shown in Figure 3.9

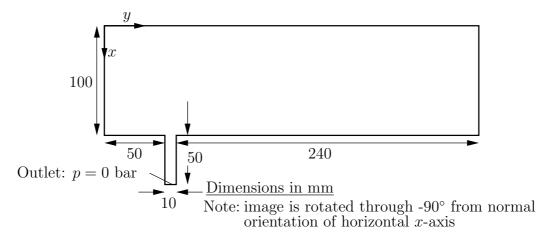


Figure 3.9: Geometry of a tank with outflow pipe

Governing equations This problem requires a model for compressibility ψ in the fluid in order to be able to resolve waves propagating at a finite speed. A barotropic relationship is used to relate density ρ and pressure p are related to ψ .

Mass continuity

$$\frac{\partial \rho}{\partial t} + \nabla \cdot (\rho \mathbf{U}) = 0 \tag{3.13}$$

• The barotropic relationship

$$\frac{\partial \rho}{\partial p} = \frac{\rho}{K} = \psi \tag{3.14}$$

where K is the bulk modulus

• Equation 3.14 is linearised as

$$\rho \approx \rho_0 + \psi \left(p - p_0 \right) \tag{3.15}$$

where ρ_0 and p_0 are the reference density and pressure respectively such that $\rho(p_0) = \rho_0$.

• Momentum equation for Newtonian fluid

$$\frac{\partial \rho \mathbf{U}}{\partial t} + \nabla \cdot (\rho \mathbf{U} \mathbf{U}) - \nabla \cdot \mu \nabla \mathbf{U} = -\nabla p \tag{3.16}$$

Boundary conditions Using FoamX the following physical boundary conditions can be set:

- outerWall is specified the wall condition;
- axis is specified as the symmetryPlane;
- nozzle is specified as a pressureOutlet where p = 0 bar.
- front and back boundaries are specified as empty.

Initial conditions U = 0 m/s, p = 100 bar.

Transport properties

• Dynamic viscosity of water $\mu = 1.0 \text{ mPa s}$

Thermodynamic properties

- Density of water $\rho = 1000 \text{ kg/m}^3$
- Reference pressure $p_0 = 1$ bar
- Compressibility of water $\psi = 4.54 \times 10^{-7} \text{ s}^2/\text{m}^2$

Solver name sonicLiquidFoam: a compressible sonic laminar liquid flow code.

Case name decompressionTank case located in the \$FOAM_TUTORIALS/sonicLiquidFoam directory.

3.4.2 Mesh Generation

The full geometry is modelled in this case; the set of vertices and blocks are given in the mesh description file below:

```
----*- C++ -*-----
 2
                                                 OpenFOAM: The Open Source CFD Toolbox
 3
                                                Version: 2.3.1
                        O peration
                                                 Web:
                                                               www.OpenFOAM.org
                        A nd
 5
                        M anipulation
      FoamFile
 8
9
                             2.0;
ascii;
            version
10
           format
11
                             dictionary;
blockMeshDict;
            class
12
           object
13
15
      convertToMeters 0.1;
17
18
      vertices
            (1 0 -0.1)
(0 0.5 -0.
               0.5 -0.1)
0.5 -0.1)
.5 0.5 -0.1)
23
25
                  0.5 -0.1)
.6 -0.1)
.6 -0.1)
0.6 -0.1)
27
28
29
30
31
32
33
               0.5 0.1)
.5 0.5 0.1)
0.6 0.1)
34
35
```

```
(1 0.6 0.1)
(1.5 0.6 0.1)
(0 3 0.1)
(1 3 0.1)
37
38
39
 40
      );
 41
 42
      blocks
 43
 44
             hex (0 1 3 2 10 11 13 12) (30 20 1) simpleGrading (1 1 1)
45
             hex (2 3 6 5 12 13 16 15) (30 5 1) simpleGrading (1 1 1)
 46
             hex (3 4 7 6 13 14 17 16) (25 5 1) simpleGrading (1 1 1)
47
             hex (5 6 9 8 15 16 19 18) (30 95 1) simpleGrading (1 1 1)
 48
      );
 49
 50
       edges
51
52
53
54
55
      boundary
 56
             outerWall
 57
58
                   type wall;
 59
                   faces
 60
 61
                         (0 1 11 10)
(1 3 13 11)
(3 4 14 13)
(7 6 16 17)
(6 9 19 16)
(9 8 18 19)
 62
 63
 64
 65
 66
 67
                   );
 68
             }
 69
 70
             axis
 71
                   type symmetryPlane;
 72
                   faces
 73
 74
                         (0 10 12 2)
(2 12 15 5)
(5 15 18 8)
 75
 76
 77
                   );
 78
 79
             \stackrel{\mathtt{nozzle}}{\{}
 80
 81
                   type patch;
faces
 82
 83
 84
                         (471714)
 85
                   );
 86
 87
             back
{
 88
 89
                   type empty;
 90
 91
                   faces
 92
                         (0 2 3 1)
(2 5 6 3)
(3 6 7 4)
(5 8 9 6)
 93
 94
 95
 96
                   );
 97
 98
             front {
 99
100
101
                   type empty;
102
                   faces
103
                         (10 11 13 12)
(12 13 16 15)
(13 14 17 16)
104
105
106
                         (15 16 19 18)
107
                   );
108
             }
109
      );
110
111
      mergePatchPairs
112
113
114
115
116
```

In order to improve the numerical accuracy, we shall use the reference level of 1 bar for the pressure field. Note that both the internal field level and the boundary conditions are offset by the reference level.

3.4.3 Preparing the Run

Before we commence the setup of the calculation, we need to consider the characteristic velocity of the phenomenon we are trying to capture. In the case under consideration, the fluid velocity will be very small, but the pressure wave will propagate with the speed of sound in water. The speed of sound is calculated as:

$$c = \sqrt{\frac{1}{\psi}} = \sqrt{\frac{1}{4.54 \times 10^{-7}}} = 1483.2 \text{m/s}.$$
 (3.17)

For the mesh described above, the characteristic mesh size is approximately 2 mm (note the scaling factor of 0.1 in the *blockMeshDict* file). Using

$$Co = \frac{U\,\Delta t}{\Delta x}\tag{3.18}$$

a reasonable time step is around $\Delta t = 5 \times 10^{-7}$ s, giving the Co number of 0.35, based on the speed of sound. Also, note that the reported Co number by the code (associated with the convective velocity) will be two orders of magnitude smaller. As we are interested in the pressure wave propagation, we shall set the simulation time to 0.25 ms. For reference, the *controlDict* file is quoted below.

```
----*- C++ -*-----
2
                                       OpenFOAM: The Open Source CFD Toolbox
                   F ield
3
                   O peration
                                                  2.3.1
                                      Version:
4
                   A nd
                                       Web:
                                                  www.OpenFOAM.org
5
                   M anipulation
    FoamFile
q
                      2.0;
ascii;
         version
10
11
         format
                       dictionary;
12
         class
         location
13
                       'svstem'
         obiect
14
15
16
17
    application
                      sonicLiquidFoam;
18
    startFrom
                      startTime;
20
    startTime
                      0;
24
    stopAt
                      endTime;
25
    endTime
                      0.0001;
26
27
    deltaT
                      5e-07;
28
29
    writeControl
                      timeStep;
30
    writeInterval
                      20;
32
33
    purgeWrite
                      0;
34
    writeFormat
                      ascii;
36
37
    writePrecision
38
```

3.4.4 Running the case

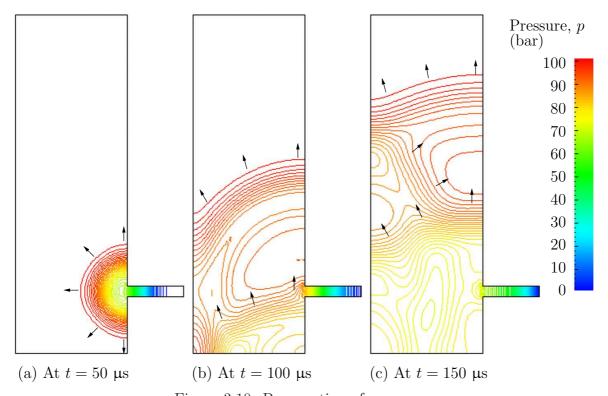


Figure 3.10: Propagation of pressure waves

The user can run the case and view results in dxFoam. The liquid flows out through the nozzle causing a wave to move along the nozzle. As it reaches the inlet to the tank, some of the wave is transmitted into the tank and some of it is reflected. While a wave is reflected up and down the inlet pipe, the waves transmitted into the tank expand and propagate through the tank. In Figure 3.10, the pressures are shown as contours so that the wave fronts are more clearly defined than if plotted as a normal isoline plot.

If the simulation is run for a long enough time for the reflected wave to return to the pipe, we can see that negative absolute pressure is detected. The modelling permits this and has some physical basis since liquids can support tension, *i.e.* negative pressures. In reality, however, impurities or dissolved gases in liquids act as sites for cavitation, or vapourisation/boiling, of the liquid due to the low pressure. Therefore in practical situations, we generally do not observe pressures falling below the vapourisation pressure of the liquid; not at least for longer than it takes for the cavitation process to occur.

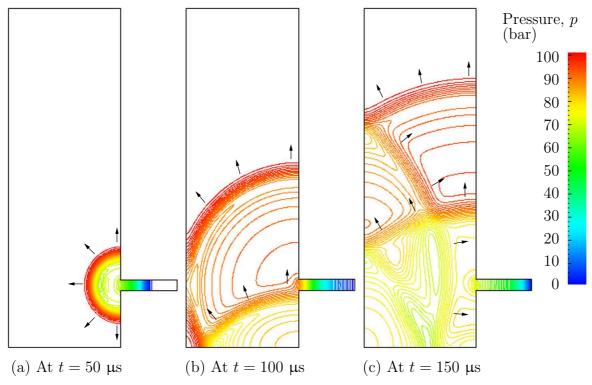


Figure 3.11: Propagation of pressure waves with refined mesh

3.4.5 Improving the solution by refining the mesh

Looking at the evolution of the resulting pressure field in time, we can clearly see the propagation of the pressure wave into the tank and numerous reflections from the inside walls. It is also obvious that the pressure wave is smeared over a number of cells. We shall now refine the mesh and reduce the time step to obtain a sharper front resolution. Simply edit the *blockMeshDict* and increase the number of cells by a factor of 4 in the x and y directions, *i.e.* block 0 becomes (120 80 1) from (30 20 1) and so on. Run blockMesh on this file. In addition, in order to maintain a Courant number below 1, the time step must be reduced accordingly to $\Delta t = 10^{-7}$ s. The second simulation gives considerably better resolution of the pressure waves as shown in Figure 3.11.

3.5 Magnetohydrodynamic flow of a liquid

In this example we shall investigate an flow of an electrically-conducting liquid through a magnetic field. The problem is one belonging to the branch of fluid dynamics known as magnetohydrodynamics (MHD) that uses mhdFoam.

3.5.1 Problem specification

The problem is known as the Hartmann problem, chosen as it contains an analytical solution with which mhdFoam can be validated. It is defined as follows:

Solution domain The domain is 2 dimensional and consists of flow along two parallel plates as shown in Fig. 3.12.

Governing equations

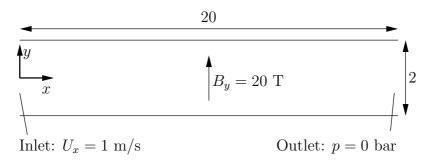


Figure 3.12: Geometry of the Hartmann problem

• Mass continuity for incompressible fluid

$$\nabla \cdot \mathbf{U} = 0 \tag{3.19}$$

• Momentum equation for incompressible fluid

$$\frac{\partial \mathbf{U}}{\partial t} + \nabla \cdot (\mathbf{U}\mathbf{U}) + \nabla \cdot (2\mathbf{B}\Gamma_{\mathbf{B}\mathbf{U}}\mathbf{B}) + \nabla \cdot (\nu \mathbf{U}) + \nabla (\Gamma_{\mathbf{B}\mathbf{U}}\mathbf{B} \cdot \mathbf{B}) = -\nabla p \ (3.20)$$

where **B** is the magnetic flux density, $\Gamma_{\mathbf{B}\mathbf{U}} = (2\mu\rho)^{-1}$.

• Maxwell's equations

$$\nabla \times \mathbf{E} = -\frac{\partial \mathbf{B}}{\partial t} \tag{3.21}$$

where \mathbf{E} is the electric field strength.

$$\nabla \cdot \mathbf{B} = 0 \tag{3.22}$$

$$\nabla \times \mathbf{H} = \mathbf{J} + \frac{\partial \mathbf{D}}{\partial t} = \mathbf{J} \tag{3.23}$$

assuming $\partial \mathbf{D}/\partial t \ll \mathbf{J}$. Here, **H** is the magnetic field strength, **J** is the current density and **D** is the electric flux density.

• Charge continuity

$$\nabla \cdot \mathbf{J} = 0 \tag{3.24}$$

• Constitutive law

$$\mathbf{B} = \mu \mathbf{H} \tag{3.25}$$

• Ohm's law

$$\mathbf{J} = \sigma \left(\mathbf{E} + \mathbf{U} \times \mathbf{B} \right) \tag{3.26}$$

• Combining Equation 3.21, Equation 3.23, Equation 3.26, and taking the curl

$$\frac{\partial \mathbf{B}}{\partial t} + \nabla \cdot (\mathbf{U}\mathbf{B}) - \nabla \cdot (\phi_{\mathbf{B}}\mathbf{U}) - \nabla \cdot (\Gamma_{\mathbf{B}}\mathbf{B}) = 0$$
(3.27)

Boundary conditions

- inlet is specified the inlet condition with fixed velocity U = (1, 0, 0) m/s;
- outlet is specified as the outlet with with fixed pressure p = 0 Pa;
- upperWall is specified as a wall where $\mathbf{B} = (0, 20, 0) \mathrm{T}$.
- lowerWall is specified as a wall where $\mathbf{B} = (0, 20, 0) \mathrm{T}$.
- front and back boundaries are specified as empty.

Initial conditions U = 0 m/s, p = 100 Pa, B = (0, 20, 0) T.

Transport properties

- Kinematic viscosity $\nu = 1 \text{ Pas}$
- Density $\rho = 1 \text{ kg m/s}$
- Electrical conductivity $\sigma = 1 \ (\Omega \, \text{m})^{-1}$
- Permeability $\mu = 1 \text{ H/m}$

Solver name mhdFoam: an incompressible laminar magneto-hydrodynamics code.

Case name hartmann case located in the \$FOAM_TUTORIALS/mhdFoam directory.

3.5.2 Mesh generation

The geometry is simply modelled with 100 cells in the x-direction and 40 cells in the y-direction; the set of vertices and blocks are given in the mesh description file below:

```
2
                                        OpenFOAM: The Open Source CFD Toolbox
                    F ield
3
                    O peration
                                        Version:
                                                    2.3.1
4
                    A nd
                                        Web:
                                                    www.OpenFOAM.org
5
                    M anipulation
6
    FoamFile
                       2.0;
10
         version
                       ascii;
         format
                       dictionary;
blockMeshDict;
12
         class
13
         object
14
15
16
    convertToMeters 1;
17
18
    vertices
19
20
            -1 \ 0)
21
22
23
24
25
26
27
            1 0.1)
28
29
    );
30
    blocks
31
32
         hex (0 1 2 3 4 5 6 7) (100 40 1) simpleGrading (1 1 1)
33
34
35
    edges
```

```
();
37
38
39
     boundary
40
41
          inlet
43
               type patch;
45
46
                     (0 4 7 3)
49
          outlet
50
51
               type patch;
52
53
               faces
54
                     (2651)
55
56
57
          <u>lowerWall</u>
58
59
               type patch;
60
61
               faces
62
                     (1540)
63
64
65
          upperWall
66
67
               type patch;
68
69
70
                     (3762)
          frontAndBack
                type empty;
76
               faces
                     (0 3 2 1)
(4 5 6 7)
81
     );
83
84
     mergePatchPairs
85
86
87
88
```

3.5.3 Running the case

The user can run the case and view results in dxFoam. It is also useful at this stage to run the Ucomponents utility to convert the U vector field into individual scalar components. MHD flow is governed by, amongst other things, the Hartmann number which is a measure of the ratio of electromagnetic body force to viscous force

$$M = BL\sqrt{\frac{\sigma}{\rho\nu}} \tag{3.28}$$

where L is the characteristic length scale. In this case with $B_y = 20$ T, M = 20 and the electromagnetic body forces dominate the viscous forces. Consequently with the flow fairly steady at t = 2 s the velocity profile is almost planar, viewed at a cross section midway along the domain x = 10 m. The user can plot a graph of the profile of U_x in dxFoam. Now the user should reduce the magnetic flux density **B** to 1 Tand re-run the code and Ucomponents. In this case, M = 1 and the electromagnetic body forces no longer dominate.

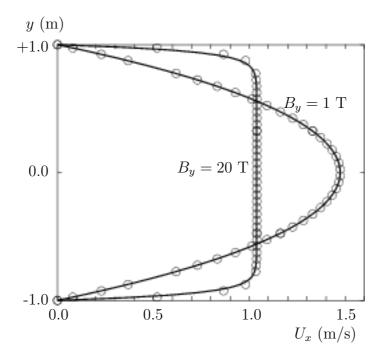


Figure 3.13: Velocity profile in the Hartmann problem for $B_y=1~\mathrm{T}$ and $B_y=20~\mathrm{T}$.

The velocity profile consequently takes on the parabolic form, characteristic of Poiseuille flow as shown in Figure 3.13. To validate the code the analytical solution for the velocity profile U_x is superimposed in Figure 3.13, given by:

$$\frac{U_x(y)}{U_x(0)} = \frac{\cosh M - \cosh M(y/L)}{\cosh M - 1} \tag{3.29}$$

where the characteristic length L is half the width of the domain, $i.e.\ 1$ m.

Index

Symbols Numbers A B C D E F G H I J K L M N O P Q R S T U V W X Z

Symbols	adjointShapeOptimizationFoam solver, U-86
*	${\tt adjustableRunTime}$
tensor member function, P-23	keyword entry, U-62, U-116
+	adjustTimeStep keyword, U-61, U-117
tensor member function, P-23	agglomerator keyword, U-128
-	algorithms tools, $U-99$
tensor member function, P-23	alphaContactAngle
/	boundary condition, U-59
tensor member function, P-23	analytical solution, P-43
/**/	Animations window panel, U-174
C++ syntax, U-79	anisotropicFilter model, U-104
//	Annotation window panel, U-25, U-174
C++ syntax, U-79	ansysToFoam utility, U-92
OpenFOAM file syntax, U-108	APIfunctions model, U-103
# include	applications, U-69
C++ syntax, U-72, U-79	Apply button, U-170, U-174
&	applyBoundaryLayer utility, U-91
tensor member function, P-23	applyWallFunctionBoundaryConditions utility,
&&	U-91
tensor member function, P-23	arbitrarily unstructured, P-29
^	arc
tensor member function, P-23	keyword entry, U-145
<pre><lesmodel>Coeffs keyword, U-192</lesmodel></pre>	arc keyword, U-144
<pre><rasmodel>Coeffs keyword, U-192</rasmodel></pre>	As keyword, U-190
<pre><delta>Coeffs keyword, U-192</delta></pre>	ascii
0.000000e + 00 directory, U-108	keyword entry, U-116
1-dimensional mesh, U-135	attachMesh utility, U-93
1D mesh, U-135	Auto Accept button, U-174
2-dimensional mesh, U-135	autoMesh
2D mesh, U-135	library, U-100
Name la crea	autoPatch utility, U-93
Numbers	autoRefineMesh utility, U-94
0 directory, U-108	axes
Δ	right-handed, U-143
access functions, P-21	right-handed rectangular Cartesian, P-13,
addLayersControls keyword, U-151	U-18
adiabaticFlameT utility, U-98	axi-symmetric cases, U-140, U-149
adiabaticPerfectFluid model, U-102, U-187	axi-symmetric cases, U-140, U-149 axi-symmetric mesh, U-135
adiabatici cirecti idid model, U-102, U-107	ani-symmetric mesii, 0-133

P-74 Index

background process, U-25, U-82 backward keyword entry, U-124 Backward differencing, P-37 barotropicCompressibilityModels library, U-102 basicMultiComponentMixture model, U-102, U-188 basicSolidThermo library, U-103 basicThermophysicalModels library, U-101 binary keyword entry, U-116 BirdCarreau model, U-105 blended differencing, P-36 block expansion ratio, U-145 block keyword, U-144 blocking keyword entry, U-81 blockMesh olver, P-45 blockMesh value, U-145 blockMesh solver, P-45 blockMesh solver, P-45 blockMesh bolved, U-18, U-20, U-36, U-49, U-141 blockMesh blockMesh block dictionary, U-18, U-20, U-36, U-49, U-141 blockMesh voltes, U-142 boundaryField keyword, U-21, U-112
backward keyword entry, U-124 Backward differencing, P-37 barotropicCompressibilityModels library, U-102 basicMultiComponentMixture model, U-102, U-188 basicSolidThermo library, U-103 basicThermophysicalModels library, U-101 binary keyword entry, U-116 BirdCarreau model, U-105 blended differencing, P-36 block expansion ratio, U-145 blockMesh library, U-100 blockMesh library, U-100 blockMesh library, U-100 blockMesh library, U-100 blockMesh solver, P-45 blockMesh solver, P-45 blockMesh executable vertex numbering, U-18, U-20, U-36, U-49, U-141, boundaryField keyword, U-21, U-112 outlet, P-69 outletl, P-69 outletlnlet, U-142 partialSlip, U-142 partialSlip, U-142 partialSlip, U-142 partialSlip, U-142 partialSlip, U-142 pressureDirectedInletVelocity, U-142 pressureOutlet, P-63 pressureTransmissive, U-142 processor, U-140 setup, U-20 setup, U-20 setup, U-20 setup, U-142 supersonicFreeStream, U-142 symmetryPlane, P-63, U-140 totalPressure, U-142 turbulentlnlet, U-142 wall, U-40 wall, U-40 wall, U-40 wedge, U-135, U-140, U-149 zeroGradient, U-141 boundary conditions, P-41 blockMesh wall, P-42 Neumann, P-41 no-slip impermeable wall, P-42 blockMeshDict symmetry plane, P-42
backward keyword entry, U-124 Backward differencing, P-37 barotropicCompressibilityModels library, U-102 basicMultiComponentMixture model, U-108 basicSolidThermo library, U-103 basicThermophysicalModels library, U-101 binary keyword entry, U-101 binary keyword entry, U-116 BirdCarreau model, U-105 blended differencing, P-36 block expansion ratio, U-145 block keyword, U-144 blocking keyword entry, U-81 blockMesh library, U-100 blockMesh library, U-100 blockMesh solver, P-45 blockMesh solver, P-45 blockMesh suitlity, U-37, U-92, U-141 blockMesh executable vertex numbering, U-18, U-20, U-36, U-49, U-141, boundaryField keyword, U-21, U-112
keyword entry, U-124 Backward differencing, P-37 barotropicCompressibilityModels library, U-102 basicMultiComponentMixture U-188 basicSolidThermo library, U-103 basicThermophysicalModels library, U-101 binary keyword entry, U-116 BirdCarreau model, U-105 blended differencing, P-36 block expansion ratio, U-145 block keyword, U-144 blocking keyword entry, U-81 blockMesh library, U-100 blockMesh solver, P-45 blockMesh solver, P-45 blockMesh executable vertex numbering, U-18, U-20, U-36, U-49, U-141, boundaryField keyword, U-21, U-112 partialSlip, U-139 patch, U-139 pressureDirectedInletVelocity, U-142 pressureDirectedInletVelocity, U-142 pressurePiractedInletVelocity, U-142 pressurePiractedInletVelocity, U-142 pressurePiractedInletVelocity, U-142 pressureDirectedInletVelocity, U-142 pressureDirectedInletVelocity pressureDirectedInletVelocity pressureDirectedInletVelocity pressureDirectedInetVelocity pressureDirectedInletVelocity pressureTransissive, U-142 porcessor, U-140 total PessureTransissive, U-142 porcessor, U-140 total PessureTransinistive, U-142
Backward differencing, P-37 barotropicCompressibilityModels library, U-102 basicMultiComponentMixture model, U-102, pressureOutlet, P-63 pressureTransmissive, U-142 basicSolidThermo library, U-103 basicThermophysicalModels library, U-101 binary keyword entry, U-116 BirdCarreau model, U-105 blended differencing, P-36 block expansion ratio, U-145 block keyword, U-144 blocking keyword entry, U-81 blockMesh solver, P-45 blockMesh solver, P-45 blockMesh wall, U-37, U-92, U-141 blockMesh executable vertex numbering, U-18, U-20, U-36, U-49, U-141, boundaryField keyword, U-21, U-112
barotropicCompressibilityModels library, U-102 pressureInletVelocity, U-142 pressureOutlet, P-63 pressureTransmissive, U-142 processor, U-140
basicMultiComponentMixture model, U-102, pressureOutlet, P-63 U-188 basicSolidThermo library, U-103 basicThermophysicalModels library, U-101 binary keyword entry, U-116 BirdCarreau model, U-105 blended differencing, P-36 block expansion ratio, U-145 block keyword, U-144 blocking keyword entry, U-81 blockMesh library, U-100 blockMesh solver, P-45 blockMesh solver, P-45 blockMesh executable vertex numbering, U-145 blockMesh Dict dictionary, U-18, U-20, U-36, U-49, U-141, boundaryField keyword, U-21, U-112
basicSolidThermo processor, U-140 basicThermophysicalModels slip, U-101 binary, U-101 supersonicFreeStream, U-142 binary surfaceNormalFixedValue, U-142 binary wall, U-40 expansion ratio, U-105 block wall, U-40 expansion ratio, U-145 block keyword, U-144 wedge, U-135, U-140, U-149 blocking zeroGradient, U-141 blocking zeroGradient, U-141 blockMesh Dirichlet, P-41 blockMesh solver, P-45 Neumann, P-41 blockMesh utility, U-37, U-92, U-141 blockMesh executable outlet, P-42 vertex numbering, U-145 blockMeshDict dictionary, U-18, U-20, U-36, U-49, U-141, boundaryField keyword, U-21, U-112
basicSolidThermo library, U-103 basicThermophysicalModels library, U-101 supersonicFreeStream, U-142 supersonicFreeStream, U-142 supersonicFreeStream, U-142 supersonicFreeStream, U-142 supersonicFreeStream, U-142 supersonicFreeStream, U-142 binary surfaceNormalFixedValue, U-142 symmetryPlane, P-63, U-140 totalPressure, U-142 blended differencing, P-36 turbulentInlet, U-142 block expansion ratio, U-145 block keyword, U-144 block keyword, U-144 blocking zeroGradient, U-141 keyword entry, U-81 blockMesh Dirichlet, P-41 library, U-100 blockMesh solver, P-45 Neumann, P-41 blockMesh utility, U-37, U-92, U-141 blockMesh executable vertex numbering, U-145 blockMeshDict dictionary, U-18, U-20, U-36, U-49, U-141, boundaryField keyword, U-21, U-112
library, U-103 basicThermophysicalModels library, U-101 supersonicFreeStream, U-142 supersonicFreeSt
basicThermophysicalModels library, U-101 supersonicFreeStream, U-142 supersonicFreeStr
library, U-101 supersonicFreeStream, U-142 binary suyword entry, U-116 symmetryPlane, P-63, U-140 birdCarreau model, U-105 birdCarreau model, U-104 birdCarreau model, U-105 birdCarreau model, U-142 birdCarreau model, U-105 birdCarreau model, U-142 birdCarreau model, U-145 birdCarreau model, U-145 birdCarreau model, U-145 birdCarreau model, U-145 birdCarreau model, U-141 birdCarreau model, U-141 birdCarreau model, U-141 birdCarreau model, U-142 birdCarreau model, U-141 birdCarreau model, U-142 birdCarreau model, U-142 birdCarreau model, U-143 birdCarreau model, U-144 birdCarreau model, U-142 birdCarreau model, U-149 birdCarreau model, U-14
binary keyword entry, U-116 BirdCarreau model, U-105 blended differencing, P-36 block expansion ratio, U-145 block keyword, U-144 blocking keyword entry, U-81 blockMesh library, U-100 blockMesh solver, P-45 blockMesh executable vertex numbering, U-145 blockMesh blockMesh blockMesh blockMesh vertex numbering, U-145 blockMesh U-146 blockMesh U-147 blockMesh U-148 blockMesh executable vertex numbering, U-145 blockMesh U-141 blockMesh U-141 blockMesh vertex numbering, U-145 blockMesh U-141 blockMesh U-141 blockMesh U-141 blockMesh vertex numbering, U-145 blockMesh U-145 blockMesh U-141 blockMesh U-145 blockMesh U-141 blockMesh U-145 blockMesh U-141 blockMesh U-141 blockMesh U-141 blockMeshVict symmetry plane, P-42 dictionary, U-18, U-20, U-36, U-49, U-141, boundaryField keyword, U-21, U-112
keyword entry, U-116 BirdCarreau model, U-105 blended differencing, P-36 block expansion ratio, U-145 block keyword, U-144 blocking keyword entry, U-81 blockMesh library, U-100 blockMesh solver, P-45 blockMesh executable vertex numbering, U-145 blockMeshDict dictionary, U-18, U-20, U-36, U-49, U-141, boundaryField keyword, U-21, U-112
BirdCarreau model, U-105 blended differencing, P-36 block expansion ratio, U-145 block keyword, U-144 block keyword entry, U-81 blockMesh library, U-100 blockMesh solver, P-45 blockMesh executable vertex numbering, U-145 blockMeshDict dictionary, U-18, U-20, U-36, U-49, U-141, boundaryField keyword, U-21, U-112 blockMesh cutlity, U-21, U-112 blockMesh cutlity, U-36, U-49, U-141, boundaryField keyword, U-21, U-112
blended differencing, P-36 block expansion ratio, U-145 block keyword, U-144 block keyword entry, U-81 blockMesh library, U-100 blockMesh solver, P-45 blockMesh utility, U-37, U-92, U-141 blockMesh executable vertex numbering, U-145 blockMeshDict dictionary, U-18, U-20, U-36, U-49, U-141, boundaryField keyword, U-21, U-112
block expansion ratio, U-145 expansion ratio, U-145 block keyword, U-144 blocking keyword entry, U-81 blockMesh library, U-100 blockMesh solver, P-45 blockMesh utility, U-37, U-92, U-141 blockMesh executable vertex numbering, U-145 blockMeshDict dictionary, U-18, U-20, U-36, U-49, U-141, boundaryField keyword, U-21, U-112
expansion ratio, U-145 block keyword, U-144 blocking keyword entry, U-81 blockMesh library, U-100 blockMesh solver, P-45 blockMesh utility, U-37, U-92, U-141 blockMesh executable vertex numbering, U-145 blockMeshDict dictionary, U-18, U-20, U-36, U-49, U-141, boundaryField keyword, U-21, U-112
block keyword, U-144 blocking keyword entry, U-81 blockMesh library, U-100 blockMesh solver, P-45 blockMesh utility, U-37, U-92, U-141 blockMesh executable vertex numbering, U-145 blockMeshDict dictionary, U-18, U-20, U-36, U-49, U-141, boundaryField keyword, U-21, U-112
blocking zeroGradient, U-141 keyword entry, U-81 boundary conditions, P-41 blockMesh Dirichlet, P-41 library, U-100 inlet, P-42 blockMesh solver, P-45 Neumann, P-41 blockMesh utility, U-37, U-92, U-141 no-slip impermeable wall, P-42 blockMesh executable outlet, P-42 vertex numbering, U-145 physical, P-42 blockMeshDict symmetry plane, P-42 dictionary, U-18, U-20, U-36, U-49, U-141, boundaryField keyword, U-21, U-112
keyword entry, U-81 blockMesh library, U-100 blockMesh solver, P-45 blockMesh utility, U-37, U-92, U-141 blockMesh executable vertex numbering, U-145 blockMeshDict dictionary, U-18, U-20, U-36, U-49, U-141, boundaryField keyword, U-21, U-112
blockMesh Dirichlet, P-41 library, U-100 inlet, P-42 blockMesh solver, P-45 Neumann, P-41 blockMesh utility, U-37, U-92, U-141 no-slip impermeable wall, P-42 blockMesh executable outlet, P-42 vertex numbering, U-145 physical, P-42 blockMeshDict symmetry plane, P-42 dictionary, U-18, U-20, U-36, U-49, U-141, boundaryField keyword, U-21, U-112
library, U-100 inlet, P-42 blockMesh solver, P-45 Neumann, P-41 blockMesh utility, U-37, U-92, U-141 no-slip impermeable wall, P-42 blockMesh executable outlet, P-42 vertex numbering, U-145 physical, P-42 blockMeshDict symmetry plane, P-42 dictionary, U-18, U-20, U-36, U-49, U-141, boundaryField keyword, U-21, U-112
blockMesh solver, P-45 blockMesh utility, U-37, U-92, U-141 blockMesh executable vertex numbering, U-145 blockMeshDict dictionary, U-18, U-20, U-36, U-49, U-141, boundaryField keyword, U-21, U-112
blockMesh utility, U-37, U-92, U-141 no-slip impermeable wall, P-42 blockMesh executable outlet, P-42 vertex numbering, U-145 physical, P-42 blockMeshDict symmetry plane, P-42 dictionary, U-18, U-20, U-36, U-49, U-141, boundaryField keyword, U-21, U-112
blockMesh executable outlet, P-42 vertex numbering, U-145 physical, P-42 blockMeshDict symmetry plane, P-42 dictionary, U-18, U-20, U-36, U-49, U-141, boundaryField keyword, U-21, U-112
vertex numbering, U-145 physical, P-42 blockMeshDict symmetry plane, P-42 dictionary, U-18, U-20, U-36, U-49, U-141, boundaryField keyword, U-21, U-112
blockMeshDict symmetry plane, P-42 dictionary, U-18, U-20, U-36, U-49, U-141, boundaryField keyword, U-21, U-112
dictionary, U-18, U-20, U-36, U-49, U-141, boundaryField keyword, U-21, U-112
U-100 DoundaryFoam Solver, U-00
blocks keyword, U-20, U-31, U-145 bounded
boundaries, U-135 keyword entry, U-122, U-123
boundary, U-135 boxToCell keyword, U-60
boundary boxTurb utility, U-91
dictionary, U-134, U-141 breaking of a dam, U-56
boundary keyword, U-146 buoyantBoussinesqPimpleFoam solver, U-89
boundary condition buoyantBoussinesqSimpleFoam solver, U-89
alphaContactAngle, U- 59 buoyantPimpleFoam solver, U- 89
buoyantPressure, U-142 buoyantPressure
calculated, U-141 boundary condition, U-142
cyclic, U-140, U-147 buoyantSimpleFoam solver, U-89
directionMixed, U-141 button
empty, P-63, P-69, U-18, U-135, U-140 Apply, U-170, U-174
fixedGradient, U-141 Auto Accept, U-174
fixedValue, U-141 Choose Preset, U-172
fluxCorrectedVelocity, U-142 Delete, U-170
inlet, P-69 Edit Color Map, U-172
inletOutlet, U-142 Enable Line Series, U-35

Orientation Axes, U-25, U-174	chemistryModel
Refresh Times, U-25	library, U-103
Rescale to Data Range, U-25	chemistryModel model, U-103
Reset, U-170	chemistrySolver model, U-103
Set Ambient Color, U-173	chemkinToFoam utility, U-98
Update GUI, U-171	Choose Preset button, U-172
Use Parallel Projection, U-25	chtMultiRegionSimpleFoam solver, U-89
Use parallel projection, U-173	chtMultiRegionFoam solver, U-89
\mathbf{C}	Chung library, U-102
C++ syntax	class
/**/, U-79	cell, P-29
//, U-79	dimensionSet, P-24, P-30, P-31
# include, U-72, U-79	
cacheAgglomeration keyword, U-128	face, P-29
calculated	finiteVolumeCalculus, P-34
boundary condition, U-141	finiteVolumeMethod, P-34
cAlpha keyword, U-63	fvMesh, P-29
cases, U-107	fvSchemes, P-36
castellatedMesh keyword, U-151	fvc, P-34
castellatedMeshControls	fvm, P-34
dictionary, U-153-U-155	pointField, P-29
castellatedMeshControls keyword, U-151	polyBoundaryMesh, P-29
cavitatingDyMFoam solver, U-87	polyMesh, P-29, U-131, U-133
cavitatingFoam solver, U-87	polyPatchList, P-29
cavity flow, U-17	polyPatch, P-29
ccm26ToFoam utility, U-92	scalarField, P-27
CEI_ARCH	scalar, P-22
environment variable, U-179	slice, P-29
CEI_HOME	symmTensorField, P-27
environment variable, U-179	symmTensorThirdField, P-27
cell	tensorField, P-27
expansion ratio, U-145	tensorThirdField, P-27
cell class, P-29	tensor, P-22
cell	vectorField, P-27
keyword entry, U-181	vector, $P-22$, $U-111$
cellLimited	word, P-24, P-29
keyword entry, U-122	class keyword, U-109
cellPoint	clockTime
keyword entry, U-181	keyword entry, U-116
cellPointFace	cloud keyword, U-182
keyword entry, U-181	cloudFunctionObjects
cells	library, U-100
dictionary, U-141	cmptAv
central differencing, P-36	tensor member function, P-23
cfdTools tools, U-99	Co utility, U-95
cfx4ToFoam utility, U-92, U-159	coalChemistryFoam solver, U-90
changeDictionary utility, U-91	coalCombustion
Charts window panel, U-174	library, U-100
checkMesh utility, U-93, U-161	cofactors
chemFoam solver II-89	tensor member function P-23

P-76 Index

coldEngineFoam solver, U-89	$create {\sf External Coupled Patch Geometry} \qquad utility,$
collapseEdges utility, U-94	U-91
Color By menu, U-173	createBaffles utility, U-93
Color Legend window, U-27	createPatch utility, U-93
Color Legend window panel, U-172	createTurbulenceFields utility, U-96
Color Scale window panel, U-172	cross product, see tensor, vector cross product
Colors window panel, U-174	CrossPowerLaw
compressibleInterDyMFoam solver, U-88	keyword entry, U-60
compressibleInterFoam solver, U-88	CrossPowerLaw model, U-105
compressibleMultiphaseInterFoam solver, U-88	cubeRootVolDelta model, U-104
combinePatchFaces utility, U-94	cubicCorrected
comments, U-79	keyword entry, U-124
commsType keyword, U-81	cubicCorrection
compressed	keyword entry, U-121
keyword entry, U-116	curl, P-35
compressibleLESModels	curl
library, U-105	fvc member function, P-35
compressibleRASModels	Current Time Controls menu, U-25, U-171
library, U-104	curve keyword, U-182
constant directory, U-107, U-187	Cv keyword, U-190
constant model, U-102	cyclic
constTransport model, U-103, U-188	boundary condition, U-140, U-147
containers tools, U-99	cyclic
continuum	keyword entry, U-140
	cylinder
mechanics, P-13	flow around a, P-43
control	
control of time II 115	D
of time, U-115	D d2dt2
of time, U-115 controlDict	d2dt2
of time, U-115 $ {\it controlDict} \\ {\it dictionary, P-65, U-22, U-31, U-42, U-51,} $	d2dt2 fvc member function, P-35
of time, U-115 $ \begin{array}{c} \text{controlDict} \\ \text{dictionary, P-65, U-22, U-31, U-42, U-51,} \\ \text{U-62, U-107, U-166} \end{array} $	d2dt2
of time, U-115 $ \begin{array}{c} \text{controlDict} \\ \text{dictionary, P-65, U-22, U-31, U-42, U-51,} \\ \text{U-62, U-107, U-166} \\ \text{controlDict file, P-48} \end{array} $	d2dt2 fvc member function, P-35 fvm member function, P-35 dam
of time, U-115 $ \begin{array}{c} \text{controlDict} \\ \text{dictionary, P-65, U-22, U-31, U-42, U-51,} \\ \text{U-62, U-107, U-166} \\ \text{controlDict file, P-48} \\ \text{convection, } see \text{ divergence, P-36} \end{array} $	d2dt2 fvc member function, P-35 fvm member function, P-35
of time, U-115 $ \begin{array}{c} \text{controlDict} \\ \text{dictionary, P-65, U-22, U-31, U-42, U-51,} \\ \text{U-62, U-107, U-166} \\ \text{controlDict file, P-48} \\ \text{convection, see divergence, P-36} \\ \text{convergence, U-39} \end{array} $	d2dt2 fvc member function, P-35 fvm member function, P-35 dam breaking of a, U-56
of time, U-115 controlDict dictionary, P-65, U-22, U-31, U-42, U-51,	d2dt2 fvc member function, P-35 fvm member function, P-35 dam breaking of a, U-56 datToFoam utility, U-92
of time, U-115 $ \begin{array}{c} \text{controlDict} \\ \text{dictionary, P-65, U-22, U-31, U-42, U-51,} \\ \text{U-62, U-107, U-166} \\ \text{controlDict file, P-48} \\ \text{convection, } see \text{ divergence, P-36} \\ \text{convergence, U-39} \\ \text{conversion} \\ \text{library, U-101} \end{array} $	d2dt2 fvc member function, P-35 fvm member function, P-35 dam breaking of a, U-56 datToFoam utility, U-92 db tools, U-99
of time, U-115 controlDict dictionary, P-65, U-22, U-31, U-42, U-51, U-62, U-107, U-166 controlDict file, P-48 convection, see divergence, P-36 convergence, U-39 conversion library, U-101 convertToMeters keyword, U-143, U-144	d2dt2 fvc member function, P-35 fvm member function, P-35 dam breaking of a, U-56 datToFoam utility, U-92 db tools, U-99 ddt
of time, U-115 controlDict dictionary, P-65, U-22, U-31, U-42, U-51,	d2dt2 fvc member function, P-35 fvm member function, P-35 dam breaking of a, U-56 datToFoam utility, U-92 db tools, U-99 ddt fvc member function, P-35
of time, U-115 controlDict dictionary, P-65, U-22, U-31, U-42, U-51, U-62, U-107, U-166 controlDict file, P-48 convection, see divergence, P-36 convergence, U-39 conversion library, U-101 convertToMeters keyword, U-143, U-144 coordinate system, P-13	d2dt2 fvc member function, P-35 fvm member function, P-35 dam breaking of a, U-56 datToFoam utility, U-92 db tools, U-99 ddt fvc member function, P-35 fvm member function, P-35
of time, U-115 controlDict dictionary, P-65, U-22, U-31, U-42, U-51,	fvc member function, P-35 fvm member function, P-35 dam breaking of a, U-56 datToFoam utility, U-92 db tools, U-99 ddt fvc member function, P-35 fvm member function, P-35 DeardorffDiffStress model, U-105 debug keyword, U-151 decompose model, U-101
of time, U-115 controlDict dictionary, P-65, U-22, U-31, U-42, U-51,	fvc member function, P-35 fvm member function, P-35 dam breaking of a, U-56 datToFoam utility, U-92 db tools, U-99 ddt fvc member function, P-35 fvm member function, P-35 DeardorffDiffStress model, U-105 debug keyword, U-151 decompose model, U-101 decomposePar utility, U-82, U-83, U-98
of time, U-115 controlDict dictionary, P-65, U-22, U-31, U-42, U-51,	fvc member function, P-35 fvm member function, P-35 dam breaking of a, U-56 datToFoam utility, U-92 db tools, U-99 ddt fvc member function, P-35 fvm member function, P-35 DeardorffDiffStress model, U-105 debug keyword, U-151 decompose model, U-101 decomposePar utility, U-82, U-83, U-98 decomposeParDict
of time, U-115 controlDict dictionary, P-65, U-22, U-31, U-42, U-51,	fvc member function, P-35 fvm member function, P-35 dam breaking of a, U-56 datToFoam utility, U-92 db tools, U-99 ddt fvc member function, P-35 fvm member function, P-35 DeardorffDiffStress model, U-105 debug keyword, U-151 decompose model, U-101 decomposePar utility, U-82, U-83, U-98 decomposeParDict dictionary, U-82
of time, U-115 controlDict dictionary, P-65, U-22, U-31, U-42, U-51,	fvc member function, P-35 fvm member function, P-35 dam breaking of a, U-56 datToFoam utility, U-92 db tools, U-99 ddt fvc member function, P-35 fvm member function, P-35 DeardorffDiffStress model, U-105 debug keyword, U-151 decompose model, U-101 decomposePar utility, U-82, U-83, U-98 decomposeParDict dictionary, U-82 decomposition
of time, U-115 controlDict dictionary, P-65, U-22, U-31, U-42, U-51,	fvc member function, P-35 fvm member function, P-35 dam breaking of a, U-56 datToFoam utility, U-92 db tools, U-99 ddt fvc member function, P-35 fvm member function, P-35 DeardorffDiffStress model, U-105 debug keyword, U-151 decompose model, U-101 decomposePar utility, U-82, U-83, U-98 decomposeParDict dictionary, U-82 decomposition of field, U-82
of time, U-115 controlDict dictionary, P-65, U-22, U-31, U-42, U-51,	fvc member function, P-35 fvm member function, P-35 dam breaking of a, U-56 datToFoam utility, U-92 db tools, U-99 ddt fvc member function, P-35 fvm member function, P-35 DeardorffDiffStress model, U-105 debug keyword, U-151 decompose model, U-101 decomposePar utility, U-82, U-83, U-98 decomposeParDict dictionary, U-82 decomposition of field, U-82 of mesh, U-82
of time, U-115 controlDict dictionary, P-65, U-22, U-31, U-42, U-51,	fvc member function, P-35 fvm member function, P-35 dam breaking of a, U-56 datToFoam utility, U-92 db tools, U-99 ddt fvc member function, P-35 fvm member function, P-35 DeardorffDiffStress model, U-105 debug keyword, U-151 decompose model, U-101 decomposePar utility, U-82, U-83, U-98 decomposeParDict dictionary, U-82 decomposition of field, U-82 of mesh, U-82 decompositionMethods
of time, U-115 controlDict dictionary, P-65, U-22, U-31, U-42, U-51,	fvc member function, P-35 fvm member function, P-35 dam breaking of a, U-56 datToFoam utility, U-92 db tools, U-99 ddt fvc member function, P-35 fvm member function, P-35 DeardorffDiffStress model, U-105 debug keyword, U-151 decompose model, U-101 decomposePar utility, U-82, U-83, U-98 decomposeParDict dictionary, U-82 decomposition of field, U-82 of mesh, U-82 decompositionMethods library, U-101
of time, U-115 controlDict dictionary, P-65, U-22, U-31, U-42, U-51,	fvc member function, P-35 fvm member function, P-35 dam breaking of a, U-56 datToFoam utility, U-92 db tools, U-99 ddt fvc member function, P-35 fvm member function, P-35 DeardorffDiffStress model, U-105 debug keyword, U-151 decompose model, U-101 decomposePar utility, U-82, U-83, U-98 decomposeParDict dictionary, U-82 decomposition of field, U-82 of mesh, U-82 decompositionMethods

deformedGeom utility, U-93	van Leer, P-36
Delete button, U-170	DILU
delta keyword, U-84, U-192	keyword entry, U-127
deltaT keyword, U-116	dimension
dependencies, U-72	checking in OpenFOAM, P-24, U-111
dependency lists, U-72	dimensional units, U-111
det	dimensioned <type> template class, P-24</type>
tensor member function, P-23	dimensionedTypes tools, U-99
determinant, see tensor, determinant	dimensions keyword, U-21, U-112
dev	dimensionSet class, P-24, P-30, P-31
tensor member function, P-23	dimensionSet tools, U-99
diag	directionMixed
tensor member function, P-23	boundary condition, U-141
diagonal	directory
keyword entry, U-126, U-127	0.000000e+00, U-108
DIC	0, U-108
keyword entry, U-127	Make, U-73
DICGaussSeidel	constant, U-107, U-187
keyword entry, U-127	fluentInterface, U-176
dictionary	polyMesh, U-107, U-133
LESProperties, U-192	processorN, U-83
PISO, U-23	run, U-107
blockMeshDict, U-18, U-20, U-36, U-49,	system, P-48, U-107
U-141, U-150	tutorials, P-43, U-17
boundary, U-134, U-141	discretisation
castellatedMeshControls, U-153-U-155	equation, P-31
cells, U-141	Display window panel, U-24, U-25, U-170, U-171
controlDict, P-65, U-22, U-31, U-42, U-51,	
U-62, U-107, U-166	keyword entry, U-155, U-182
decomposeParDict, U-82	distributed model, U-101
faces, U-133, U-141	distributed keyword, U-84, U-85
fvSchemes, U-62, U-63, U-107, U-118	distributionModels
fvSolution, U-107, U-125	library, U-100
mechanicalProperties, U-51	div
neighbour, U-134	fvc member function, P-35
owner, U-133	fvm member function, P-35
points, U-133, U-141	divergence, P-35, P-37
thermalProperties, U-51	divSchemes keyword, U-118
thermophysicalProperties, U-187	dnsFoam solver, U-89
transportProperties, U-21, U-38, U-42	doLayers keyword, U-151
turbulenceProperties, U-41, U-61, U-192	double inner product, see tensor, double inner
differencing	product
Backward, P-37	DPMFoam solver, U-90
blended, P-36	dsmc
central, P-36	library, U-100
Euler implicit, P-37	dsmcFieldsCalc utility, U-96
Gamma, P-36	dsmcFoam solver, U-90
MINMOD, P-36	dsmcInitialise utility, U-91
SUPERBEE, P-36	dx
upwind, P-36	keyword entry, U-181
apwiiia, i oo	my word only, o tor

P-78 Index

dynamicFvMesh	WM_MPLIB, U-76
library, U-100	WM_OPTIONS, U-76
dynamicMesh	WM_PRECISION_OPTION, U-76
library, U-100	WM_PROJECT_DIR, U-76
dynLagrangian model, U-104	WM_PROJECT_INST_DIR, U-76
dynOneEqEddy model, U-105	WM_PROJECT_USER_DIR, U-76
TD	WM_PROJECT_VERSION, U-76
E	WM_PROJECT, U-76
eConstThermo model, U-102, U-187	wmake, U - 76
edgeGrading keyword, U-146	equationOfState keyword, U-189
edgeMesh	equilibriumCO utility, U-98
library, U-100	equilibriumFlameT utility, U-98
edges keyword, U-144	errorReduction keyword, U-159
Edit menu, U-173, U-174	Euler
Edit Color Map button, U-172	keyword entry, U-124
egrMixture model, U-102, U-188	Euler implicit
electrostaticFoam solver, U-90	differencing, P-37
empty	temporal discretisation, P-40
boundary condition, P-63, P-69, U-18,	examples
U-135, U-140	decompression of a tank, P-61
empty	flow around a cylinder, P-43
keyword entry, U-140	flow over backward step, P-50
Enable Line Series button, U-35	Hartmann problem, P-67
endTime keyword, U-22, U-115, U-116	supersonic flow over forward step, P-58
energy keyword, U-189	execFlowFunctionObjects utility, U-96
engine	expandDictionary utility, U-98
library, U-101	expansionRatio keyword, U-158
engineCompRatio utility, U-96	explicit
engineFoam solver, U-89	temporal discretisation, P-40
engineSwirl utility, U-91	extrude2DMesh utility, U-92
ensight74FoamExec utility, U-179	extrudeMesh utility, U-92
ENSIGHT7_INPUT	extrudeToRegionMesh utility, U-92
environment variable, U-179	extrade fortegrommesh domey, 8 02
ENSIGHT7_READER	${f F}$
environment variable, U-179	face class, P-29
ensightFoamReader utility, U-94	face keyword, U-182
enstrophy utility, U-95	faceAgglomerate utility, U-91
environment variable	faceAreaPair
CEI_ARCH, U-179	keyword entry, U-128
CEI_HOME, U-179	faceLimited
ENSIGHT7_INPUT, U-179	keyword entry, U-122
ENSIGHT7_READER, U-179	faces
FOAM_RUN, U-107	dictionary, U-133, U-141
WM_ARCH_OPTION, U-76	FDIC
WM_ARCH, U-76	keyword entry, U-127
WM_COMPILER_BIN, U-76	featureAngle keyword, U-158
WM_COMPILER_DIR, U-76	features keyword, U-153
WM_COMPILER_LIB, U-76	field
WM_COMPILER, U-76	U, U-23
WM_COMPILE_OPTION, U-76	p, U-23
WM_DIR, <u>U-76</u>	decomposition, U-82

FieldField <type> template class, P-30</type>	turbulent, U-17
fieldFunctionObjects	flow around a cylinder, P-43
library, U-100	flow over backward step, P-50
fields, P-27	flowType utility, U-95
mapping, U-166	fluent3DMeshToFoam utility, U-92
fields tools, U-99	fluentInterface directory, U-176
fields keyword, U-181	fluentMeshToFoam utility, U-92, U-159
Field <type> template class, P-27</type>	fluxCorrectedVelocity
fieldValues keyword, U-60	boundary condition, U-142
file	fluxRequired keyword, U-118
Make/files, U-75	OpenFOAM
controlDict, P-48	cases, U-107
files, U-73	FOAM_RUN
g, U-61	environment variable, U-107
options, U-73	foamCalc utility, U-33, U-96
snappyHexMeshDict, U-151	foamCalcFunctions
transportProperties, U-60	library, U-100
file format, U-108	foamCorrectVrt script/alias, U-164
fileFormats	foamDataToFluent utility, U-94, U-176
library, U-101	foamDebugSwitches utility, U-98
fileModificationChecking keyword, U-81	FoamFile keyword, U-109
fileModificationSkew keyword, U-81	foamFile
files file, U-73	keyword entry, U-181
filteredLinear2	foamFormatConvert utility, U-98
keyword entry, U-121	foamHelp utility, U-98
finalLayerThickness keyword, U-158	foamInfoExec utility, U-98
financialFoam solver, U-91	foamJob script/alias, U-184
finite volume	foamListTimes utility, U-96
discretisation, P-25	foamLog script/alias, U-184
mesh, P-29	foamMeshToFluent utility, U-92, U-176
finiteVolume	foamToEnsight utility, U-94
library, U-99	foamToEnsightParts utility, U-94
finiteVolume tools, U-99	foamToGMV utility, U-94
finiteVolumeCalculus class, P-34	foamToStarMesh utility, $U-92$
finiteVolumeMethod class, P-34	foamToSurface utility, U-92
fireFoam solver, U-89	foamToTecplot360 utility, U-95
firstTime keyword, U-115	foamToVTK utility, U-95
fixed	foamUpgradeCyclics utility, U-91
keyword entry, U-116	foamUpgradeFvSolution utility, $U-91$
fixedGradient	$foamy Hex Mesh Background Mesh \ utility, \ U\text{-}92$
boundary condition, U-141	foamyHexMeshSurfaceSimplify utility, U-92
fixedValue	foamyHexMesh utility, U-92
boundary condition, U-141	foamyQuadMesh utility, U-92
flattenMesh utility, U-93	forces
floatTransfer keyword, U-81	library, U-100
flow	foreground
free surface, U-56	process, U-25
laminar, U-17	format keyword, U-109
steady, turbulent, P-50	fourth
supersonic, P-58	keyword entry, U-122, U-123

P-80 Index

f + : l	G
functions keyword, U-117	GaussSeidel
fvc class, P-34 fvc member function	keyword entry, U-127
	General window panel, U-173, U-174
curl, P-35	general
d2dt2, P-35	keyword entry, U-116
ddt, P-35	genericFvPatchField
div, P-35	library, U-101
gGrad, P-35 grad, P-35	geometric-algebraic multi-grid, U-127
laplacian, P-35	GeometricBoundaryField template class, P-30
· /	geometricField <type> template class, P-30</type>
lsGrad, P-35	geometry keyword, U-151
snGrad, P-35	gGrad
snGradCorrection, P-35	fvc member function, P-35
${ t sqrGradGrad}, { t P-35}$ ${ t fvDOM}$	global tools, U-99
library, U-102	gmshToFoam utility, U-92
• /	gnuplot
FVFunctionObjects	keyword entry, U-117, U-181
library, U-100	grad
fvm class, P-34 fvm member function	fvc member function, P-35
	(Grad Grad) squared, P-35
d2dt2, P-35	gradient, P-35, P-38
ddt, P-35	Gauss scheme, P-38
div, P-35	Gauss's theorem, U-52
laplacian, P-35	least square fit, U-52
Su, P-35	least squares method, P-38, U-52
SuSp, P-35	surface normal, P-38
fvMatrices tools, U-99	,
fvMatrix template class, P-34 fvMesh class, P-29	gradSchemes keyword, U-118
fvMesh tools, U-99	graph tools, U-99
fvMotionSolvers	graphFormat keyword, U-117
library, U-100	GuldersEGRLaminarFlameSpeed model, U-102
fvSchemes	GuldersLaminarFlameSpeed model, U-102
dictionary, U-62, U-63, U-107, U-118	Н
fvSchemes class, P-36	
fvSchemes	hConstThermo model, U-102, U-188
menu entry, U-52	heheupsiReactionThermo model, U-101, U-188
fvSolution	Help menu, U-173
dictionary, U-107, U-125	hePsiThermo model, U-101, U-188
dictionary, 0 101, 0 120	heRhoThermo model, U-101, U-188
\mathbf{G}	HerschelBulkley model, U-105
g file, U-61	hExponentialThermo
gambitToFoam utility, U-92, U-159	library, U-103
GAMG	Hf keyword, U-190
keyword entry, U-53, U-126, U-127	hierarchical
Gamma	keyword entry, U-83, U-84
keyword entry, U-121	highCpCoeffs keyword, U-190
Gamma differencing, P-36	homogenousDynOneEqEddy $model, U-105$
Gauss	homogenous DynSmagorinsky $model, U-104$
keyword entry, U-122	homogeneousMixture model, U-101, U-188
Gauss's theorem, P-34	hPolynomialThermo model, U-102, U-188

I	inv
I	tensor member function, P-23
tensor member function, P-23	iterations
icoFoam solver, U-17, U-21, U-22, U-25, U-86	maximum, U-127
icoPolynomial model, U-102, U-187	
icoUncoupledKinematicParcelDyMFoam solver,	${f J}$
U-90	janafThermo model, U-103, U-188
icoUncoupledKinematicParcelFoam solver, U-90	jobControl
ideasToFoam utility, U-159	library, U-100
ideasUnvToFoam utility, U-92	jplot
identities, see tensor, identities	keyword entry, U-117, U-181
identity, see tensor, identity	TZ
incompressibleLESModels	K
library, U-104	kEpsilon model, U-103, U-104
incompressiblePerfectGas model, U-102, U-187	keyword
incompressible RAS Models	As, U-190
library, U-103	Cp, U-190
incompressibleTransportModels	Cv, U-190
library, P-53, U-105	FoamFile, U-109
incompressibleTurbulenceModels	Hf, U-190
library, P-53	LESModel, U-192
index	Pr, U-190
notation, P-14, P-15	RASModel, U-192
Information window panel, U-170	Tcommon, U-190
inhomogeneousMixture model, U-101, U-188	Thigh, U-190
inlet	Tlow, U-190
boundary condition, P-69	Ts, U-190
inletOutlet	addLayersControls, U-151
	adjustTimeStep, U-61, U-117
boundary condition, U-142 inner product, see tensor, inner product	agglomerator, U-128
	arc, U-144
inotify	blocks, U-20, U-31, U-145
keyword entry, U-81	block, U-144
inotifyMaster	boundaryField, U-21, U-112
keyword entry, U-81 inside	boundary, U-146
	boxToCell, U-60
keyword entry, U-155	cAlpha, U-63
insideCells utility, U-93	cacheAgglomeration, U-128
interPhaseChangeDyMFoam solver, U-88	castellatedMeshControls, U-151
interPhaseChangeFoam solver, U-88	castellatedMesh, U-151
interDyMFoam solver, U-88	class, U-109
interfaceProperties	cloud, U-182
library, U-105	commsType, U-81
interfaceProperties model, U-105	convertToMeters, U-143, U-144
interFoam solver, U-88	curve, U-182
interMixingFoam solver, U-88	debug, U-151
internalField keyword, U-21, U-112	defaultFieldValues, U-60
interpolation tools, U-99	deltaT, U-116
interpolationScheme keyword, U-181	delta, U-84, U-192
interpolations tools, U-99	dimensions, U-21, U-112
interpolationSchemes keyword, U-118	distributed, $U-84$, $U-85$

P-82 Index

11 d 1	TI 150
divSchemes, U-118	maxThicknessToMedialRatio, U-158
doLayers, U-151	mergeLevels, U-128
edgeGrading, U-146	mergePatchPairs, U-144
edges, U-144	mergeTolerance, U-151
endTime, U-22, U-115, U-116	meshQualityControls, U-151
energy, U-189	method, U-84
equationOfState, U-189	midPointAndFace, U-182
errorReduction, U-159	midPoint, U-182
expansionRatio, U-158	minArea, U-159
face, U-182	minDeterminant, U-159
featureAngle, U-158	minFaceWeight, U-159
features, U-153	minFlatness, U-159
fieldValues, U-60	minMedianAxisAngle, U-158
fields, U-181	minRefinementCells, U-153
fileModificationChecking, U-81	minThickness, U-158
fileModificationSkew, U-81	minTriangleTwist, U-159
finalLayerThickness, U-158	minTwist, U-159
firstTime, U-115	minVolRatio, U-159
floatTransfer, U-81	minVol, U-159
fluxRequired, U-118	mode, U-155
format, U-109	molWeight, U-189
functions, U-117	mu, U-190
geometry, U-151	nAlphaSubCycles, U-63
gradSchemes, U-118	nBufferCellsNoExtrude, U-158
graphFormat, U-117	nCellsBetweenLevels, U-153
highCpCoeffs, U-190	nFaces, U-134
internalField, U-21, U-112	nFinestSweeps, U-128
interpolationSchemes, U-118	nGrow, U-158
interpolationScheme, U-181	nLayerIter, U-158
laplacianSchemes, U-118	nMoles, U-189 nPostSweeps, U-128
latestTime, U-38 layers, U-158	nPreSweeps, U-128
	nRelaxIter, U-156, U-158
leastSquares, $U-52$ levels, $U-155$	nRelaxedIter, U-158
libs, U-80, U-117	nSmoothNormals, U-158
, ,	•
locationInMesh, U-153, U-155	nSmoothPatch, U-156
location, U-109	nSmoothScale, U-159
lowCpCoeffs, U-190 manualCoeffs, U-84	nSmoothSurfaceNormals, U-158
,	nSmoothThickness, U-158
maxAlphaCo, U-61 maxBoundarySkewness, U-159	nSolveIter, U-156 neighbourPatch, U-147
maxConcave, U-159	numberOfSubdomains, U-84
maxCo, U-61, U-117	n, U-84
maxDeltaT, U-62	•
maxFaceThicknessRatio, U-158	object, U-109 order, U-84
maxGlobalCells, U-153	pRefCell, U-23, U-130
maxInternalSkewness, U-159	pRefValue, U-23, U-130
maxInternal Skewness, 0-139	p_rhgRefCell, U-130
maxLocalCells, U-153	p_rhgRefValue, U-130
maxNonOrtho, U-159	patchMap, U-166
maximonor one, 0-100	paromiap, 0-100

patches, U-144	$\verb valueFraction , U-141 $
preconditioner, U-126, U-127	value, U-21, U-141
pressure, U-51	$\mathtt{version}, U\text{-}109$
printCoeffs, U-41, U-192	vertices, $U-20$, $U-144$
processorWeights, U-83	${\tt writeCompression}, U\text{-}116$
processorWeights, U-84	$\mathtt{writeControl},\ U\text{-}22,\ U\text{-}62,\ U\text{-}116$
purgeWrite, U-116	$\mathtt{writeFormat},\ U\text{-}55,\ U\text{-}116$
refGradient, U-141	writeInterval, U-22, U-32, U-116
refinementRegions, U-153, U-155	writePrecision, $U-116$
refinementSurfaces, U-153, U-154	<LESModel $>$ Coeffs, U -192
refinementRegions, U-155	<RASModel $>$ Coeffs, U- 192
regions, U-60	<delta $>$ Coeffs, U - 192
$\mathtt{relTol},\ U\text{-}53,\ U\text{-}126$	keyword entry
relativeSizes, U-158	CrankNicolson, U-124
relaxed, U-159	CrossPowerLaw, U - 60
resolveFeatureAngle, U-153, U-154	DICGaussSeidel, U-127
roots, U-84, U-85	DIC, U-127
runTimeModifiable, U-117	DILU, U-127
scotchCoeffs, U-84	Euler, $U-124$
setFormat, U-181	FDIC, U-127
sets, U-181	GAMG, U-53, U-126, U-127
simpleGrading, U-145	${\tt Gamma, U-121}$
simulationType, U-41, U-61, U-192	GaussSeidel, U-127
smoother, U-128	Gauss, U-122
snGradSchemes, U-118	LESModel, U-41, U-192
snapControls, U-151	MGridGen, U-128
snap, U-151	MUSCL, U-121
solvers, U-125	Newtonian, U - 60
solver, U-53, U-126	PBiCG, U-126
specie, U-189	PCG, $U-126$
spline, U-144	QUICK, U-124
startFace, U-134	RASModel, U-41, U-192
startFrom, U-22, U-115	SFCD, U-121, U-124
startTime, U-22, U-115	UMIST, U-120
stopAt, U-115	adjustableRunTime, U-62, U-116
strategy, U-83, U-84	arc, U-145
surfaceFormat, U-181	ascii, U-116
surfaces, U-181	backward, U-124
thermoType, U-187	binary, U-116
thermodynamics, U-189	blocking, U-81
timeFormat, U-116	bounded, U-122, U-123
timePrecision, U-117	cellLimited, U-122
timeScheme, U-118	cellPointFace, U-181
tolerance, U-53, U-126, U-156	cellPoint, U-181
topoSetSource, U-60	cell, U-181
traction, U-51	clockTime, U-116
transport, U-189	compressed, U-116
turbulence, U-192	corrected, U-122, U-123
type, U-135, U-138	cpuTime, U-116
uniform, U-182	cubicCorrected, U-124
, ·	Jan 2000 200 0 1 1 1

P-84 Index

$ ext{cubicCorrection}, ext{U-}121$	${ t smoothSolver},\ U ext{-}126$
cyclic, $U-140$	$\mathtt{startTime},\ U ext{-}22,\ U ext{-}115$
diagonal, U-126, U-127	steadyState, U - 124
$\mathtt{distance}, \mathrm{U}\text{-}155, \mathrm{U}\text{-}182$	stl, U-181
dx, U-181	$\mathtt{symmetryPlane},\ U\text{-}140$
empty, $U-140$	timeStampMaster, U-81
faceAreaPair, U-128	$\mathtt{timeStamp},\ U\text{-}81$
faceLimited, U-122	${\tt timeStep},\ {\tt U-22},\ {\tt U-32},\ {\tt U-116}$
filteredLinear2, U-121	uncompressed, $U-116$
fixed, U-116	$\mathtt{uncorrected},\ U\text{-}122,\ U\text{-}123$
foamFile, U-181	$\mathtt{upwind},\ U\text{-}121,\ U\text{-}124$
fourth, U-122, U-123	$\mathtt{vanLeer},\ U\text{-}121$
general, U-116	$\mathtt{vtk},\ \mathrm{U}\text{-}181$
gnuplot, U-117, U-181	wall, U-140
hierarchical, U-83, U-84	wedge, U - 140
inotifyMaster, U-81	writeControl, U-116
inotify, U-81	writeNow, $U-115$
inside, U-155	xmgr, U-117, U-181
jplot, U-117, U-181	xyz, U-182
laminar, U-41, U-192	x, U-182
latestTime, U-115	y, U-182
leastSquares, U-122	z, U-182
limitedCubic, U-121	kivaToFoam utility, U-93
limitedLinear, U-121	kkLOmega $model, U-104$
limited, U-122, U-123	kOmega $model, U-103$
linearUpwind, U-121, U-124	kOmegaSST model, U-103, U-104
linear, U-121, U-124	kOmegaSSTSAS $model, U-105$
line, U-145	Kronecker delta, P-19
localEuler, U-124	т.
manual, U-83, U-84	\mathbf{L}
metis, U-84	lagrangian
midPoint, U-121	library, U-100
,	lagrangianIntermediate
nextWrite, U-116	library, U-100
noWriteNow, U-116	Lambda2 utility, U-95
nonBlocking, U-81	LamBremhorstKE model, U-104
none, U-119, U-127	laminar model, U-103–U-105
null, U-181	laminar
outside, U-155	keyword entry, U-41, U-192
patch, U-140, U-182	laminarFlameSpeedModels
polyLine, U-145	library, U-102
polySpline, U-145	laplaceFilter model, U-104
processor, U-140	Laplacian, P-36
raw, U-117, U-181	laplacian, P-35
runTime, U-32, U-116	laplacian
scheduled, U-81	fvc member function, P-35
scientific, U-116	fvm member function, P-35
scotch, U-83, U-84	laplacianFoam solver, U-86
simpleSpline, U-145	laplacianSchemes keyword, U-118
simple, U-83, U-84	latestTime
skewLinear, U-121, U-124	keyword entry, U-115

latestTime keyword, U-38 LaunderGlsonRSTM model, U-104 LaunderSharmaKE model, U-104 layars keyword, U-158 leastSquares keyword entry, U-122 leastSquares keyword, U-52 lesdetsa genericFVPatchField, U-101 hExponentialThermo, U-103 library, U-104 lESfilters library, U-104 lESModel keyword entry, U-41, U-192 lESModel keyword entry, U-41, U-192 lESModel keyword, U-192 lESModel keyword, U-192 lESModel keyword, U-192 lESModel keyword, U-155 libraries, U-69 libraries, U-69 library Chung, U-102 FVFunctionObjects, U-100 LESdeltas, U-104 MGridGenGAMGAgglomeration, U-101 ODE, U-100 OSspecific, U-101 OPenFOAM, U-99 P1, U-102 PVFoamReader, U-169 PVFoamReader, U-169 PVFoamReader, U-109 basicSolidThermo, U-103 Wallis, U-102 autoMesh, U-100 barotropicCompressibilityModels, U-102 basicSolidThermo, U-103 basicThormophysicalModels, U-101 blockMesh, U-100 compressibleLESModels, U-101 distributionObjects, U-100 dynamicFVMesh, U-100 dynamicFVMesh, U-100 edgeMesh, U-100 edgeMe		(1) IF OI II 100
LaunderSharmaKE model, Ü-104 layers keyword, U-158 leastSquares keyword entry, U-122 leastSquares keyword, U-52 leibrary, U-104 lessibers, U-104 lessibers, U-105 library, U-104 lessibers, U-105 library Chung, U-102 leve1s keyword, U-155 libraries, U-69 library Chung, U-102 FVFunctionObjects, U-100 LESdites, U-104 MGridGenGAMGAglomeration, U-101 ODE, U-100 OSspecific, U-101 OPenFOAM, U-99 P1, U-102 PV3FoamReader, U-169 PVToamReader, U-169 SLCThermo, U-103 Wallis, U-102 autoMesh, U-100 bastoropicCompressibilityModels, U-102 basicSolidThermo, U-103 basicThermophysicalModels, U-102 basicSolidThermo, U-103 basicThermophysicalModels, U-101 condembustion, U-100 coalCombustion, U-100 coalCombustion, U-100 compressibleLESModels, U-104 decompositionMethods, U-101 decompositionMethods, U-101 desmc, U-100 dynamicFwMesh, U-100 dynamicFwMesh, U-100 dynamicFwMesh, U-100 edgeMesh, U		- · · · · · · · · · · · · · · · · · · ·
layers keyword, U-158 leastSquares keyword entry, U-122 leastSquares keyword, U-52 LE5deltas library, U-104 LE5filters library, U-104 LE5Mode1 keyword entry, U-41, U-192 LE5Mode1 keyword, U-192 leastSquares keyword, U-192 lexeNode1 keyword entry, U-41, U-192 LESMode1 keyword, U-192 letSProperties dictionary, U-192 levels keyword, U-155 libraries, U-69 library Chung, U-102 FVFunctionObjects, U-100 LE5deltas, U-104 LE5filters, U-104 MGridGenGAMGAgglomeration, U-101 ODE, U-100 OSspecific, U-100 OSspecific, U-100 OSspecific, U-100 PP-TOAM, U-99 P1, U-102 PV5FoamReader, U-169 PVFoamReader, U-169 SLGThermo, U-103 Wallis, U-102 autoMesh, U-100 barotropicCompressibilityModels, U-102 basicSolidThermo, U-103 dasic ThermophysicalModels, U-102 basicSolidThermo, U-103 condCombustion, U-100 condCombustion, U-101 decompositionMethods, U-104 conversion, U-101 distributionModels, U-100 dynamicFwdesh, U-100 dynamicFwdesh, U-100 edgeWesh, U-100	· · · · · · · · · · · · · · · · · · ·	*
leastSquares keyword entry, U-122	,	· · · · · · · · · · · · · · · · · · ·
keyword entry, U-122 leastSquares keyword, U-52 LESdeltas library, U-104 LESfilters library, U-104 LESfilters library, U-104 LESModel keyword entry, U-41, U-192 LESModel keyword, U-192 LESModel keyword, U-192 LESProperties dictionary, U-192 livelas keyword, U-155 libraries, U-69 library Chung, U-102 FVFunctionObjects, U-100 LESdiltas, U-104 MGridGenGAMGAgglomeration, U-101 ODE, U-100 OSspecific, U-100 OSspecific, U-100 OSspecific, U-100 OSspecific, U-100 OSspecific, U-100 DPAFOAM, U-99 P1, U-102 PVFoamReader, U-169 SLGThermo, U-103 Wallis, U-102 autoMesh, U-100 barotropicCompressibilityModels, U-102 basicSolidThermo, U-103 basicThermophysicalModels, U-101 blockMesh, U-100 compressibleESModels, U-101 condCombustion, U-100 condCombustion, U-100 compressibleESModels, U-101 decompositionMethods, U-101 distributionModels, U-100 dynamicFwdesh, U-100 edgeWesh, U-100 fincompressibleLESModels, U-103 incompressibleTransportModels, U-103 incompressibleTransportModels, U-103 incompressibleTransportModels, U-103 incompressibleTransportModels, U-105 pobCangressibleTransportModels, U-103 incompressibleTransportModels, U-105 pobCangressibleTansportModels, U-103 incompressibleTransportModels, U-103 lincampressibleTansportModels, U-103 lagrangian Iu-100 lagrangian Iu-100 lagrangian Iu-100 lagrangian Iu-100 lagrangian Iu-100 lagrangian Iu-100 lagr		
leastSquares keyword, U-52 LESdeltas library, U-104 LESfilters library, U-104 LESfilters library, U-104 LESModel (LESModels, U-104) keyword entry, U-41, U-192 LESModel keyword, U-192 LESProperties dictionary, U-192 Levels keyword, U-155 libraries, U-69 library Chung, U-102 FVFunctionObjects, U-100 LESfilters, U-104 LESfilters, U-104 MGridGenGAMGAgglomeration, U-101 ODE, U-100 OSspecific, U-101 OpenFOAM, U-99 P1, U-102 PVFoamReader, U-169 SLGThermo, U-103 Wallis, U-102 autoMesh, U-100 barotropicCompressibilityModels, U-102 basicSolidThermo, U-103 basicThermophysicalModels, U-101 blockMesh, U-100 compressibleLESModels, U-104 conversion, U-101 decompositionModels, U-101 decompositionModels, U-101 decompositionModels, U-100 dynamicFWdesh, U-100 dynamicFWdesh, U-100 edgeMesh,	leastSquares	forces, U-100
LESdetas Ibrary, U-104 Ibrary, U-101 Ibrary, U-104 Ibrary, U-104 Ibrary, U-104 Ibrary, U-104 Incompressible ESModels, U-104 Incompressible FASModels, U-104 Incompressible FASModels, U-105 Incompressible Fansport Models, P-53, U-105 Incompressible Fansport Models, P-53 Interface Properties, U-105 Incompressible Fansport Models, P-53 Interface Properties, U-105 Interface Properties, U-106 Incompressible Fansport Models, P-53 Interface Properties, U-100 Interface Properties, U-101 Interface Properties, U-103 Interface Properties, U	keyword entry, U-122	fvDOM, U-102
library, U-104 LESfilters library, U-104 library, U-101 lesModel leyword, U-192 lesModel keyword entry, U-41, U-192 lesModel keyword, U-192 lesModel keyword, U-192 levels keyword, U-155 libraries, U-69 library Chung, U-102 FVFunctionObjects, U-100 LESdeltas, U-104 LESfilters, U-104 MGridGenGAMGAgglomeration, U-101 ODE, U-100 OSspecific, U-101 OpenFOAM, U-99 P1, U-102 PV3FoamReader, U-169 PYFoamReader, U-169 PYFoamReader, U-169 SLGThermo, U-103 Wallis, U-102 autoMesh, U-100 barotropicCompressibilityModels, U-102 basicSolidThermo, U-103 basicThermophysicalModels, U-101 blockMesh, U-100 coalCombustion, U-100 compressibleRASModels, U-104 conversion, U-101 decompositionMethods, U-100 dynamicFwMesh, U-100 edgeMesh, U-100	leastSquares keyword, U-52	fvMotionSolvers, U-100
LESfilters library, U-104	LESdeltas	genericFvPatchField, $U-101$
library, U-104	library, U-104	hExponentialThermo, U-103
LESMode1 keyword entry, U-41, U-192 LESMode1 keyword, U-192 LESProperties dictionary, U-192 levels keyword, U-155 libraries, U-69 library Chung, U-102 FVFunctionObjects, U-100 LESGliters, U-104 LESfliters, U-104 LESfliters, U-104 LESfliters, U-104 MGridGenGAMGAgglomeration, U-101 ODE, U-100 OSspecific, U-101 OpenFOAM, U-99 P1, U-102 PV3FoamReader, U-169 SLGThermo, U-103 Wallis, U-100 barotropicCompressibilityModels, U-102 basicThermophysicalModels, U-101 blockMesh, U-100 coalCombustion, U-100 compressibleRASModels, U-104 conversion, U-100 dynamicFvMesh, U-100 dynamicFvMesh, U-100 dynamicFvMesh, U-100 edgeMesh, U-100	LESfilters	incompressibleLESModels, U-104
keyword entry, U-41, U-192 LESMode1 keyword, U-192 LESProperties dictionary, U-192 Levels keyword, U-155 libraries, U-69 library Chung, U-102 FVFunctionObjects, U-100 LESdeltas, U-104 LESfiters, U-104 MGridGenGAMGAgglomeration, U-101 ODE, U-100 OSspecific, U-101 OpenFOAM, U-99 P1, U-102 PVFoamReader, U-169 SLGThermo, U-103 Wallis, U-102 autoMesh, U-100 barotropicCompressibilityModels, U-102 blockMesh, U-100 coalCombustion, U-100 compressibleLESModels, U-100 compressibleLESModels, U-100 compressibleLESModels, U-100 codemositionMethods, U-101 decompositionMethods, U-100 dynamicPMesh, U-100 dynamicPMesh, U-100 edgeMesh, U-100	library, U-104	incompressibleRASModels, U-103
LESMode1 keyword, U-192 LESProperties dictionary, U-192 leve1s keyword, U-155 libraries, U-69 librariy Chung, U-102 FVFunctionObjects, U-100 LESdeltas, U-104 LESfilters, U-104 LESfilters, U-104 LESfilters, U-104 DOE, U-100 OSspecific, U-101 OpenFOAM, U-99 P1, U-102 PVFoamReader, U-169 SLGThermo, U-103 Wallis, U-102 autoMesh, U-100 barotropicCompressibilityModels, U-102 basicThermophysicalModels, U-103 coalCombustion, U-103 coalCombustion, U-103 coalCombustion, U-101 distributionModels, U-100 dynamicMesh, U-100 dynamicMesh, U-100 dynamicMesh, U-100 dynamicMesh, U-100 distributionModels, U-100 dynamicMesh, U-100 distributionModels, U-100 distributionModels, U-100 distributionModels, U-100 dynamicMesh, U-100 degeMesh, U-100 distributionModels, U-100 distributionModels, U-100 dynamicFvMesh, U-100 distributionModels, U-100 dynamicFvMesh, U-100 distributionModels, U-100 distributionModels, U-100 dynamicFvMesh, U-100 dynamicFvMesh, U-100 distributionModels, U-100 distributionModels, U-100 dynamicFvMesh, U-100 dynamicFvMesh, U-100 distributionModels, U-100 distributionModels, U-100 dynamicFvMesh, U-100 dynamicFvMesh, U-100 dynamicFvMesh, U-100 distributionModels, U-100 dynamicFvMesh, U-100 dynamicMesh, U-100 dynamicFvMesh, U-100 dynamicMesh, U-1	LESModel	incompressibleTransportModels, P-53, U-105
LESMode1 keyword, U-192 LESProperties dictionary, U-192 leve1s keyword, U-155 libraries, U-69 librariy Chung, U-102 FVFunctionObjects, U-100 LESdeltas, U-104 LESfilters, U-104 LESfilters, U-104 LESfilters, U-104 DOE, U-100 OSspecific, U-101 OpenFOAM, U-99 P1, U-102 PVFoamReader, U-169 SLGThermo, U-103 Wallis, U-102 autoMesh, U-100 barotropicCompressibilityModels, U-102 basicThermophysicalModels, U-103 coalCombustion, U-103 coalCombustion, U-103 coalCombustion, U-101 distributionModels, U-100 dynamicMesh, U-100 dynamicMesh, U-100 dynamicMesh, U-100 dynamicMesh, U-100 distributionModels, U-100 dynamicMesh, U-100 distributionModels, U-100 distributionModels, U-100 distributionModels, U-100 dynamicMesh, U-100 degeMesh, U-100 distributionModels, U-100 distributionModels, U-100 dynamicFvMesh, U-100 distributionModels, U-100 dynamicFvMesh, U-100 distributionModels, U-100 distributionModels, U-100 dynamicFvMesh, U-100 dynamicFvMesh, U-100 distributionModels, U-100 distributionModels, U-100 dynamicFvMesh, U-100 dynamicFvMesh, U-100 distributionModels, U-100 distributionModels, U-100 dynamicFvMesh, U-100 dynamicFvMesh, U-100 dynamicFvMesh, U-100 distributionModels, U-100 dynamicFvMesh, U-100 dynamicMesh, U-100 dynamicFvMesh, U-100 dynamicMesh, U-1	keyword entry, U-41, U-192	incompressibleTurbulenceModels, P-53
dictionary, U-192 leve1s keyword, U-155 libraries, U-69 library Chung, U-102 FVFunctionObjects, U-100 LESdeltas, U-104 MGridGenGAMGAgglomeration, U-101 ODE, U-100 OSspecific, U-101 OpenFOAM, U-99 P1, U-102 PVFoamReader, U-169 PVFoamReader, U-169 St.GThermo, U-103 Wallis, U-102 autoMesh, U-100 basicSolidThermo, U-103 basicThermophysicalModels, U-101 blockMesh, U-100 coalCombustion, U-100 coalCombustion, U-101 coalCombustion, U-101 distributionModels, U-100 dynamicMesh, U-100 dynamicMesh, U-100 dynamicMesh, U-100 digeMesh, U-100 digeMesh, U-100 dynamicMesh, U-100 digeMesh, U-100 digeMe		
dictionary, U-192 levels keyword, U-155 libraries, U-69 library Chung, U-102 FVFunctionObjects, U-100 LESdeltas, U-104 MGridGenGAMGAgglomeration, U-101 ODE, U-100 OSspecific, U-101 OpenFOAM, U-99 P1, U-102 PVFoamReader, U-169 PVFoamReader, U-169 SLGThermo, U-103 Wallis, U-102 autoMesh, U-100 barotropicCompressibilityModels, U-102 basicSolidThermo, U-103 coalCombustion, U-100 coalCombustion, U-101 coalCombustion, U-100 compressibleESModels, U-104 conversion, U-100 ddsmc, U-100 ddynamicMesh, U-100 ddynamicMesh, U-100 ddynamicMesh, U-100 ddynamicMesh, U-100 edgeMesh, U-100 edgeMesh, U-100 charge page dayagian, U-100 lagrangian, U-100 lagrangian, U-100 lagrangian, U-100 lagrangian, U-102 liquidMixtureProperties, U-103 liquidProperties, U-103 meshTools, U-100 molecule, U-100 molecule, U-100 molecule, U-100 paqueSolid, U-102 pairPatchAgglomeration, U-101 postCalc, U-100 potential, U-100 primitive, P-21 radiationModels, U-100 reactionThermophysicalModels, U-101 sampling, U-100 solidChemistryModel, U-103 solidMixtureProperties, U-103 solidMixtureProperties, U-100 soqueSolid, U-100 reactionModels, U-100 solidChemistryModel, U-103 solidMixtureProperties, U-100 soqueSolid, U-100 solidApdicure properties, U-101 sampling, U-100 solidApdicureProperties, U-103 solidMixtureProperties, U-103 solidMixtureProperties, U-101 sampland page primation, U-100 solidApdicure properties, U-103 solidApdicure properties, U-103 solidApdicure properties, U-103 solidApdicure properties, U-103 solidApdicure properties, U-101 sampling, U-100 solidApdicure properties, U-103 solidApdicure properties, U-101 sampling, U-100 solidApdicure properties, U-103 solidApdicure properties, U-103 solidApdicure properties, U-101 sampling U-100 solidApdicure properties, U-101 sampling U-100 solidApdicure properties, U-103 solidApdicure properties, U-101 sampling U-100 solidApd	,	• • •
leve1s keyword, U-155 libraries, U-69 library Chung, U-102 FVFunctionObjects, U-100 LESdeltas, U-104 LESfilters, U-104 MGridGenGAMGAgglomeration, U-101 ODE, U-100 OSspecific, U-101 OpenFOAM, U-99 P1, U-102 PV3FoamReader, U-169 SLGThermo, U-103 Wallis, U-102 autoMesh, U-100 barotropicCompressibilityModels, U-102 basicSolidThermo, U-103 basicThermophysicalModels, U-101 blockMesh, U-100 compressibleLESModels, U-100 compressibleLESModels, U-100 compressibleLESModels, U-101 distributionModels, U-100 dynamicFvMesh, U-100 dynamicFvMesh, U-100 edgeMesh, U-100 edgeMesh, U-100 liquidMixtureProperties, U-103 meshTools, U-100 molecularMeasurements, U-103 molecularMeasurements, U-100 molecularMeasurements, U-100 molecularMeasurements, U-100 molecularMeasurements, U-100 molecularMeasurements, U-100 molecularMeasurements, U-103 molecule, U-100 molecularMeasurements, U-100 molecularMeasuremeta	,	
libraries, Ü-69 library Chung, U-102 FVFunctionObjects, U-100 LESdeltas, U-104 LESfilters, U-104 MGridGenGAMGAgglomeration, U-101 ODE, U-100 OSspecific, U-101 OpenFOAM, U-99 P1, U-102 PV3FoamReader, U-169 PVFoamReader, U-169 SLGThermo, U-103 Wallis, U-102 autoMesh, U-100 barotropicCompressibilityModels, U-102 basicSolidThermo, U-103 basicThermophysicalModels, U-101 blockMesh, U-100 compressibleLESModels, U-100 compressibleLESModels, U-101 distributionModels, U-101 ddsmc, U-100 dynamicFvMesh, U-100 dynamicFvMesh, U-100 edgeMesh, U-100 edgeMesh, U-100 edgeMesh, U-100 edgeMesh, U-100 edgeMesh, U-100 liquidMixtureProperties, U-103 meshTools, U-100 moleculer, U-100 molecularMeasurements, U-100 moleculer, U-100 molecule, U-100 moleculer, U-100 moleculer, U-100 moleculer, U-100 molec	· · · · · · · · · · · · · · · · · · ·	
Ilibrary Chung, U-102 FVFunctionObjects, U-100 LESdeltas, U-104 LESdilters, U-104 MGridGenGAMGAgglomeration, U-101 ODE, U-100 OSspecific, U-101 OpenFOAM, U-99 P1, U-102 PVFoamReader, U-169 PVFoamReader, U-169 SLGThermo, U-103 Wallis, U-102 autoMesh, U-100 barotropicCompressibilityModels, U-102 basicSolidThermo, U-103 basicThermophysicalModels, U-101 blockMesh, U-100 coalCombustion, U-100 compressibleLESModels, U-100 compressibleLESModels, U-101 decompositionMethods, U-101 distributionModels, U-100 dynamicFvMesh, U-100 dynamicFvMesh, U-100 edgeMesh, U-100 liquidProperties, U-103 meshTools, U-100 molecule, U-100 mol	,	
Chung, U-102 FVFunctionObjects, U-100 LESdeltas, U-104 LESfilters, U-104 MGridGenGAMGAgglomeration, U-101 ODE, U-100 OSspecific, U-101 OpenFOAM, U-99 P1, U-102 PV3FoamReader, U-169 SLGThermo, U-103 Wallis, U-102 autoMesh, U-100 barotropicCompressibilityModels, U-101 blockMesh, U-100 coalCombustion, U-100 compressibleLESModels, U-101 compressibleLESModels, U-100 compressibleLESModels, U-100 compressibleLESModels, U-101 distributionModels, U-100 dynamicFvMesh, U-100 dynamicFvMesh, U-100 edgeMesh, U-100 EV-100 molecularMeasurements, U-100 melquidProperties, U-100 melquidProperties, U-100 molecularMeasurements, U-100 melqaudProperties, U-100 melqaudProperties, U-100 melqaudMixtureProperties, U-103 liquidProperties, U-100 melcularMeasurements, U-100 molecularMeasurements, U-100 melcularMeasurements, U-100 melcularMeasurements, U-100 melcularMeasurements, U-100 melcularMeasurements, U-100 molecularMeasurements, U-100 molcularMeasurements, U-100 molcularMeasurements molcularMeasurements molcularMeasure molcularMeasure molcularMeasure molcularMeasure molcularMeasure molcularMeasure molcul	·	
FVFunctionObjects, U-100 LESdeltas, U-104 LESfilters, U-104 MGridGenGAMGAgglomeration, U-101 ODE, U-100 OSspecific, U-101 OpenFOAM, U-99 P1, U-102 PV3FoamReader, U-169 SLGThermo, U-103 Wallis, U-102 autoMesh, U-100 barotropicCompressibilityModels, U-102 basicSolidThermo, U-103 basicThermophysicalModels, U-101 blockMesh, U-100 compressibleLESModels, U-100 compressibleLESModels, U-101 compressibleLESModels, U-104 conversion, U-101 distributionModels, U-100 dynamicFvMesh, U-100 edgeMesh, U-100 molecular Mreash U-100 molecular Mreash To-100 molecular Measurements, U-100 molecular Measurements, U-101 molecular Measurements, U-100 molecular Measurements, U-101 molecular Measurements, U-100 molecular Measurements, U-100 molecular Measurements, U-101 molecular Measurements, U-101 molecular Measurements, U-101 molecular Measurements molecular Measurements molecular Measurements molecular Measurements molecular Me		,
LESdeltas, U-104 LESfilters, U-104 MGridGenGAMGAgglomeration, U-101 ODE, U-100 OSspecific, U-101 OpenFOAM, U-99 P1, U-102 PV3FoamReader, U-169 SLGThermo, U-103 Wallis, U-100 barotropicCompressibilityModels, U-102 basicSolidThermo, U-103 basicThermophysicalModels, U-101 blockMesh, U-100 compressibleLESModels, U-100 compressibleRASModels, U-100 compressibleRASModels, U-101 distributionModels, U-100 dynamicMesh, U-100 dynamicMesh, U-100 dynamicMesh, U-100 edgeMesh, U-100 edgeMesh, U-100 edgeMesh, U-100 edgeMesh, U-100 MGridGenGAMGAgglomeration, U-101 molecularMeasurements, U-100 molecularMeasurements, U-100 molecule, U-101 molecule, U-100 molecule, U-101 molecule, U-100 molecule, U-101 molecule, U-100 molecule, U-101 molecule,		• • • • • • • • • • • • • • • • • • • •
LESfilters, U-104 MGridGenGAMGAgglomeration, U-101 ODE, U-100 OSspecific, U-101 OpenFOAM, U-99 P1, U-102 PV3FoamReader, U-169 SLGThermo, U-103 Wallis, U-102 autoMesh, U-100 barotropicCompressibilityModels, U-102 basicSolidThermo, U-103 basicThermophysicalModels, U-101 blockMesh, U-100 blockMesh, U-100 coalCombustion, U-100 compressibleLESModels, U-105 compressibleLESModels, U-104 conversion, U-101 distributionModels, U-100 dynamicFwMesh, U-100 dynamicMesh, U-100 edgeMesh, U-100 edgeMesh, U-100 edgeMesh, U-100 edgeMesh, U-100 edgeMesh, U-100 edgeMesh, U-100 OpaqueSolid, U-102 pairPatchAgglomeration, U-101 postCalc, U-100 potential, U-100 potential, U-100 potential, U-100 raditionModels, U-102 randomProcesses, U-101 reactionThermophysicalModels, U-101 sampling, U-100 solidChemistryModel, U-103 solidParticle, U-100 solidProperties, U-103 solidProperties, U-103 solidThermo, U-103 solidThermo, U-103 solidThermo, U-103 solidThermo, U-103 surfaceFilmModels, U-105 systemCall, U-100 thermophysicalFunctions, U-103 thermophysical, U-187 topoChangerFvMesh, U-100 turbulence, U-100	- · · · · · · · · · · · · · · · · · · ·	·
MGridGenGAMGAgglomeration, U-101 ODE, U-100 OSspecific, U-101 OpenFOAM, U-99 P1, U-102 PV3FoamReader, U-169 PV6FoamReader, U-169 SLGThermo, U-103 Wallis, U-102 autoMesh, U-100 barotropicCompressibilityModels, U-102 basicSolidThermo, U-103 basicThermophysicalModels, U-101 blockMesh, U-100 blockMesh, U-100 compressibleLESModels, U-100 compressibleLESModels, U-104 conversion, U-101 distributionModels, U-100 dynamicMesh, U-100 edgeMesh, U-100 opaqueSolid, U-101 postCalc, U-100 postCalc, U-102 saridationModels, U-101 sampling, U-100 solidChemistryModel, U-103 solidChemistryModel, U-103 solidProperties, U-103 solidP	·	•
ODE, U-100 OSspecific, U-101 OpenFOAM, U-99 P1, U-102 PV3FoamReader, U-169 PVFoamReader, U-109 SLGThermo, U-103 Wallis, U-102 autoMesh, U-100 barotropicCompressibilityModels, U-101 blockMesh, U-100 blockMesh, U-100 compressibleLESModels, U-100 compressibleLESModels, U-100 compressibleLESModels, U-104 conversion, U-101 distributionModels, U-100 dynamicMesh, U-100 dynamicMesh, U-100 dynamicMesh, U-100 dynamicMesh, U-100 dynamicMesh, U-100 codemenseryModel, U-101 distributionModels, U-100 dynamicMesh, U-100 dynamicMesh, U-100 edgeMesh, U-100 compressibleLESModels, U-101 decompositionMethods, U-100 dynamicMesh, U-100 edgeMesh, U-100 edgeMesh, U-100 edgeMesh, U-100 pairPatchAgglomeration, U-100 potatla, U-100 potential, U-100 primitive, P-21 prostCalc, U-100 radiationModels, U-101 sampling, U-100 saliationModels, U-101 sampling, U-100 solidChemistryModel, U-103 solidChemistryModel, U-103 solidChemistryModel, U-103 solidParticle, U-100 solidParticle, U-100 solidParticle, U-100 solidParticle, U-103 solidParticle, U-103 solidParticle, U-103 solidParticle, U-100 solidPart	·	,
OSspecific, U-101 OpenFOAM, U-99 P1, U-102 PV3FoamReader, U-169 PVFoamReader, U-169 SLGThermo, U-103 Wallis, U-102 autoMesh, U-100 barotropicCompressibilityModels, U-102 basicSolidThermo, U-103 basicThermophysicalModels, U-101 blockMesh, U-100 chemistryModel, U-103 coalCombustion, U-100 compressibleLESModels, U-105 compressibleLESModels, U-104 conversion, U-101 distributionModels, U-100 dynamicFvMesh, U-100 dynamicMesh, U-100 dynamicMesh, U-100 dynamicMesh, U-100 edgeMesh, U-100 edgeMesh, U-100 edgeMesh, U-100 pairPatchAgglomeration, U-101 postCalc, U-100 potential, U-100 radiation, U-102 radiationModels, U-102 radiationModels, U-101 radiationModels, U-101 sampling, U-100 solidChemistryModel, U-103 solidChemistryModel, U-103 solidMixtureProperties, U-103 solidParticle, U-100 solidProperties, U-103 solidProperties, U-103 solidPremo, U-103 solidThermo, U-103 solidProperties, U-100 solidProperties, U-101 solidProperties, U-100 solidProperties, U-101 solidProperties, U-100 solidProperties, U-100 solidProperties, U-100 solidProperties, U-101 solidProperties, U-100 solidProperties, U-100 solidProperties, U-100 solidProperties, U-101 solidProperties, U-103 solidProperties, U-100 solidProperties, U-103 solidProperties, U-103 so		,
OpenFOAM, U-99 P1, U-102 PV3FoamReader, U-169 PVFoamReader, U-169 SLGThermo, U-103 Wallis, U-102 autoMesh, U-100 barotropicCompressibilityModels, U-102 basicSolidThermo, U-103 basicThermophysicalModels, U-101 blockMesh, U-100 chemistryModel, U-103 cloudFunctionObjects, U-100 compressibleLESModels, U-104 conversion, U-101 distributionModels, U-100 dynamicMesh, U-100 dynamicMesh, U-100 edgeMesh, U-100 edgeMesh, U-100 PV3FoamReader, U-169 primitive, P-21 radiationModels, U-102 radiationModels, U-101 solidationModels, U-101 sampling, U-100 solidChemistryModel, U-103 solidAmistryModel, U-103 solidProperties, U-103 solidProperties, U-103 solidProperties, U-103 solidFhermo, U-103 solidThermo, U-103 solidProtries, U-100 solidProtries, U-103 solidProtri	•	
P1, U-102 PV3FoamReader, U-169 PVFoamReader, U-169 SLGThermo, U-103 Wallis, U-102 autoMesh, U-100 barotropicCompressibilityModels, U-102 basicSolid Thermo, U-103 basicThermophysicalModels, U-101 blockMesh, U-100 chemistryModel, U-103 cloudFunctionObjects, U-100 compressibleLESModels, U-105 compressibleLESModels, U-104 conversion, U-101 distributionModels, U-100 dynamicMesh, U-100 edgeMesh, U-100 edgeMesh, U-100 PV3FoamReader, U-169 primitive, P-21 radiationModels, U-102 radiationModels, U-101 reactionThermophysicalModels, U-101 sampling, U-100 solidChemistryModel, U-103 solidChemistryModel, U-103 solidProperties, U-103 solidProperties, U-103 solidProperties, U-103 solidSpecie, U-103 solidThermo, U-103 solidProperties, U-100 solidProperties, U-103 solidProperties		
PV3FoamReader, U-169 PVFoamReader, U-169 SLGThermo, U-103 Wallis, U-102 autoMesh, U-100 barotropicCompressibilityModels, U-102 basicSolidThermo, U-103 basicThermophysicalModels, U-101 blockMesh, U-100 chemistryModel, U-103 cloudFunctionObjects, U-100 compressibleLESModels, U-105 compressibleLESModels, U-104 conversion, U-101 distributionModels, U-100 dynamicMesh, U-100 edgeMesh, U-100 edgeMesh, U-100 Primitive, P-21 radiationModels, U-102 randomProcesses, U-101 reactionThermophysicalModels, U-101 sampling, U-100 solidChemistryModel, U-103 solidChemistryModel, U-103 solidParticle, U-100 solidProperties, U-103 solidProperties, U-103 solidFremo, U-103 solidThermo, U-103 solidProperties, U-100 solidProperties, U-103 solidProperties, U-100	•	
PVFoamReader, U-169 SLGThermo, U-103 Wallis, U-102 autoMesh, U-100 barotropicCompressibilityModels, U-102 basicSolidThermo, U-103 basicThermophysicalModels, U-101 blockMesh, U-100 chemistryModel, U-103 cloudFunctionObjects, U-100 compressibleLESModels, U-105 compressibleLESModels, U-104 conversion, U-101 distributionModels, U-100 dynamicMesh, U-100 sL-100 sL-100 slidChemistryModel, U-103 solidChemistryModel, U-103 solidMixtureProperties, U-103 solidParticle, U-100 solidProperties, U-103 solidSpecie, U-103 solidSpecie, U-103 solidThermo, U-103 solidFroperties, U-100 solidProperties, U-	,	•
SLGThermo, U-103 Wallis, U-102 autoMesh, U-100 barotropicCompressibilityModels, U-102 basicSolidThermo, U-103 basicThermophysicalModels, U-101 blockMesh, U-100 chemistryModel, U-103 cloudFunctionObjects, U-100 compressibleLESModels, U-105 compressibleRASModels, U-104 conversion, U-101 distributionModels, U-100 dynamicMesh, U-100 edgeMesh, U-100 sampling, U-100 solidChemistryModel, U-103 solidChemistryModel, U-103 solidParticle, U-103 solidProperties, U-103 solidProperties, U-103 solidProperties, U-103 solidProperties, U-103 solidThermo, U-103 solidThermo, U-103 solidThermo, U-103 solidThermo, U-103 solidThermo, U-100 solidProperties,	·	•
Wallis, U-102 autoMesh, U-100 barotropicCompressibilityModels, U-102 basicSolidThermo, U-103 basicThermophysicalModels, U-101 blockMesh, U-100 chemistryModel, U-103 chemistryModel, U-103 cloudFunctionObjects, U-100 compressibleLESModels, U-105 compressibleRASModels, U-104 conversion, U-101 distributionModels, U-100 dynamicMesh, U-100 autoMesh, U-100 blockMesh, U-100 compressibleLESModels, U-105 compressibleLESModels, U-105 decompositionMethods, U-101 dynamicFvMesh, U-100 dynamicMesh, U-100 edgeMesh, U-100 turbulence, U-100 solidChemistryModel, U-103 solidChemistryModel, U-103 solidParticle, U-100 solidProperties, U-103 solidProperties,	·	•
autoMesh, U-100 barotropicCompressibilityModels, U-102 basicSolidThermo, U-103 basicThermophysicalModels, U-101 blockMesh, U-100 chemistryModel, U-103 cloudFunctionObjects, U-100 compressibleLESModels, U-105 compressibleRASModels, U-104 conversion, U-101 distributionModels, U-100 distributionModels, U-100 dynamicMesh, U-100 basicThermo, U-100 coldMixtureProperties, U-103 solidParticle, U-100 solidProperties, U-103 solidSpecie, U-103 solidSpecie, U-103 solidFremo, U-103 solidFremo, U-103 solidFremo, U-103 solidProperties, U-103 solidProperties, U-103 solidProperties, U-103 solidProperties, U-103 solidProperties, U-100 solidProperties, U-103 solidProperties, U-100 solidProperties, U-103 solidProperties, U	•	•
barotropicCompressibilityModels, U-102 basicSolidThermo, U-103 basicThermophysicalModels, U-101 blockMesh, U-100 chemistryModel, U-103 cloudFunctionObjects, U-100 compressibleLESModels, U-105 compressibleRASModels, U-104 conversion, U-101 distributionModels, U-100 dynamicMesh, U-100 basicThermophysicalItyModels, U-100 solidProperties, U-100 solidProperties, U-103 s	,	
basicSolidThermo, U-103 basicThermophysicalModels, U-101 blockMesh, U-100 chemistryModel, U-103 cloudFunctionObjects, U-100 coalCombustion, U-100 compressibleLESModels, U-104 conversion, U-101 distributionModels, U-100 dynamicMesh, U-100 blockMesh, U-100 blockMesh, U-100 colidThermo, U-103 solidSpecie, U-103 solidThermo, U-103 solidThermo, U-103 solidThermo, U-103 solidThermo, U-103 solidThermo, U-103 solidThermo, U-103 solidProperties, U-100 solidPropert	,	. •
basicThermophysicalModels, U-101 blockMesh, U-100 chemistryModel, U-103 cloudFunctionObjects, U-100 coalCombustion, U-100 compressibleLESModels, U-105 conversion, U-101 distributionModels, U-100 dynamicFvMesh, U-100 blockMesh, U-100 blockMesh, U-101 blockMesh, U-103 colidProperties, U-103 solidSpecie, U-103 solidThermo, U-103 solidThermo, U-103 solidThermo, U-100 specie, U-102 spray, U-100 spray, U-100 surfMesh, U-100 surfMesh, U-100 thermophysicalFunctions, U-105 thermophysicalFunctions, U-103 thermophysical, U-187 topoChangerFvMesh, U-100 dynamicMesh, U-100 triSurface, U-100 turbulence, U-100	• • • • • • • • • • • • • • • • • • • •	- · · · · · · · · · · · · · · · · · · ·
blockMesh, U-100 chemistryModel, U-103 cloudFunctionObjects, U-100 coalCombustion, U-100 compressibleLESModels, U-105 compressibleRASModels, U-104 conversion, U-101 distributionModels, U-100 distributionModels, U-100 dynamicFvMesh, U-100 edgeMesh, U-100 solidSpecie, U-103 solidThermo, U-100 specie, U-102 spray, U-100 surfMesh, U-100 surfAceFilmModels, U-100 systemCall, U-100 thermophysicalFunctions, U-103 thermophysical, U-187 topoChangerFvMesh, U-100 triSurface, U-100 turbulence, U-100	· · · · · · · · · · · · · · · · · · ·	• /
chemistryModel, U-103 cloudFunctionObjects, U-100 coalCombustion, U-100 compressibleLESModels, U-105 compressibleRASModels, U-104 conversion, U-101 decompositionMethods, U-101 distributionModels, U-100 distributionModels, U-100 dynamicFvMesh, U-100 edgeMesh, U-100 solidThermo, U-103 solidThermo, U-103 specie, U-102 spray, U-100 spray, U-100 surfMesh, U-100 surfMesh, U-100 surfaceFilmModels, U-105 systemCall, U-105 systemCall, U-100 thermophysicalFunctions, U-103 thermophysical, U-187 topoChangerFvMesh, U-100 triSurface, U-100 turbulence, U-100		,
cloudFunctionObjects, U-100 coalCombustion, U-100 compressibleLESModels, U-105 compressibleRASModels, U-104 conversion, U-101 decompositionMethods, U-101 distributionModels, U-100 distributionModels, U-100 dynamicFvMesh, U-100 edgeMesh, U-100 solidThermo, U-102 spray, U-102 spray, U-100 surfMesh, U-100 surfAceFilmModels, U-105 systemCall, U-100 thermophysicalFunctions, U-103 thermophysical, U-187 topoChangerFvMesh, U-100 triSurface, U-100 turbulence, U-100	*	•
coalCombustion, U-100 specie, U-102 spray, U-100 spray, U-100 surfMesh, U-100 surfaceFilmModels, U-105 surfaceFilmModels, U-105 systemCall, U-100 distributionModels, U-100 thermophysicalFunctions, U-103 dsmc, U-100 thermophysical, U-187 dynamicFvMesh, U-100 topoChangerFvMesh, U-100 dynamicMesh, U-100 turbulence, U-100 turbulence, U-100		· · · · · · · · · · · · · · · · · · ·
compressibleLESModels, U-105 compressibleRASModels, U-104 conversion, U-101 decompositionMethods, U-101 distributionModels, U-100 dsmc, U-100 dynamicFvMesh, U-100 edgeMesh, U-100 conversion, U-101 surfaceFilmModels, U-105 surfaceFilmModels, U-105 systemCall, U-100 thermophysicalFunctions, U-103 thermophysical, U-187 topoChangerFvMesh, U-100 triSurface, U-100 turbulence, U-100	· · · · · · · · · · · · · · · · · · ·	*
compressibleRASModels, U-104 conversion, U-101 decompositionMethods, U-101 distributionModels, U-100 distributionModels, U-100 dsmc, U-100 dynamicFvMesh, U-100 edgeMesh, U-100 surfMesh, U-100 surfaceFilmModels, U-105 systemCall, U-100 thermophysicalFunctions, U-103 thermophysical, U-187 topoChangerFvMesh, U-100 triSurface, U-100 turbulence, U-100	•	
conversion, U-101 surfaceFilmModels, U-105 decompositionMethods, U-101 systemCall, U-100 distributionModels, U-100 thermophysicalFunctions, U-103 dsmc, U-100 thermophysical, U-187 dynamicFvMesh, U-100 topoChangerFvMesh, U-100 dynamicMesh, U-100 triSurface, U-100 edgeMesh, U-100 turbulence, U-100	•	• • •
decompositionMethods, U-101 systemCall, U-100 thermophysicalFunctions, U-103 thermophysical, U-187 dynamicFvMesh, U-100 topoChangerFvMesh, U-100 triSurface, U-100 turbulence, U-100	•	•
$\begin{array}{lll} \mbox{distributionModels, U-100} & \mbox{thermophysicalFunctions, U-103} \\ \mbox{dsmc, U-100} & \mbox{thermophysical, U-187} \\ \mbox{dynamicFvMesh, U-100} & \mbox{topoChangerFvMesh, U-100} \\ \mbox{dynamicMesh, U-100} & \mbox{triSurface, U-100} \\ \mbox{edgeMesh, U-100} & \mbox{turbulence, U-100} \end{array}$,	•
dsmc, U-100 thermophysical, U-187 dynamicFvMesh, U-100 topoChangerFvMesh, U-100 dynamicMesh, U-100 triSurface, U-100 edgeMesh, U-100 turbulence, U-100	•	,
$\begin{array}{ll} \mbox{dynamicFvMesh, U-100} & \mbox{topoChangerFvMesh, U-100} \\ \mbox{dynamicMesh, U-100} & \mbox{triSurface, U-100} \\ \mbox{edgeMesh, U-100} & \mbox{turbulence, U-100} \end{array}$	•	
$\begin{array}{ll} \mbox{dynamicMesh, U-100} & \mbox{triSurface, U-100} \\ \mbox{edgeMesh, U-100} & \mbox{turbulence, U-100} \end{array}$	•	
edgeMesh, U-100 turbulence, U-100	,	
· · · · · · · · · · · · · · · · · · ·	•	
engine, U-101 twoPhaseProperties, U-105		•
	engine, U-101	twoPhaseProperties, U-105

P-86 Index

utilityFunctionObjects, U-100	magneticFoam solver, U-90
viewFactor, U-102	magnetohydrodynamics, P-67
vtkFoam, U-169	magSqr
vtkPV3Foam, U-169	tensor member function, P-23
libs keyword, U-80, U-117	Make directory, U-73
lid-driven cavity flow, U-17	make script/alias, U-71
LienCubicKE model, U-103	Make/files file, U-75
LienCubicKELowRe model, U-104	manual
LienLeschzinerLowRe model, U-104	keyword entry, U-83, U-84
Lights window panel, U-174	manualCoeffs keyword, U-84
limited	mapFields utility, U-31, U-38, U-42, U-55, U-92,
keyword entry, U-122, U-123	U-166
limitedCubic	mapping
keyword entry, U-121	fields, U-166
limitedLinear	Marker Style menu, U-35
keyword entry, U-121	matrices tools, U-99
line	max
keyword entry, U-145	tensor member function, P-23
Line Style menu, U-35	maxAlphaCo keyword, U-61
linear	maxBoundarySkewness keyword, U-159
library, U-102	maxCo keyword, U-61, U-117
linear	maxConcave keyword, U-159
keyword entry, U-121, U-124	maxDeltaT keyword, U-62
linearUpwind	maxDeltaxyz model, U-104
keyword entry, U-121, U-124	maxFaceThicknessRatio keyword, U-158
liquid	maxGlobalCells keyword, U-153
electrically-conducting, P-67	maximum iterations, U-127
liquidMixtureProperties	maxInternalSkewness keyword, U-159
library, U-103	maxIter keyword, U-127
liquidProperties	maxLocalCells keyword, U-153
library, U-103	maxNonOrtho keyword, U-159
lists, P-27	maxThicknessToMedialRatio keyword, U-158
List <type> template class, P-27</type>	mdEquilibrationFoam solver, U-90
localEuler	mdFoam solver, U-90
keyword entry, U-124	mdInitialise utility, U-92
location keyword, U-109	mechanicalProperties
locationInMesh keyword, U-153, U-155	dictionary, U-51
lowCpCoeffs keyword, U-190	memory tools, U-99
lowReOneEqEddy model, U-105	menu
LRDDiffStress model, U-105	Color By, U-173
LRR model, U-104	Current Time Controls, U-25, U-171
lsGrad	Edit, U-173, U-174
fvc member function, P-35	Help, U-173
LTSInterFoam solver, U-88	Line Style, U-35
LTS Reacting Formal Form galven, U. 00	Marker Style, U-35
LTSReactingParcelFoam solver, U-90	VCR Controls, U-25, U-171
\mathbf{M}	View, U-173
Mach utility, U-95	menu entry
mag	Plot Over Line, U-34
tensor member function, P-23	Save Animation, U-175

Save Screenshot, U-175	keyword entry, U-128
Settings, U-174	mhdFoam solver, P-69, U-91
Show Color Legend, U-27	midPoint
Solid Color, U-173	keyword entry, U-121
Toolbars, U-173	midPoint keyword, U-182
View Settings, U-24	midPointAndFace keyword, U-182
View Settings, U-25, U-173	min
Wireframe, U-173	tensor member function, P-23
fvSchemes, U-52	minArea keyword, U-159
mergeLevels keyword, U-128	minDeterminant keyword, U-159
mergeMeshes utility, U-93	minFaceWeight keyword, U-159
mergeOrSplitBaffles utility, U-93	minFlatness keyword, U-159
mergePatchPairs keyword, U-144	minMedianAxisAngle keyword, U-158
mergeTolerance keyword, U-151	MINMOD differencing, P-36
mesh	minRefinementCells keyword, U-153
1-dimensional, U-135	minThickness keyword, U-158
1D, U-135	minTriangleTwist keyword, U-159
2-dimensional, U-135	minTwist keyword, U-159
2D, U-135	minVol keyword, U-159
axi-symmetric, U-135	minVolRatio keyword, U-159
basic, P-29	mirrorMesh utility, U-93
block structured, U-141	mixed
decomposition, U-82	boundary condition, U-141
description, U-131	mixedSmagorinsky model, U-104
finite volume, P-29	mixtureAdiabaticFlameT utility, U-98
generation, U-141, U-150	mode keyword, U-155
grading, U-141, U-145	model
,	
grading, example of, P-50	APIfunctions, U-103
non-orthogonal, P-43	BirdCarreau, U-105
refinement, P-61	CrossPowerLaw, U-105
resolution, U-29	DeardorffDiffStress, U-105
specification, U-131	GuldersEGRLaminarFlameSpeed, U-102
split-hex, U-150	GuldersLaminarFlameSpeed, U-102
Stereolithography (STL), U-150	HerschelBulkley, U-105
surface, U-150	LRDDiffStress, U-105
validity constraints, U-131	LRR, U-104
Mesh Parts window panel, U-24	LamBremhorstKE, U-104
meshes tools, U-99	LaunderGibsonRSTM, U-104
meshQualityControls keyword, U-151	LaunderSharmaKE, U-104
meshTools	LienCubicKELowRe, U-104
library, U-100	LienCubicKE, U-103
message passing interface	LienLeschzinerLowRe, U-104
openMPI, U-83	NSRDSfunctions, U-103
method keyword, U-84	Newtonian, $U-105$
metis	NonlinearKEShih, U-103
keyword entry, U-84	PrandtlDelta, $U-104$
metisDecomp model, U-101	RNGkEpsilon, U-103, U-104
${\sf MGridGenGAMGAgglomeration}$	RaviPetersen, U-102
library, U-101	Smagorinsky $2,\mathrm{U}\text{-}104$
MGridGen	Smagorinsky, U-104, U-105

P-88 Index

SpalartAllmarasDDES, U-105	$qZeta,\ \mathrm{U}\text{-}104$
SpalartAllmarasIDDES, U-105	reactingMixture, U-102, U-188
SpalartAllmaras, U-104, U-105	realizableKE, U - 104
adiabaticPerfectFluid, U-102, U-187	reconstruct, U-101
anisotropicFilter, U-104	rhoConst, $U-102$, $U-187$
basicMultiComponentMixture, U-102, U-188	rhoReactionThermo, U-101, U-188
chemistryModel, U-103	scaleSimilarity, $U-104$
chemistrySolver, U-103	scotchDecomp, $U-101$
constTransport, U-103, U-188	simpleFilter, $U-104$
constant, U-102	singleStepReactingMixture, U-102, U-188
cubeRootVolDelta, U-104	smoothDelta, $U-104$
decompose, U-101	specieThermo, U-103, U-188
distributed, U-101	spectEddyVisc, U-105
dynLagrangian, U-104	sutherlandTransport, U-103, U-188
dynOneEqEddy, U-105	v2f, U-104
eConstThermo, U-102, U-187	vanDriestDelta, U - 105
egrMixture, U-102, U-188	veryInhomogeneousMixture, U-102, U-188
hConstThermo, U-102, U-188	modifyMesh utility, U-94
hPolynomialThermo, U-102, U-188	molecularMeasurements
hePsiThermo, U-101, U-188	library, U-100
heRhoThermo, U-101, U-188	molecule
heheupsiReactionThermo, U-101, U-188	library, U-100
homogenousDynOneEqEddy, U-105	molWeight keyword, U-189
homogenousDynSmagorinsky, U-104	moveDynamicMesh utility, U-93
homogeneousMixture, U-101, U-188	moveEngineMesh utility, U-93
icoPolynomial, U-102, U-187	moveMesh utility, U-93
incompressiblePerfectGas, U-102, U-187	movingWallVelocity
inhomogeneousMixture, U-101, U-188	boundary condition, U-142
interfaceProperties, U-105	MPI
janafThermo, U-103, U-188	openMPI, U-83
, ,	MRFInterFoam solver, U-88
kEpsilon, U-103, U-104	MRFMultiphaseInterFoam solver, U-88
kOmegaSSTSAS, U-105	mshToFoam utility, U-93
kOmegaSST, U-103, U-104	mu keyword, U-190
kOmega, U-103	multiComponentMixture model, U-102, U-188
kkLOmega, U-104	multigrid
laminar, U-103–U-105	geometric-algebraic, U-127
laplaceFilter, U-104	multiphaseEulerFoam solver, U-88
lowReOneEqEddy, U-105	multiphaseInterFoam solver, U-88
maxDeltaxyz, U-104	MUSCL
metisDecomp, U-101	keyword entry, U-121
mixedSmagorinsky, U-104	
multiComponentMixture, U-102, U-188	${f N}$
oneEqEddy, U-105	n keyword, U-84
perfectFluid, U-102, U-187	nabla
polynomialTransport, U-103, U-188	operator, P-25
powerLaw, U-105	nAlphaSubCycles keyword, U-63
psiReactionThermo, U-101, U-188	nBufferCellsNoExtrude keyword, U-158
psiuReactionThermo, U-101, U-188	nCellsBetweenLevels keyword, U-153
$ptsotchDecomp,\ U\text{-}101$	neighbour
pureMixture, U-101, U-188	dictionary, U-134

neighbourPatch keyword, U-147	OpenFOAM file syntax
netgenNeutralToFoam utility, U-93	//, U-108
Newtonian	openMPI
keyword entry, U-60	message passing interface, U-83
Newtonian model, U-105	MPI, U-83
nextWrite	operator
keyword entry, U-116	scalar, P-26
nFaces keyword, U-134	vector, P-25
nFinestSweeps keyword, U-128	Options window, U-174
nGrow keyword, U-158	options file, U-73
nLayerIter keyword, U-158	order keyword, U-84
nMoles keyword, U-189	Orientation Axes button, U-25, U-174
non-orthogonal mesh, P-43	orientFaceZone utility, U-93
nonBlocking	OSspecific
keyword entry, U-81	library, U-101
none	outer product, see tensor, outer product
keyword entry, U-119, U-127	outlet
NonlinearKEShih model, U-103	boundary condition, P-69
nonNewtonianIcoFoam solver, U-86	outletInlet
noWriteNow	boundary condition, U-142
keyword entry, U-116	outside
nPostSweeps keyword, U-128	keyword entry, U-155
nPreSweeps keyword, U-128	owner
nRelaxedIter keyword, U-158	dictionary, U-133
nRelaxIter keyword, U-156, U-158	dictionary, 0-155
nSmoothNormals keyword, U-158	P
nSmoothPatch keyword, U-156	p field, U-23
nSmoothScale keyword, U-159	P1
nSmoothSurfaceNormals keyword, U-158	library, U-102
nSmoothThickness keyword, U-158	p_rhgRefCell keyword, U-130
nSolveIter keyword, U-156	p_rhgRefValue keyword, U-130
NSRDSfunctions model, U-103	pairPatchAgglomeration
null	library, U-101
keyword entry, U-181	paraFoam, U-23, U-169
numberOfSubdomains keyword, U-84	parallel
number of bubusualing Key Word, C O4	running, U-82
O	partialSlip
object keyword, U-109	boundary condition, U-142
objToVTK utility, U-93	particleTracks utility, U-96
ODE	patch
library, U-100	boundary condition, U-139
oneEqEddy model, U-105	patch
Opacity text box, U-173	keyword entry, U-140, U-182
opaqueSolid	patchAverage utility, U-96
library, U-102	patches keyword, U-144
OpenFOAM	patchIntegrate utility, U-96
applications, U-69	patchMap keyword, U-166
file format, U-108	patchSummary utility, U-98
libraries, U-69	PBiCG
OpenFOAM	keyword entry, U-126
library, U-99	PCG

P-90 Index

keyword entry, U-126	pRefCell keyword, U-23, U-130
pdfPlot utility, U-96	pRefValue keyword, U-23, U-130
PDRFoam solver, U-89	pressure keyword, U-51
PDRMesh utility, U-94	pressure waves
Pe utility, U-95	in liquids, P-62
perfectFluid model, U-102, U-187	pressureDirectedInletVelocity
permutation symbol, P-18	boundary condition, U-142
pimpleDyMFoam solver, U-86	pressureInletVelocity
pimpleFoam solver, U-86	boundary condition, U-142
Pipeline Browser window, U-24, U-170	pressureOutlet
PISO	boundary condition, P-63
dictionary, U-23	pressure Transmissive
pisoFoam solver, U-17, U-86	boundary condition, U-142
Plot Over Line	primitive
menu entry, U-34	library, P-21
plot3dToFoam utility, U-93	primitives tools, U-99
pointField class, P-29	printCoeffs keyword, U-41, U-192
pointField <type> template class, P-31</type>	processorWeights keyword, U-83
points	probeLocations utility, U-96
dictionary, U-133, U-141	process
polyBoundaryMesh class, P-29	background, U-25, U-82
	foreground, U-25
polyDualMesh utility, U-93	processor
polyLine	boundary condition, U-140
keyword entry, U-145	processor
polyMesh directory, U-107, U-133	keyword entry, U-140
polyMesh class, P-29, U-131, U-133	processorN directory, U-83
polynomialTransport model, U-103, U-188	processorWeights keyword, U-84
polyPatch class, P-29	Properties window panel, U-25, U-170, U-171
polyPatchList class, P-29	psiReactionThermo model, U-101, U-188
polySpline	psiuReactionThermo model, U-101, U-188
keyword entry, U-145	ptot utility, U-96
porousInterFoam solver, U-88	ptsotchDecomp model, U-101
porousSimpleFoam solver, U-86	pureMixture model, U-101, U-188
post-processing, U-169	purgeWrite keyword, U-116
post-processing	PV3FoamReader
para $Foam, extstyle{U-169}$	library, U-169
postCalc	PVFoamReader
library, U-100	
postChannel utility, U-96	library, U-169
potentialFreeSurfaceFoam solver, U-88	Ω
potential	Q utility, U-95
library, U-100	QUICK
potentialFoam solver, P-44, U-86	keyword entry, U-124
pow	qZeta model, U-104
tensor member function, P-23	queta moder, o 101
powerLaw model, U-105	\mathbf{R}
pPrime2 utility, U-95	R utility, U-96
Pr keyword, U-190	radiationModels
PrandtlDelta model, U-104	library, U-102
preconditioner keyword, U-126, U-127	randomProcesses

library, U-101	rhoReactionThermo model, U-101, U-188
RASModel	rhoSimpleFoam solver, U-87
keyword entry, U-41, U-192	rhoSimplecFoam solver, U-87
RASModel keyword, U-192	rmdepall script/alias, U-77
RaviPetersen model, U-102	RNGkEpsilon model, U-103, U-104
raw	roots keyword, U-84, U-85
keyword entry, U-117, U-181	rotateMesh utility, U-93
reactingFoam solver, U-89	run
reactingMixture model, U-102, U-188	parallel, U-82
reactingParcelFilmFoam solver, U-90	run directory, U-107
reactingParcelFoam solver, U-90	runTime
reactionThermophysicalModels	keyword entry, U-32, U-116
library, U-101	runTimeModifiable keyword, U-117
realizableKE model, U-104	C
reconstruct model, U-101	S
reconstructPar utility, U-85	sammToFoam utility, U-93
reconstructParMesh utility, U-98	sample utility, U-96, U-180
redistributePar utility, U-98	sampling
refGradient keyword, U-141	library, U-100
refineHexMesh utility, U-94	Save Animation
refinementRegions keyword, U-155	menu entry, U-175
refinementLevel utility, U-94	Save Screenshot
refinementRegions keyword, U-153, U-155	menu entry, U-175
refinementSurfaces keyword, U-153, U-154	scalar, P-14
refineMesh utility, U-93	operator, P-26
refineWallLayer utility, U-94	scalar class, P-22
Refresh Times button, U-25	scalarField class, P-27 scalarTransportFoam solver, U-86
regions keyword, U-60	scale
relative tolerance, U-126	tensor member function, P-23
relativeSizes keyword, U-158	scalePoints utility, U-163
relaxed keyword, U-159	scaleSimilarity model, U-104
relTol keyword, U-53, U-126	scheduled
removeFaces utility, U-94	keyword entry, U-81
Render View window, U-174	scientific
Render View window panel, U-174	keyword entry, U-116
renumberMesh utility, U-93	scotch
Rescale to Data Range button, U-25	keyword entry, U-83, U-84
Reset button, U-170	scotchCoeffs keyword, U-84
resolveFeatureAngle keyword, U-153, U-154	scotchDecomp model, U-101
restart, U-38	script/alias
Reynolds number, U-17, U-21	foamCorrectVrt, U-164
rhoPorousSimpleFoam solver, U-87	foamJob, U-184
rhoReactingBuoyantFoam solver, U-89	foamLog, U-184
rhoCentralDyMFoam solver, U-87	make, U-71
rhoCentralFoam solver, U-87	rmdepall, U-77
rhoConst model, U-102, U-187	wclean, U-76
rhoLTSPimpleFoam solver, U-87	wmake, U-71
rhoPimpleFoam solver, U-87	second time derivative, P-35
rhoPimplecFoam solver, U-87	Seed window, U-175
rhoReactingFoam solver, U-89	selectCells utility, U-94

P-92 Index

Set Ambient Color button, U-173	meshing process, U-151
setFields utility, U-59, U-60, U-92	snapping to surfaces, U-156
setFormat keyword, U-181	snappyHexMesh utility, U-92, U-150
sets keyword, U-181	snappyHexMeshDict file, U-151
setSet utility, U-94	snGrad
setsToZones utility, U-94	fvc member function, P-35
Settings	snGradCorrection
menu entry, U-174	fvc member function, P-35
settlingFoam solver, U-89	snGradSchemes keyword, U-118
SFCD	Solid Color
keyword entry, U-121, U-124	menu entry, U-173
shallowWaterFoam solver, U-87	solidChemistryModel
shape, U-145	library, U-103
Show Color Legend	solidDisplacementFoam solver, U-91
menu entry, U-27	solidDisplacementFoam solver, U-51
SI units, U-112	solidEquilibriumDisplacementFoam solver, U-91
simpleReactingParcelFoam solver, U-90	solidMixtureProperties
simple	library, U-103
keyword entry, U-83, U-84	solidParticle
simpleFilter model, U-104	library, U-100
simpleFoam solver, P-53, U-87	solidProperties
simpleGrading keyword, U-145	library, U-103
simpleSpline	solidSpecie
keyword entry, U-145	library, U-103
simulationType keyword, U-41, U-61, U-192	solidThermo
singleCellMesh utility, U-94	library, U-103
singleStepReactingMixture model, U-102, U-188	solver
skew	DPMFoam, U-90
tensor member function, P-23	LTSInterFoam, U-88
skewLinear	LTSReactingFoam, U-89
keyword entry, U-121, U-124	LTSReactingParcelFoam, U-90
SLGThermo	MRFInterFoam, U-88
library, U-103	MRFMultiphaseInterFoam, U-88
slice class, P-29	PDRFoam, U-89
slip	SRFPimpleFoam, U-87
boundary condition, U-142	SRFSimpleFoam, U-87
Smagorinsky model, U-104, U-105	XiFoam, U-89
Smagorinsky2 model, U-104	adjointShapeOptimizationFoam, U-86
smapToFoam utility, U-95	blockMesh, P-45
smoothDelta model, U-104	boundaryFoam, U-86
smoother keyword, U-128	buoyantBoussinesqPimpleFoam, U-89
smoothSolver	buoyantBoussinesqSimpleFoam, U-89
keyword entry, U-126	buoyantPimpleFoam, U-89
snap keyword, U-151	buoyantSimpleFoam, U-89
snapControls keyword, U-151	cavitatingDyMFoam, U-87
snappyHexMesh utility	cavitatingFoam, U-87
background mesh, U-152	chemFoam, U-89
cell removal, U-154	chtMultiRegionFoam, U-89
cell splitting, U-153	chtMultiRegionSimpleFoam, U-89
mesh layers, U-156	coalChemistryFoam, U-90

coldEngineFoam, U-89	simpleReactingParcelFoam, U - 90
$compressible Inter DyMFoam,\ U\text{-}88$	simpleFoam, P-53, U-87
compressibleInterFoam, U-88	solidDisplacementFoam, $U-91$
compressibleMultiphaseInterFoam, U-88	solid Displacement Foam, $U-51$
dnsFoam, U-89	${\sf solidEquilibriumDisplacementFoam},\ U\text{-}91$
dsmcFoam, U-90	sonicDyMFoam, U-87
electrostaticFoam, U-90	sonicFoam, P-59, U-87
engineFoam, U-89	sonicLiquidFoam, P-63, U-87
financialFoam, U-91	sprayEngineFoam, U - 90
fireFoam, U-89	sprayFoam, U - 90
icoFoam, U-17, U-21, U-22, U-25, U-86	thermoFoam, U-89
icoUncoupled Kinematic Parcel DyMFoam,	twoLiquidMixingFoam, $U-89$
U-90	twoPhaseEulerFoam, $U-89$
icoUncoupledKinematicParcelFoam, U-90	uncoupled Kinematic Parcel Foam, $U-90$
interDyMFoam, U-88	solver keyword, U-53, U-126
interFoam, U-88	solver relative tolerance, U-126
interMixingFoam, U-88	solver tolerance, U-126
interPhaseChangeDyMFoam, U-88	solvers keyword, U-125
interPhaseChangeFoam, U-88	sonicDyMFoam solver, U-87
laplacianFoam, U-86	sonicFoam solver, P-59, U-87
magneticFoam, U-90	sonicLiquidFoam solver, P-63, U-87
mdEquilibrationFoam, U-90	source, P-35
mdFoam, U-90	SpalartAllmaras model, U-104, U-105
mhdFoam, P-69, U-91	SpalartAllmarasDDES model, U-105
multiphaseEulerFoam, U-88	SpalartAllmarasIDDES model, U-105
multiphaseInterFoam, U-88	specie
nonNewtonianIcoFoam, U-86	library, U-102
pimpleDyMFoam, U-86	specie keyword, U-189
pimpleFoam, U-86	specieThermo model, U-103, U-188
pisoFoam, U-17, U-86	spectEddyVisc model, U-105
porousInterFoam, U-88	spline keyword, U-144
porousSimpleFoam, $U-86$	splitCells utility, U-94
potentialFreeSurfaceFoam, U-88	splitMesh utility, U-94
potentialFoam, P-44, U-86	splitMeshRegions utility, U-94
reactingFoam, U-89	spray
reactingParcelFilmFoam, U-90	library, U-100
reactingParcelFoam, U-90	sprayEngineFoam solver, U-90
${\sf rhoCentralDyMFoam},\ U\text{-}87$	sprayFoam solver, U-90
rhoCentralFoam, U-87	sqr
rhoLTSPimpleFoam, U-87	tensor member function, P-23
rhoPimpleFoam, U-87	sqrGradGrad
rhoPimplecFoam, U-87	fvc member function, P-35
rhoReactingFoam, U-89	SRFPimpleFoam solver, U-87
rhoSimpleFoam, U-87	SRFSimpleFoam solver, U-87
rhoSimplecFoam, U-87	star3ToFoam utility, U-93
rhoPorousSimpleFoam, U-87	star4ToFoam utility, U-93
${\it rhoReactingBuoyantFoam},~U\text{-}89$	startFace keyword, U-134
${\sf scalarTransportFoam},\ U\text{-}86$	startFrom keyword, U-22, U-115
settlingFoam, $U-89$	starToFoam utility, U-159
shallowWaterFoam_U-87	startTime

P-94 Index

keyword entry, U-22, U-115	surfaceMeshTriangulate utility, $U-97$
startTime keyword, U-22, U-115	surfaceNormalFixedValue
steady flow	boundary condition, U-142
turbulent, P-50	surfaceOrient utility, U-97
steadyParticleTracks utility, U-96	surfacePointMerge utility, U-97
steadyState	surfaceRedistributePar utility, U-97
keyword entry, U-124	surfaceRefineRedGreen utility, U-97
Stereolithography (STL), U-150	surfaces keyword, U-181
stitchMesh utility, U-94	surfaceSplitByPatch utility, U-97
stl	surfaceSplitByTopology utility, $U-98$
keyword entry, U-181	surfaceSplitNonManifolds utility, U-98
stopAt keyword, U-115	surfaceSubset utility, U-98
strategy keyword, U-83, U-84	surfaceToPatch utility, U-98
streamFunction utility, U-95	surfaceTransformPoints utility, U-98
stress analysis of plate with hole, U-44	surfMesh
stressComponents utility, U-95	library, U-100
Style window panel, U-24, U-173	SuSp
Su	fvm member function, P-35
fvm member function, P-35	sutherlandTransport model, U-103, U-188
subsetMesh utility, U-94	symm
summation convention, P-15	tensor member function, P-23
SUPERBEE differencing, P-36	symmetryPlane
supersonic flow, P-58	boundary condition, P-63, U-140
supersonic flow over forward step, P-58	symmetryPlane
supersonicFreeStream	keyword entry, U-140
boundary condition, U-142	symmTensorField class, P-27
surfaceLambdaMuSmooth utility, U-97	symmTensorThirdField class, P-27
surface mesh, U-150	system directory, P-48, U-107
•	systemCall
surfaceAdd utility, U-96	library, U-100
surfaceAutoPatch utility, U-96	
surfaceBooleanFeatures utility, U-97	${f T}$
surfaceCheck utility, U-97	T()
surfaceClean utility, U-97	tensor member function, P-23
surfaceCoarsen utility, U-97	Tcommon keyword, U-190
surfaceConvert utility, U-97	template class
surfaceFeatureConvert utility, U-97	GeometricBoundaryField, $P-30$
surfaceFeatureExtract utility, U-97, U-154	fvMatrix, P-34
surfaceField <type> template class, P-31</type>	dimensioned <type>, P-24</type>
surfaceFilmModels	FieldField <type>, P-30</type>
library, U-105	Field <type>, P-27</type>
surfaceFind utility, U-97	geometricField $<$ Type $>, P-30$
surfaceFormat keyword, U-181	List <type>, P-27</type>
surfaceHookUp utility, U-97	pointField <type>, P-31</type>
surfaceInertia utility, U-97	surfaceField < Type >, P-31
surfaceMesh tools, U-99	volField $<$ Type $>,$ P- 31
surfaceMeshConvert utility, U-97	temporal discretisation, P-40
$surface Mesh Convert Testing \ utility, \ U\text{-}97$	Crank Nicolson, P-41
surfaceMeshExport utility, U-97	Euler implicit, P-40
surfaceMeshImport utility, U-97	explicit, P-40
surfaceMeshInfo utility, U-97	in OpenFOAM, P-41

temporalInterpolate utility, U-96	+, P-23
tensor, P-13	-, P-23
addition, P-16	/, P-23
algebraic operations, P-16	&, P-23
algebraic operations in OpenFOAM, P-22	&&, P-23
antisymmetric, see tensor, skew	^, P-23
calculus, P-25	cmptAv, P-23
classes in OpenFOAM, P-21	cofactors, P-23
cofactors, P-20	\det , P-23
component average, P-18	dev, P-23
component maximum, P-18	$\mathtt{diag}, P\text{-}23$
component minimum, P-18	I, P-23
determinant, P-20	inv, P-23
deviatoric, P-20	mag, P-23
diagonal, P-20	${\tt magSqr}, { extstyle{P-23}}$
dimension, P-14	max, P-23
double inner product, P-17	$\mathtt{min},\mathrm{P} ext{-}23$
geometric transformation, P-19	pow, P-23
Hodge dual, P-21	scale, P-23
hydrostatic, P-20	skew, $P-23$
identities, P-19	sqr, P-23
identity, P-19	symm, P-23
inner product, P-16	T(), P-23
inverse, P-21	tr, P-23
magnitude, P-18	transform, P-23
magnitude squared, P-18	tensorField class, P-27
mathematics, P-13	tensorThirdField class, P-27
notation, P-15	tetgenToFoam utility, U-93
nth power, P-18	text box
outer product, P-17	Opacity, U-173
rank, P-14	thermalProperties
rank 3, P-15	dictionary, U-51
scalar division, P-16	thermodynamics keyword, U-189
scalar multiplication, P-16	thermoFoam solver, U-89
scale function, P-18	thermophysical
second rank, P-14	library, U-187
skew, P-20	thermophysicalFunctions
square of, P-18	library, U-103
subtraction, P-16	thermophysicalProperties
symmetric, P-20	dictionary, U-187
symmetric rank 2, P-14	thermoType keyword, U-187
symmetric rank 3, P-15	Thigh keyword, U-190
trace, P-20	time
transformation, P-19	control, U-115
transpose, P-14, P-20	time derivative, P-35
triple inner product, P-17	first, P-37
vector cross product, P-18	second, P-35, P-37
tensor class, P-22	time step, U-22
tensor member function	timeFormat keyword, U-116
*, P-23	timePrecision keyword, U-117
,	10-5-10 ₁ 110 ₁ 110 ₁ 110 ₁

P-96 Index

timeScheme keyword, U-118	dictionary, U-21, U-38, U-42
timeStamp	transportProperties file, U-60
keyword entry, U-81	triple inner product, P-17
timeStampMaster	triSurface
keyword entry, U-81	library, U-100
timeStep	Ts keyword, U-190
keyword entry, U-22, U-32, U-116	turbulence
Tlow keyword, U-190	dissipation, U-40
tolerance	kinetic energy, U-40
solver, U-126	length scale, U-41
solver relative, U-126	turbulence
tolerance keyword, U-53, U-126, U-156	library, U-100
Toolbars	turbulence keyword, U-192
menu entry, U-173	turbulence model
tools	RAS, U-40
algorithms, U-99	turbulenceProperties
cfdTools, U-99	dictionary, U-41, U-61, U-192
containers, U-99	turbulent flow
db, U-99	steady, P-50
dimensionSet, U-99	turbulentInlet
dimensioned Types, U-99	boundary condition, U-142
fields, U-99	tutorials
finiteVolume, U-99	breaking of a dam, U-56
fvMatrices, U-99	lid-driven cavity flow, U-17
fvMesh, U-99	stress analysis of plate with hole, U-44
global, U-99	tutorials directory, P-43, U-17
graph, U-99	twoLiquidMixingFoam solver, U-89
. ,	twoPhaseEulerFoam solver, U-89
interpolations, U-99	twoPhaseProperties
interpolation, U-99	library, $\overset{\cdot}{\text{U}}$ -105
matrices, U-99	type keyword, U-135, U-138
memory, U-99	
meshes, U-99	\mathbf{U}
primitives, U-99	U field, U-23
surfaceMesh, U-99	Ucomponents utility, P-70
volMesh, U-99	UMIST
topoChangerFvMesh	keyword entry, U-120
library, U-100	uncompressed
topoSet utility, U-94	keyword entry, U-116
topoSetSource keyword, U-60	uncorrected
totalPressure	keyword entry, U-122, U-123
boundary condition, U-142	uncoupled Kinematic Parcel Foam $solver, U-90$
tr	uniform keyword, U-182
tensor member function, P-23	units
trace, see tensor, trace	base, U-112
traction keyword, U-51	of measurement, P-24, U-111
transform	S.I. base, P-24
tensor member function, P-23	SI, U-112
transformPoints utility, U-94	Système International, U-112
transport keyword, U-189	United States Customary System, U-112
transportProperties	USCS, U-112

Update GUI button, U-171	expandDictionary, U-98
uprime utility, U-95	extrude2DMesh, $U-92$
upwind	extrudeMesh, $U-92$
keyword entry, U-121, U-124	extrudeToRegionMesh, U -92
upwind differencing, P-36, U-62	faceAgglomerate, $U-91$
USCS units, U-112	flattenMesh, U - 93
Use Parallel Projection button, U-25	flowType, U-95
Use parallel projection button, U-173	fluent3DMeshToFoam, $U-92$
utility	fluentMeshToFoam, U-92, U-159
Co, U-95	foamCalc, U-33, U-96
Lambda2, $U-95$	foamDataToFluent, U-94, U-176
Mach, U -95	foamDebugSwitches, U -98
PDRMesh, $U-94$	foamFormatConvert, $U-98$
Pe, U-95	foamHelp, U - 98
Q, U-95	foamInfoExec, U-98
R, U-96	foamListTimes, U-96
Ucomponents, P-70	foamMeshToFluent, U-92, U-176
adiabaticFlameT, U-98	foamToEnsightParts, U-94
ansysToFoam, $U-92$	foamToEnsight, U-94
applyBoundaryLayer, U-91	foamToGMV, U-94
applyWallFunctionBoundaryConditions, U-91	foamToStarMesh, U-92
attachMesh, U-93	foamToSurface, U-92
autoPatch, U-93	foamToTecplot360, U-95
autoRefineMesh, U-94	foamToVTK, U-95
blockMesh, U-37, U-92, U-141	foamUpgradeCyclics, U-91
boxTurb, U-91	foamUpgradeFvSolution, U-91
ccm 26 ToFoam, $U-92$	foamyHexMesh, U-92
cfx4ToFoam, U- 92 , U- 159	foamyQuadMesh, $U-92$
changeDictionary, U-91	foamyHexMeshBackgroundMesh, $U-92$
checkMesh, U-93, U-161	foamyHexMeshSurfaceSimplify, $U-92$
chemkinToFoam, U-98	gambitToFoam, U-92, U-159
collapseEdges, U - 94	gmshToFoam, U - 92
combinePatchFaces, $U-94$	ideasToFoam, U-159
createBaffles, U -93	ideasUnvToFoam, U-92
createPatch, U-93	insideCells, U-93
createTurbulenceFields, U-96	kivaToFoam, U-93
createExternalCoupledPatchGeometry, $U-91$	mapFields, U-31, U-38, U-42, U-55, U-92,
datToFoam, U - 92	U-166
decomposePar, U-82, U-83, U-98	mdInitialise, $U-92$
deformedGeom, U -93	mergeMeshes, U - 93
dsmcFieldsCalc, U-96	mergeOrSplitBaffles, $U-93$
dsmcInitialise, U-91	mirrorMesh, U-93
engineCompRatio, U-96	mixtureAdiabaticFlameT, U-98
engineSwirl, U-91	modifyMesh, U -94
ensight74FoamExec, U-179	moveDynamicMesh, U-93
ensightFoamReader, U-94	moveEngineMesh, U-93
enstrophy, $U-95$	moveMesh, U-93
equilibriumCO, U-98	mshToFoam, U-93
equilibriumFlameT, U-98	netgenNeutralToFoam, $U-93$
execFlowFunctionObjects, U-96	objToVTK, U-93

P-98 Index

orientFaceZone, U-93	surfaceConvert, $U-97$
pPrime2, U-95	surfaceFeatureConvert, $U-97$
particleTracks, U-96	surfaceFeatureExtract, $U-97$, $U-154$
patchAverage, U-96	surfaceFind, U -97
patchIntegrate, U-96	surfaceHookUp, U - 97
patchSummary, U-98	surfaceInertia, U - 97
pdfPlot, U-96	surfaceMeshConvertTesting, $U-97$
plot3dToFoam, U-93	surfaceMeshConvert, $U-97$
polyDualMesh, U-93	surfaceMeshExport, $U-97$
postChannel, U-96	surfaceMeshImport, $U-97$
probeLocations, U-96	surfaceMeshInfo, $U-97$
ptot, U-96	surfaceMeshTriangulate, U - 97
reconstructParMesh, U-98	surfaceOrient, U -97
reconstructPar, U-85	surfacePointMerge, U-97
redistributePar, U-98	surfaceRedistributePar, $U-97$
refineHexMesh, U-94	surfaceRefineRedGreen, U -97
refineMesh, U-93	surfaceSplitByPatch, U -97
refineWallLayer, U-94	surfaceSplitByTopology, U -98
refinementLevel, U-94	surfaceSplitNonManifolds, U -98
removeFaces, U-94	surfaceSubset, U-98
renumberMesh, U-93	surface To Patch, U -98
rotateMesh, U-93	surfaceTransformPoints, U-98
sammToFoam, U-93	temporalInterpolate, U-96
sample, U-96, U-180	tetgenToFoam, U-93
scalePoints, U-163	topoSet, U-94
selectCells, U-94	transformPoints, U-94
setFields, U-59, U-60, U-92	uprime, U-95
setSet, U-94	viewFactorsGen, U-92
setsToZones, U-94	vorticity, U-95
singleCellMesh, U-94	vtkUnstructuredToFoam, U-93
smapToFoam, U-95	wallFunctionTable, U-92
snappyHexMesh, U-92, U-150	wallGradU, U-95
splitCells, U-94	wallHeatFlux, U-95
splitMeshRegions, U-94	wallShearStress, U-95
splitMesh, U-94	wdot, U-96
star3ToFoam, U-93	writeCellCentres, U-96
star4ToFoam, U-93	writeMeshObj, U-93
starToFoam, U-159	yPlusLES, U-95
steadyParticleTracks, U-96	yPlusRAS, U-95
stitchMesh, U-94	zipUpMesh, U-94
streamFunction, U-95	utilityFunctionObjects library, U-100
stressComponents, U-95	norary, 0-100
subsetMesh, U-94	\mathbf{V}
surfaceLambdaMuSmooth, U-97	v2f model, U-104
surfaceAdd, U-96	value keyword, U-21, U-141
surfaceAutoPatch, U-96	valueFraction keyword, U-141
surfaceBooleanFeatures, U-97	van Leer differencing, P-36
surfaceCheck, U-97	vanDriestDelta model, U-105
surfaceClean, U-97	vanLeer
surfaceCoarsen, U-97	keyword entry, U-121
,	J · · J ; · ·

VCR Controls menu, U-25, U-171	Color Legend, U-27
vector, P-14	Options, U-174
operator, P-25	Pipeline Browser, U-24, U-170
unit, P-18	Render View, U-174
vector class, P-22, U-111	Seed, U-175
vector product, see tensor, vector cross product	View Settings (Render View), U-173
vectorField class, P-27	window panel
version keyword, U-109	Animations, U-174
vertices keyword, U-20, U-144	Annotation, U-25, U-174
veryInhomogeneousMixture model, U-102, U-188	Charts, U-174
View menu, U-173	Color Legend, U-172
View Settings	Color Scale, U-172
menu entry, U-25, U-173	Colors, U-174
View Settings (Render View) window, U-173	Display, U-24, U-25, U-170, U-171
View Settings	General, U-173, U-174
menu entry, U-24	Information, U-170
viewFactor	Lights, U-174
library, U-102	Mesh Parts, U-24
viewFactorsGen utility, U-92	Properties, U-25, U-170, U-171
viscosity	Render View, U-174
kinematic, U-21, U-42	Style, U-24, U-173
volField <type> template class, P-31</type>	Wireframe
volMesh tools, U-99	menu entry, U-173
vorticity utility, U-95	WM_ARCH
vtk	environment variable, U-76
keyword entry, U-181	WM_ARCH_OPTION
vtkFoam	environment variable, U-76
library, U-169	WM_COMPILE_OPTION
vtkPV3Foam	environment variable, U-76
library, U-169	WM_COMPILER
vtkUnstructuredToFoam utility, U-93	environment variable, U-76
\mathbf{W}	WM_COMPILER_BIN
wall	environment variable, U-76
boundary condition, P-63, P-69, U-58,	WM_COMPILER_DIR
U-139, U-140	environment variable, U-76
wall	WM_COMPILER_LIB
keyword entry, U-140	environment variable, U-76
wallFunctionTable utility, U-92	WM_DIR
wallGradU utility, U-95	environment variable, U-76
wallHeatFlux utility, U-95	WM_MPLIB
Wallis	environment variable, U-76
library, U-102	WM_OPTIONS
wallShearStress utility, U-95	environment variable, U-76
wclean script/alias, U-76	WM_PRECISION_OPTION
wdot utility, U-96	environment variable, U-76
wedge	WM_PROJECT
boundary condition, U-135, U-140, U-149	environment variable, U-76
wedge	WM_PROJECT_DIR
keyword entry, U-140	environment variable, U-76
window	WM_PROJECT_INST_DIR

P-100 Index

environment variable, U-76	${f X}$
WM_PROJECT_USER_DIR	x
environment variable, U-76	keyword entry, U-182
WM_PROJECT_VERSION	XiFoam solver, U-89
environment variable, U-76	xmgr
wmake	keyword entry, U-117, U-181
platforms, U-73	xyz
wmake script/alias, U-71	keyword entry, U-182
word class, P-24, P-29	Y
writeCellCentres utility, U-96	-
writeCompression keyword, U-116	lrowwood ontry II 189
writeControl	keyword entry, U-182 yPlusLES utility, U-95
keyword entry, U-116	3
writeControl keyword, U-22, U-62, U-116	yPlusRAS utility, U-95
writeFormat keyword, U-55, U-116	${f Z}$
writeInterval keyword, U-22, U-32, U-116	z
writeMeshObj utility, U-93	keyword entry, U-182
writeNow	zeroGradient
keyword entry, U-115	boundary condition, U-141
writePrecision keyword, U-116	zipUpMesh utility, U-94